EFFICACY OF SHODHAN BASTI IN MANAGEMENT OF JANU SANDHIGAT VATA [KNEE JOINT OSTEOARTHRITIS] A PILOT STUDY



Section A-Research paper

EFFICACY OF SHODHAN BASTI IN MANAGEMENT OF JANU SANDHIGAT VATA

[KNEE JOINT OSTEOARTHRITIS] A PILOT STUDY

Dr Abhishek Shipte¹, Dr. Sanjay A. Dhurve², Dr. Gajanan Balkrishn Patil³

1.M.D. Panchakarma Ph.D (sch.), Assistant Professor, Department of Panchakarma, Bharati Vidyapeeth deemed to be University College of Ayurveda, Pune, Maharashtra, India, Email ID: abhishekshpt@gmail.com

2.M.D., Ph.D., Associate Professor, Department of Kayachikitsa, College of Ayurved Bharati Vidyapeeth (Deemed to Be) University, Pune, Maharashtra, India Mo. No. 9850044207 Email.ID - <u>dr.sanjaydhurve@gmail.com</u>

3.M.S. Ph.D. (ENT)(AYU), Associate Professor, Department of Shalakyatantra, Bharati Vidyapeeth deemed to be University College of Ayurveda, Pune, Maharashtra, India, Email ID: <u>drgajananpatil1984@gmail.com</u>

.....

ABSTRACT:- Osteoarthritis (OA) is a type of degenerative joint disease that results from breakdown of joint cartilage and underlying bone. Most common symptoms are pain and stiffness. Most of people suffer from knee osteoarthritis. Prevalence rate of Knee osteoarthritis in India is 28%. Most common symptoms of knee osteoarthritis are pain, swelling of knee, stiffness, limited range of motion of Knee Joint. Knee joint osteoarthritis gradually hampered movement of patient. After age of 50 most of people suffer from joint pain particularly knee joint pain i.e knee osteoarthritis. On basis of Ayurvedic fundamental it can correlate with Janu Sandhigat Vata.[Knee osteoarthritis] Morbid Vata is main entity in pathogenesis of Sandhigat vata.[osteoarthritis] Basti i.e Ayurvedic medicinal enema is main line of treatment for vata. In current study effect of Shodhan Basti [Ayurvedic eliminative Enema] in management of knee osteoarthritis was assessed. Material and method – In this study shodhan basti[Ayurvedic eliminative Enema] is administered in 5 patients. First 3 oil enema [Anuvasan Basti] were given. on 4th day Shodhan Basti [Ayurvedic medicinal eliminative enema]is administered in morning followed by administration of Anuvasan Basti [Oil Enema] in evening.

KEY WORDS: Osteoarthritis, Knee joint, Basti, Sandhigat Vata, Shodhan Basti

INTRODUCTION:- Osteoarthritis (OA) is a type of degenerative joint disease that results from breakdown of joint cartilage and underlying bone. Most common symptoms are pain and stiffness. Most of people suffer from knee osteoarthritis.

Prevalence rate of Knee osteoarthritis in India is 28%. Most common symptoms of knee osteoarthritis are pain, swelling of knee, stiffness, limited range of motion of Knee Joint. Knee joint osteoarthritis gradually hampered movement of patient. There is no specific treatment which cure disease

[KNEE JOINT OSTEOARTHRITIS] A PILOT STUDY

EB

Section A-Research paper

permanently. Only line of management is NSAID, Calcium Vitamin D3, physiotherapy. In this pilot study we have tried to find efficacy of Ayurvedic Basti [Medicated Enema]treatment in management of Osteoarthritis.

Relevance of the research project-Sandhigata Vata [osteoarthritis] is Vata Dominant Disease. Most Of Population above age group 40 suffer from Sandhigat vata. [osteoarthritis]

Acharya Sharangdhar and Acharya Sushruta Mentioned Shodhan Basti [Eliminative Enema] . As Vaman[Emesis] is indicated for Kapha, Virechan[Purgation] For Pitta. Similarly It is necessity to eliminate vitiated Vata. from body. For Elimination of Vata Shodhan Basti [Eliminative Enema] Was be useful. As Sun is situated long distance from earth but rays of sun absorb water from earth. Similarly Active ingredient of Shodhan basti [Eliminative Enema] was eliminate Vata Dosha from all over Body. It was help to reduce symptoms of Sandhigata Vata.[osteoarthritis]

AIM:- To evaluate the efficacy of Shodhan Basti[[Eliminative Enema] In Sandhigat Vata.[osteoarthritis]

OBJECTIVES:- 1) To evaluate the role of Shodhan Basti on Symptom of Sandhigat Vata Such as Shool [Pain], Shoth [swelling], Sparsh Asahatva [Tenderness], Sandhi Sputhan [crepitation of knee joint], Akunchan Prasarjanya Vedana[Restricted movement of knee joint]

HYPOTHESIS:-

Ho: There is no significant role of Shodhan Basti in reducing Symptom of Sandhgat Vata.

H1: There is significant difference of Shodhan Basti in reducing Symptom of Sandhigat Vata

MATERIAL AND METHOD:- 5 patients were randomly selected and allocated on the basis of clinical examination selected from OPD of Panchakarma Dept. BVMF Ayurveda Ho Mspital, Pune- 43.A Special case Performa containing details necessary for study were prepared. TilaTaila [Seasame oil], Nishottar Bharad,[operculina Turphetum Gomutra [Cow urine] Kanji [Ayurvedic fermented preparation] Madanphal[Randia Dumetorum] Madhu [Honey] Godugdha[cow milk] was purcwased from Pune market.

INCLUSION CRITERIA:-

- Patients having the signs and symptoms of SandhigataVāta as Shool[Pain] Shoth [swelling]Sparsh Asahatva [Tenderness]Sandhi Sputhan [crepitation of knee joint] Akunchan Prasarjanya Vedana [Restricted movement of knee joint].
- Patients between the age group of 30 -70 years.
- Patients of both the sex.
- Patient who were willing for the treatment.

[KNEE JOINT OSTEOARTHRITIS] A PILOT STUDY



Section A-Research paper

EXCLUSION CRITERIA:-

- Patient contraindicated for Basti
- Patient having cardiac disease
- Pregnant woman.
- Patient suffering from hemorrhoid.
- Patient suffering From Ashthma.

SUPPORTIVE LABORATORY INVESTIGATIONS: X ray knee joint anteroposterior and Lateral View.

Particular	Number of pt 5 patients	
Purvakarama	Sarvang Snehan and Swedan	
	Anuvasan Basti 120 ml- 3Days	
Route of administration	Anal route	
Time of administration	After breakfast for Anuvasan Basti	
	Shodhan Basti Schedule	
Purvakarama	Sarvang Snehan – Tila Tail, Sarvang Swedan Bashp Peti.	
Pradhan Karma	Niruha Basti	
Medicine	TilaTail, Nishottar Bharad, Kanji, madanphala Kalka	
	Gomutra Saindhava	
Dose	960ml	
Duration	1 Days	
Pashat Karma	Anuvasan Basti on evening at Day of Shodhan Basti	
Assessment day	A day before starting of treatment and 2 nd after completion of	
	Shodhan Basti on day 10^{th} , 3^{rd} Assessment After on 20^{th} day.	
Pathya-Apathya	Avoid Direct exposure to air and Sun	

DRUG ADMINSTRATION SCHEDULE:

STANDARD OPERATIVE PROCEDURE OF SHODHAN BASTI

- A special room free from atmospheric effects like direct blow of air, dust and lighted was selected.
- The following things kept in the room:

[KNEE JOINT OSTEOARTHRITIS] A PILOT STUDY



Section A-Research paper

- <u>Basti Asana</u> Left Lateral Position.
- <u>Basti Aushadhi</u>– Required- Tila Taila, Nishottar Bharad, Kanji, Gomutra etc. in sufficient quantity were collected.
- <u>Basti Yantra</u>– Simple rubber Catheter and Glycerine syringe for Anuvasan Basti and Shodhan Basti ..

Sop of Shodhan Basti Nirman- Quantity Of Basti Dravaya

• 1.Nishottar Kwath [Operculina turpetnthum Decoction] -----10 Pala

•	2.Tila Tail [Seasame oil]	6 Pala
•	3.Madhu[Honey]	4 Pala
•	4.Madanphala Kalka [Randia Dumetorum	2 Pala
•	5. Godugdha[cow milk]	1pala
•	6.Gomutra.[cow Urine]	½ Pala
•	7.Kanji [ayurvedic fermented product}	½ Pala

PREPARATION OF MEDICINE

• The ingredients were mixed by trituration in the order of Madhu, Saindhava, Sneha, Kalka, Kwatha and then Avapa Dravya one by one gradually till it becomes a homogeneous mixture.

POORVA KARMA- PRIOR 3 DAYS OF SHODHAN BASTI:

- Sarvang Snehan Tila Taila
- Sarvang Swedan- Bashp Peti Sweda
- Anuvasan Basti -120 ml for 3days after Laghu Ahar
- Poorva Karma Of Shodhan Basti
- Sarvang Snehan Tila Taila
- Sarvang Swedan- Bashp Peti Sweda

PRADHANA KARMA:

- Preparation of patient:
- Patient indicated for Basti was to be selected.
- Patient Was be in Empty Stomach.

EFFICACY OF SHODHAN BASTI IN MANAGEMENT OF JANU SANDHIGAT VATA [KNEE JOINT OSTEOARTHRITIS] A PILOT STUDY



Section A-Research paper

- Patient had passed his natural urges like urine and stool and bath..
- Stanika Snehan and Swedan was done on Udar and Kati.
- Patients posture: left lateral position with lower extremity flexed on knee and hip joint.
- Oleation of anus: Taila applied in gudamarga and in BastiNetra also.
- The patient was asked to take deep breath while the Basti Netra and Basti Aushaadhi is given.
- Basti Netra was be immediately pulled out after Basti
- Patient was remain lying in the same(left lateral) position for1 minute after of Basti and Nitamba Tadan was given.

PACHATAKARMA:

- Basti pratyagaman.
- After Basti Pratyagaman in evening after Mudga Yush Anuvasan was given.
- Cold water was not be used for drinking or bathing, only warm water is to be used. The symptoms related to Samyak yoga, Ayoga and Atiyoga was seen in the patient.

CRITERIA FOR ASSESSMENT:

- Assessment was done on 1st day, 2nd assessment on 5th of Basti.
- Third Assessment was done after 1month.
- The improvement in the patient was assessing mainly on the basis of relief in the sign and symptoms of the Sandhigat Vata. To assess the effect of therapy objectively, all the sign and symptoms was give scoring depending upon their severity.

ASSESSMENT (CRITERIA
--------------	----------

Vedana(Pain)	Score
No Pain	0
Mild Pain	1
Moderate pain but no difficulty in walking	2
Severe difficulty in walking	3

[KNEE JOINT OSTEOARTHRITIS] A PILOT STUDY



Section A-Research paper

Shotha (swelling) in joint	Score
No Swelling	0
Slight Swelling	1
Moderate Swelling	2
Severe Swelling	3
AkunchanPrasaranajnyaVedana	Score
No pain	0
Pain without winching of face	1
Pain with winching of face	2
Does not allow passive movement	3
Sparsha Asahatva (Tenderness)	Score
No Tenderness	0
Patients says Tenderness	1
Winching of face on touch	2
Dose not allow to touch the joint	3
Sandhi Sphutan (crepitus)	Score
No crepitus	0
Palpable crepitus	1
Audible crepitus	2
Palpable and Audible crepitus	3

OBSERVATIONS.

Pt 1.	45 yrs /M
Symptoms	Grade
Vedana(Pain)	3
Shotha[Swelling]	3
Sparsha Asahatva [Tenderness]	3
Akunchan Prasarjanya Vedana [Restricted Movent of knee Joint]	3

[KNEE JOINT OSTEOARTHRITIS] A PILOT STUDY



Section A-Research paper

Sandhi Sputhan [Cepitation in Knee]	3
-------------------------------------	---

Pt2.	55 yrs /M
Symptoms	Grade
Vedana(Pain)	3
Shotha[Swelling]	2
Sparsha Asahatva[Tenderness]	2
Akunchan Prasarjanya Vedana[Restricted Movent of knee Joint]	3
Sandhi Sputhan [Cepitation in Knee]	3

Pt 3.	60yrs /F
Symptoms	Grade
Vedana(Pain)	3
Shotha[Swelling]	3
Sparsha Asahatva[Tenderness]	3
Akunchan Prasarjanya Vedana [Restricted Movent of knee Joint]	3
Sandhi Sputhan [Cepitation in Knee]	3

Pt 4.	57yrs /M
Symptoms	Grade
Vedana(Pain)	3
Shotha[Swelling]	2
Sparsha Asahatva[Tenderness]	1
Akunchan Prasarjanya Vedana [Restricted Movent of knee Joint]	2
Sandhi Sputhan [Cepitation in Knee]	1

Pt 5	53yrs /F
Symptoms	Grade
Vedana(Pain)	2
Shotha[Swelling]	2
Sparsha Asahatva[Tenderness]	1
Akunchan Prasarjanya Vedana [Restricted Movent of knee Joint]	1
Sandhi Sputhan [Cepitation in Knee]	1

Case No 1- Pt 1. 45 yrs /F

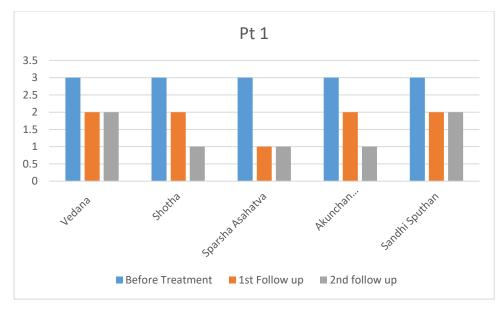
Symptoms	Before Treatment	1 st Follow up	2 nd follow up
Vedana(Pain)	3	2	2

[KNEE JOINT OSTEOARTHRITIS] A PILOT STUDY



Section A-Research paper

Shotha[Swelling]	3	2	1
Sparsha Asahatva[Tenderness]	3	1	1
Akunchan Prasarjanya Vedana	3	2	1
[Restricted Movement]			
Sandhi Sputhan [Crepitation in Knee]	3	2	2



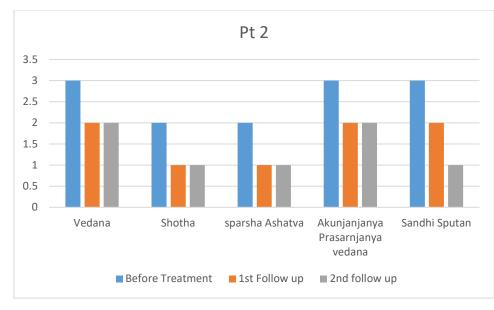
Case 2-Pt 2	55yrs/M
-------------	---------

Pt 2	55yrs /M
Symptoms	Grade
Vedana(Pain)	3
Shotha[Swelling]	2
Sparsha Asahatva[Tenderness]	2
Akunchan Prasarjanya Vedana [Restricted Movent of knee Joint]	3
Sandhi Sputhan [Cepitation in Knee]	3

[KNEE JOINT OSTEOARTHRITIS] A PILOT STUDY



Section A-Research paper



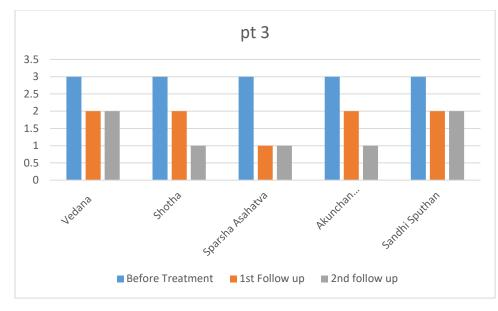
Case 3-Pt 3. 60yrs /F

Symptoms	Before Treatment	1 st Follow up	2 nd follow up
Vedana(Pain)	3	3	2
Shotha[Swelling]	3	2	2
Sparsha Asahatva[Tenderness]	3	3	2
Akunchan Prasarjanya Vedana	3	3	2
[Restricted Movement]			
Sandhi Sputhan [Crepitation in Knee]	3	3	2

[KNEE JOINT OSTEOARTHRITIS] A PILOT STUDY



Section A-Research paper



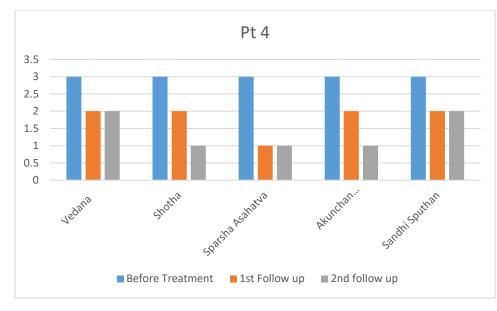
Case 4-Pt 4. 57yrs /M

Symptoms	Before Treatment	1 st Follow up	2 nd follow up
Vedana(Pain)	3	2	1
Shotha[Swelling]	1	1	0
Sparsha Asahatva[Tenderness]	1	1	0
Akunchan Prasarjanya Vedana	2	2	1
[Restricted Movement]			
Sandhi Sputhan [Crepitation in Knee]	1	1	1

[KNEE JOINT OSTEOARTHRITIS] A PILOT STUDY



Section A-Research paper



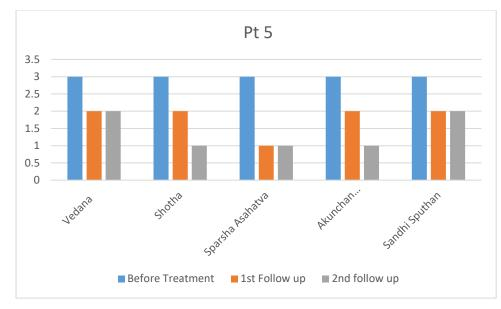
Case 5-Pt 5 53 yrs /F

Symptoms	Before Treatment	1 st Follow up	2 nd follow up
Vedana(Pain)	2	1	1
Shotha[Swelling]	1	1	0
Sparsha Asahatva[Tenderness]	1	1	0
Akunchan Prasarjanya Vedana	1	1	0
[Restricted Movement]			
Sandhi Sputhan [Crepitation in	1	1	1
Knee]			

[KNEE JOINT OSTEOARTHRITIS] A PILOT STUDY



Section A-Research paper



DISCUSSION:- Total 5 patients having sign and symptoms of janu sandhigat vata i.e osteoarthritis were selected for study. Total 5 Basti were administered. First 3 were Anuvasan [oil Enema] on 4th day Shodhan basti was agiven in early morning while 5th anuvasna was given in evening on 4th day. As Basti was Dwiparihar kala first follow up taken on day 10 and second follow up was taken on day 20. Out of 5 patient 3 were female while 2 were male. Out Of 5 patient 3 patient had significant reduction in pain one was moderate improvement one patient had mild reduction in Pain. Out of 5 patients 2 had total reduction in swelling while 2 had significant reduction. One patient was not to much improvement. 2 paients was 5-6 Bout while 3 patient was 2-3 bouts. Tenderness was significantly reduce in 4 patients. Restricted movements were significantly reduce in 3 patients. There is no significant reduction in symptom crepitation.

CONCLUSION: - Shodhan Basti in treatment of Janu Sandhigat Vata [knee osteoarthritis is effective. Shodhan basti was effective on symptoms such as pain, swelling. Shodhan Basti was less effective on symptom crepitation of knee joint. This is pilot study, there is scope for major research study with large number of sample.

REFERENCES:

1. The Ayurvedic Formulary of India Part I second revised English edition, Government of India, Ministry of

Health and Family Welfare, Department of Indian System of Medicine and Homoeopathy- 2008, Page No.91

2. Maharsi Susruta, Susruta Samhita, Chikitsasthana chapter 38, Niruhkrama chikitsa shloka no.44 Edited with Ayurveda-Tattva-Sandipika, Hindi commentary Ambikadatta Swastri

[KNEE JOINT OSTEOARTHRITIS] A PILOT STUDY



Section A-Research paper

3. Maharsi Susruta, Susruta Samhita, Chikitsasthana chapter 38, Niruhkrama chikitsa shloka no.81 Edited with Ayurveda-Tattva-Sandipika, Hindi commentary Ambikadatta Swastri

3. Acharya Charaka, Charakasamhita, kalpasthan chapter 10 Basti siddhi Adhyay shlok11 edited with Charaka Chandrika Hindi commentary by Dr. Brahmanand Tripathi,

4. Acharya Charaka, Charakasamhita, chikitsa sthan, chapter 28, Vata vyadhi adhya. shloka no 37 edited with Charaka Chandrika Hindi commentary by Dr.Brahmanand Tripathi,

6. Acharya Charaka, Charakasamhita, Sutrasthana, chapter 28 Vividhaasitapitiyaadhyaya., shloka no.25-29.

edited with Charaka Chandrika Hindi commentary by Dr. Brahmanand Tripathi, Chaukhambha SurabharatiPrakashana, Varanasi, 2015, page no.550.

7. Acharya Charaka, Charakasamhita, Vimanasthana Chapter 5, Srotovimanadhyaya, shloka no.26, edited

with Charaka Chandrika Hindi commentary by Dr. Brahmanand Tripathi, chaukhambha Surabharati Prakashana, Varanasi, 2015, page no.700

8. Acharya Charaka, Charakasamhita, Chikitsasthana, chapter 28 Vata vyadhi Chikitsa, shloka no.93, edited

with Charaka Chandrika Hindi commentary by Dr.Brahmanand Tripathi, Chaukhambha Surabharati Prakashana, Varanasi, 2014, page no.592

9. Acharya Charaka, Charakasamhita, siddhi sthan chapter 3 Bastisutriya Adhyay edited with Charaka Chandrika Hindi commentary by Dr. Brahmanand Tripathi, Chaukhambha Surabharati 10.Acharya Sharangdhar, sharangdhar samhita, tritiya Khanda ,chapter 6 Marathi commentary by Vasudevswastri Sathe 11.Ayurvediya panchakarma Chikitsa Acharya Mukundlal Dwiwedi page 564.

12. Essential orthopaedics Maheshwari and Mwaskar Jaypee Brothers medical publisher fourth Edition.

13. (shipte & Patil, 2022) clinical evaluation of effect of Mahamash Tail basti in obesity. Annals of forest research.