

# **Advances in Polymeric Drug Delivery System**

Vikrant Nikam\*<sup>1</sup>, Vaishali Patil<sup>1</sup>, Shubham Naikwadi<sup>1</sup>, Jyoti Khapare<sup>2</sup>

<sup>1</sup>Department of Pharmaceutics, Amrutvahini College of Pharmacy, Sangamner 422 608, (MS) <sup>2</sup>Department of Pharmaceutics, Matoshri College of Pharmacy, Eklahare, Nashik 422 105, (MS)

# **Corresponding author\*:**

#### Vikrant Nikam

Associate Professor,
Department of Pharmaceutics,
Amrutvahini College of Pharmacy,
Sangamner (M.S.) India 422608.
E mail: vikrantnikam@gmail.com

Abstract: Polymers are extensively used in the transport of drugs due to their advanced residences and mass. They are used in the manufacture of medication and in drug delivery devices. These drug shipping gadgets can be within the form of controlled drug shipping plant life. The polymers used in colloidal drug delivery structures, which include small debris, display good sized advantages in drug transport systems because of stepped forward drug loading and release homes. Polymeric nano particulate structures are to be had in many types and form chemical substances. Non-poisonous, decaying and biocompatible polymers are to be had. Some nano particulate polymeric structures have the ability to cross the bloodbrain barrier. They provide protection from chemical damage. Clever polymers react to stimulus in the environment as temperature adjustments; strain, pH and many others. Consequently they are very useful in targeted drug transport. Some polymeric systems combined with sure antibodies / biomarkers help within the targeting of unique molecules especially in cancer. More lined with thiolate PEG, Silica-PEG improves water solubility and picture stability. Rehabilitation of drug vendors e.g. PEG or dextran attachments to the lipid bilayer increase their blood flow time. Polymer compounds which includes Zoladex, Lupron Depot, On Caspar PEG intron are used to deal with prostate most cancers and lymphoblastic leukemia. Polymeric drug shipping structures are used for managed drug shipping that ensures affected person compliance.

**Keywords:** Polymeric Drug Delivery, Biocompatible Polymers, Smart Polymers, Polymeric Implants, Polymeric Drug Formulations

#### 1. Introduction

Polymers have become an essential a part of drug shipping systems due to their progressed pharmacokinetic residences, they have got a higher circulating time than the smaller molecules of the drug and consequently target tissue in particular the extremely good use of polymers has been proven within the location of polymer therapeutics and Nano pills(Schmaljohann, 2006). Polymers in lake-primarily based drug transport structures have proven huge development within the form of hydrogels and liposomes. Drug transport systems are based on separation (as shown in discern 1) and dissolved drug transport structures are further tested for using polymers (Schmaljohann, 2006). In drug delivery systems based at the distribution the drug dissolves in a non-inflammatory system or a completely swollen matrix that doesn't decompose for the duration of its route of movement. Activated soluble structures which include hydrogels swell and release the drug while uncovered to water; these machines are shown in parent 2. they are clearly hydrophilic (Liechty et al., 2010). Biocompatible compliant polymers provide a safe environment for drug shipping due to their nicely-designed molecular structure consistent with the evolution of simple organic processes. Decaying polymers break down due to the rupture of solid bonds between them and the eroding polymers purpose erosion of the polymer due to disintegration of the connecting chains without bringing approximately any trade within the chemical structure of the molecule (Liechty et al., 2010). Unique techniques of drug release may be explored relatively in determine 3. Polymers acting as a drug provider must be soluble in water, secure and free of antibodies. They work tough to lessen drug overdose and to enhance movement time. Any other crucial trouble is the secure release of the drug (Schmaljohann, 2006). If the polymer is not broken it should be ensured that it does now not accumulate in the frame and if broken the damaged elements have to be below the kidneys, non-toxic and now not produce any immune reaction (Schmaljohann, 2006). Polymers mimic biological structures that reply to external stimuli such as changes in pH or temperature and as an end result their residences consisting of melting, hydrophobic/hydrophilic stability, release of bio-molecule (drug molecule) and conformation are altered (Schmaljohann, 2006).

# Various Polymers Used in Drug Delivery

**PLGA:** For the beyond two decades poly lactic-co-glycolic acid (PLGA) has been one of the most well-known polymeric drugs within the discipline of drug shipping and tissue engineering. PLGA is biocompatible as nicely biodegradable, famous a huge variety of

erosion instances, and has tunable mechanical residences.

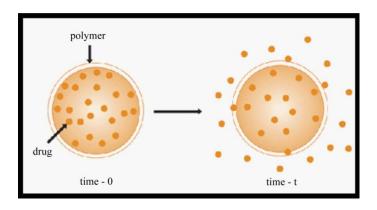


Figure 1.Diffusion based drug delivery system.

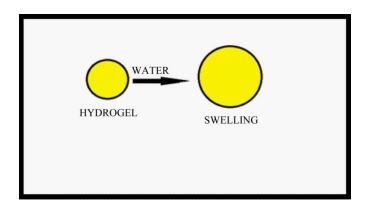


FIGURE 2. HYDROGEL BASED DRUG DELIVERY SYSTEM.

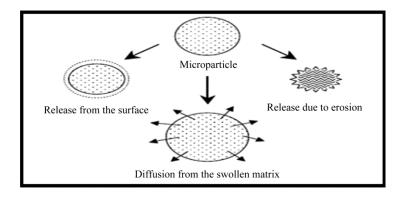


FIGURE 3. VARIOUS DRUG RELEASE MECHANISM.

# **Polylacticacid**

It's far a biodegradable thermoplastic aliphatic polyester derived from renewable resources, such as corn starch (in the America and Canada), tapioca roots, chips or starch.

# Poly (N-isopropyl acrylamide

It's far a temperature responsive polymer that became first synthesized within the Fifties.it can be synthesized from N-isopropylacrylamide that is commercially available. It's miles synthesized thru free radical polymerization and is effectively functionalized making it beneficial in a spread of packages.

# pHEMA[Poly 2-hydroxyethyl methacrylate]

It is a polymer that forms a hydrogel in water. Poly (hydroxyethyl methacrylate). It became invented by using Draho- slav Lim and Otto Wichterle for biological use. Together they succeeded in making ready a go-linking gel which absorbed up to 40% of water, exhibited suitable mechanical residences and was transparent.

# PPy [Polypyrrole]

Its miles a kind of natural polymer shaped with the aid of way of polymerization of pyrrole. Polypyrroles are conductin polymers, re- lated members being polythiophene, polyaniline, and polyacetylene. The Nobel Prize in Chemistry was offered in 2000 for paintings on conductive polymers which incorporates polypyrrole. The first examples of polypyrroles have been reported in 1963 via Weiss and coworkers.

# PAMAM [Poly (amidoamine)]

It is a class of dendrimer this is crafted from repetitively branched subunits of amide and amine functionality. PAMAM dendrimers, once in a while noted by the alternate call Starburst, had been drastically studied for the reason that their synthesis in 1985, and constitute the most properly-characterised dendrimer circle of relatives in addition to the primary to be commercialized. Like different dendrimers, PAMAMs have a sphere-like form basic, and are typified via an in- ternal molecular shape together with tree-like branching, with each outward "layer", or era, con- taining exponentially extra branching factors.

# **DEXTRAN**

**Shape:** Dextran is can be defined by the usage of Leuconostoc mesenteroides (lactic-acid bacteria with the assist of which dextran is synthesized the usage of sucrose) which includes a glucan that is (16)-related and has aspect chains which might be connected to the spine of 3-positions of glucose gadgets. The right now chain consists of  $\alpha$ -1, 6 glycosidi- clinkages some of the molecules of glucose. The branching begins off evolved from  $\alpha$ -1, 3 linkages (Schmaljohann, 2006)

#### **2.DISCOVERY**:

Allene Jeanes become a scientist at the use's Northern nearby studies Lab in 1940. Within the future an agency of gentle liquids sent them one sample in their product which have become thick and sticky. It have become decided out that this stickiness changed into due to the presence of a bacterium that transformed the sugar present inside the soda to dextran. This micro-organism end up assumed to have come from the dental plaque of one of the humans at the producing unit. The scientist then positioned that bacterium may be grown inside the lab in a sugar solution so one can make lots of dextran. This changed into then purified, dried and despatched to korea which helped the squaddies to live on and helped them to heal.

# **3.**Traditional Use of Polymers in Drug Delivery

Traditional drug transport systems use doses of medicine in shape of tablets, pills that are original through compression, coating and encapsulation of bioactive drug molecules (Liechty et al., 2010). Polymers play a bendy characteristic in such conventional formulations; they function binding retailers in tablets, film coating dealers in drugs and viscosity enhancers in emulsions and suspensions. Some of the polymers given together with bioactive drug molecules encompass cellulose derivatives, poly (N-vinyl pyrrolidone) and poly (ethylene glycol) PEG.

# **Clever Polymers**

Smart polymers are those which showcase alternate depending upon the trade in environmental situations. In medicinal drug stimuli responsive polymers display the alternate of their houses in response to the trade in organic situations (Yang & Pierstorff, 2012). The numerous stimuli can be temperature, pressure, pH, electric powered powered subject, magnetic area, mild, exchange in interest, ionic power, redox capacity and so on. (Schmaljohann, 2006). Responses to such stimuli consist of dissolution, precipitation, swelling, change in conformation, and trade in hydrophobic and hydrophilic homes. There's trade in pH along the GI tract that's considered at some point of format of oral drug delivery structures (Srikanth,P.,RajuN., 2013). The cancerous tis- sue and swelled tissue display a drastic variant in pH. Polymer sure tablets are launched in such tissues because of deprotonation/protonation of complex polymer form below the situations of altered pH. Poly (methacrylic acid) jointure with PEG, known as P (MAA-g-EG) has been used for oral protein delivery (Srivastava et al., 2016). Further temperature responsive polymers result in alternate in hydrophilicity/hydrophobicity of polymers enhancing their membrane permeation. PNIPAAm, is a thermoresponsive polymer and it's far being thoroughly studied for its ability to go through a horrific

temperature-installed segment transition. Below its decrease important solution temperature, PNIPAAm exists as a hydrophilic coil, whilst above the LCST, PNIPAAm chains convert sharply right into a hydrophobic globule (Srivastava et al., 2016). This extent phase transition arises from the hydrophilic/hydrophobic balance of polymer chains, that's modulated by using the usage of formation and disruption of electrostatic and hydrophobic interactions every within and a number of the molecules. Alteration in polymer houses can be used to:

- Adhere to the cellular floor
- · break down cellular membrane and
- release biologically energetic compound.

Stimuli responsive polymers may be broadly labeled into micelles, polyp lexes and polymer drug conjugates.

# **Polymers in Novel Drug delivery systems**

Chemical engineers, pharmacologists and scientists are using polymers for growing controlled drug release structures and sustained launch formulations (Srivastava et al., 2016). Novel drug transport structures encompass micelles, dendrimers, liposomes, polymeric nanoparticles, cellular ghosts, microcapsules and lipoproteins. Cutting-edge improvements in polymer based totally encapsulations and managed drug release structures assist in regulating drug management thru preventing beneath or overdosing (Liechty et al., 2010). The ones superior systems play a promising role in improving bioavailability, minimizing facet results and different sorts of inconveniences precipitated to the patients. Research want to be performed inside the areas of floor and bulk homes of polymers as the ones homes govern their usage various applications. Function of polymers in drug transport will increase steeply in destiny to cope with severa unsolved problems. These problems can also moreover include internet site online unique drug delivery in subcellular organelles, harnessing chemical, physical and natural properties successfully to optimize drug administrations. Nano composites have tested to penettremendous deep blood mind obstacles (Liechty et al., 2010).

Thru this paper we emphasize at the function of polymers in present day and novel drug delivery structures both as formulations and in gadgets, their blessings and limitations.

# **Advantages:**

- 1. Polymers used in colloidal drug service structures, inclusive of small particles, show gain in drug delivery structures because of optimized drug loading and releasing property(Schmaljohann, 2006).
- 2. A polymer (herbal or synthetic) is aggregated with a drug in controlled drug transport and

sooner or later it offers a powerful and managed dose of dug averting overdose (Schmaljohann, 2006)

- 3. The degradable polymers are ruptured into biologically suitable molecules that are assimilated and dis- carded from the body thru normal course.
- 4. Reservoir based totally definitely polymers is extremely good in various methods adore it boom the solubility of incompetently soluble capsules and it lowers the antagonistic element effects of drugs (Liechty et al., 2010).
- 5. Magneto-optical polymer lined and focused nanoparticles are multimodal (optical and MRI detection) at the same time as Quantum Dots are most effective optically detectable.
- 6. In controlled release, a number of the polymers like polyurethanes for elasticity, polysiloxanes for insulating capability are used for their meant non-organic physical homes.
  - 7. Modern polymers like Poly 2-hydroxy ethyl methacrylate, polyvinyl alcohol, Polyethylene glycol are used because of their inert traits and additionally they will be freed from leachable impurities (Srivastava et al., 2016).
  - 8. In Biodegradable polymers, the gadget is biocompatible and it will now not display dose leaving at the back of at any time and the polymer will preserve its houses until after exhaustion of the drug.
  - 9. In hydrogels like drug shipping structures, the homes of polymer materials like PEG,(the clean polymer used to layout hydrogels), can be managed to decorate features like length of the pore, it truly is used to manipulate rate of diffusion of the conveyer capsules. PEGylating turned into taken into consideration to minister many illnesses like hepatitis B and C, neutropenia related with most cancers chemotherapy (PEG-GCSF) 28 and numerous varieties of cancers [PEG] glutamines merged with a glutamine anti-metabolite 6-diazo-5-oxo-norleucine (DON].
  - 10. Polymers span from their use as films or binders shielding dealers in tablets to go with the flow coping with agent in liquids or emulsions for boosting drug protection and to adjust the handing over traits. Micelles because of its smaller length have a small circulate time inside the frame. For that reason, it results in a bonus of coming into within the tumor cells without difficulty, due to the EPR effect.

# 4. Problems and challenges

- 1. Tough to scale the method up and production in immoderate quantities is as microspheres are batch operations inherently (Kim,K.K.andPack,D.W., 2006)
- 2. It's far possible to breed the distribution of length of the microsphere debris but the end result is not uniform typically and the same old deviation that we get is identical to half of the average

length. That is pretty commonplace. The distribution of the scale must be as narrow as viable for the reason that price at which the drug will be released similarly to syringability depends on the scale of the sector right away.

- 3. With the presence of organic solvents and aqueous-organic interfaces on drugs which might be encapsulated results in terrible consequences like disposing of the bioactivity of microspheres.
- 4. It isn't always an easy undertaking to do away with the organic solvents completely as commonly they are toxic and there should be a regulation at the attention of residual solvents within the microsphere.
- 5. A essential difficulty in the improvement of biodegradable polymer microspheres for controlled-release drug delivery packages is the difficulty of particularly designing systems that exhibit precisely managed launch expenses.
- 6. Center-shell micro debris are notably harder to manufacture than robust microspheres.
- 7. Handling and fabricating the microsphere's structure isn't smooth as its shell and middle ought to be immiscible.
- 8. Hydrogels have a potential to rapidly swell with water which may also additionally because quicker release of the loaded drug than desired located thru the degradation of the polymer (Hoare & Kohane, 2008). there can be a length of launch of hours to days for hydrophilic pills which are delivered using hydrogel systems and it's far considered to be an awful lot lesser than hydro-phobic polymers primarily based shipping systems like microspheres or Nano spheres.
- 9. There's a hazard of controllable drug management through the electrical stimulation of undertaking polymers. One of the examples of this form of polymer is polyp role(George et al., 2006). But they may be not used commonly as they've obstacles associated with the selection of dopant and molecular weight of the added drug.
- 10. A problem to oral management of some training of medication, specially peptides and proteins is precipitated because of hepatic first-bypass metabolism (Patel et al., 2011)and degradation with the resource of enzymes within the gastrointestinal tract.
- 11. There are barriers of the mucosal floor for drug delivery as properly. The primary difficulty being the low flux associated with mucosal shipping and the second in addition to a number one catch 22 situation of the Trans mucosal course of control is at the site of absorption because of lack of dosage form retention.
- 12. The traditional chemotherapeutic sellers (the use of Nano scale polymers as providers) that we are aware of art work through destroying the cells that unexpectedly divide. This effects inside the harm of normal wholesome cells that divide hastily which encompass cells in the

macrophages, bone marrow, digestive tract, and hair follicles because of chemotherapy.

13. There are a few aspect effects in lots of chemotherapeutic retailers that consists of mucositis (lining of the digestive tract affected by infection), lack of hair (alopecia), myelosuppression (white blood cells production is decreased foremost to immunosuppression), dysfunction of the organ, and even anemia or thrombocytopenia (Sutradhar & Amin, 2014). These facet results result in some problems like they impose dose discount, remedy put off, or the given therapy isn't always non-stop.

# 5. DrugDeliveryDevices-RequirementsofPolymersinDrugDeliverySystem

# **Dendrimers:**

Dendrimers are hyperbranched, monodisperse (uniform length debris in a dispersed phase), 3-D molecules of period 1 - 100 nm macromolecules. They solubilize via accommodating each hydrophobic and hydrophilic tablets. They consist of three structural additives,

- 1. Valuable center (multifunctional)
- 2.Branched gadgets
- 3. Ground organizations

They're getting used within the transport of medicine and in extraordinary healing sellers at the precise web sites. Drug may be encapsulated within the indoors of the dendrimers (determine 4) or may be adsorbed on and conjugated to the ground agencies (Liechty et al., 2010). Salivated dendrimers are inhibitors of the hemagglutinin of human erythrocytes by influenza vi- ruses (Liechty et al., 2010).

The dendrimers are water soluble and on hydrolysis releases unfastened 5FU. Such dendrimers are very useful vendors for antitumor pills (Liechty et al., 2010). Dendrimers additionally act as companies (vectors), in gene remedy (Xu et al., 2013). PANAM (polyamid amine) dendrimers are also being used as provider of genetic material. The amino companies on the dendrimer give up react with phosphate businesses of nucleic acids and form transfection complexes. For preserving the hobby of DNA at some point of dehydration, the transfection complexes are encapsulated in hydrophilic polymer, after which they are deposited on or sandwiched between rapid degradation charge practical polymer films to mediate gene transfection (Liechty et al., 2010).

# **Polymeric-Nano Particulate systems**

On the premise of technique of guidance these may be Nano capsules or Nano spheres.

# Microspheres and microcapsules

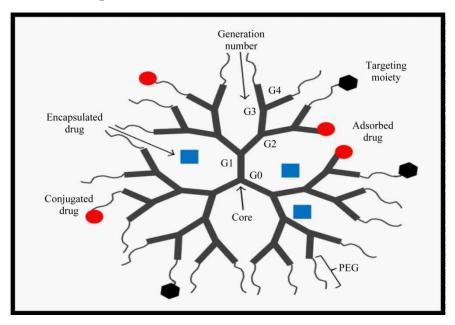


Fig 4: Simultaneous delivery of hydrophilic and hydrophobic drug encapsulation.

Micro/Nano spheres are matrix tool wherein the drug is dispersed in the polymer inside the path of the frame of particle. Micro/Nano tablets are vesicular systems in which hole area incorporates drug (oily/aqueous center) and is surrounded with the useful resource of a unmarried ultrathin membrane of polymer (reservoir structures for controlled release of drug) as de-pitted in decide 5.

Drugs are launched from the micro/Nano sphere and micro/Nano capsule by way of diffusion thru the polymer or through degradation of the polymer. Micro/Nano spheres and micro/Nano capsules may be injected or taken orally. Lupron Depot is an injectable microsphere that is product of lactic acid-glycolic acid copolymer and leuprolide acetate and entraps LHRH a good way to address prostate cancer (Liechty et al., 2010).

#### Hydrogel gadget

Hydrogels are bypass-linked networks of water-soluble polymers and are three dimensional. Hydrogels can be made each from herbal and artificial polymers. They're surprisingly absorbent. Biodegradable hydrogels are becoming used as companies for controlled drug transport because of their inertness for masses tablets and their biocompatibility. Hydrogels have very immoderate porosity because of which the release rate of drug crucially is predicated upon the diffusion coefficient of the drug molecules. The tailoring of porosity of hydrogel may be done through controlling the extent of skip-linking, which in flip have an impact at the charge of delivery of the entrapped drug particles. The capacity of hydrogels to swell in aqueous medium, promote the charge of launch of the entrapped drug and degradation of the polymer (Liechty et al., 2010). Drug shipping through hydrogels is defined in figure 6.

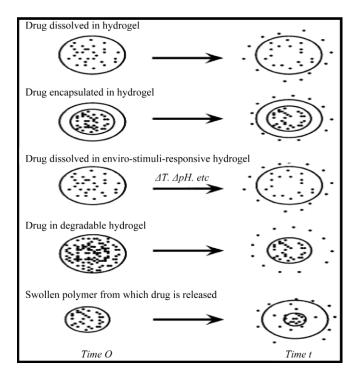


Fig 5: Hydrogel

#### **Solid Lipid Nanoparticles**

Strong lipid nanoparticles are agency gadget wherein melted lipid is dispersed in an aqueous surfactant with the useful resource of micro emulsification or excessive stress homogenization. They may be sturdy colloidal device with sturdy hydrophobic center. The middle contains the dispersed or dissolved drugs. Surface coating with hydrophilic polymers like Polyethylene

glycol (PEG) minimizes their uptake by using the usage of liver and complements bioavailability. It entraps both hydrophilic and lipophilic pills. Solid lipids nanoparticles containing ibuprofen had been mixed into dextran hydrogels are suitable for oral formulations.

# **Magnetic Nanoparticles (MNPS)**

Capsules are positive with magnetic nanoparticles e.g. oxidized iron or magnetite (dextran lined) and are injected into blood circulate. An excessive strength magnetic subject is generated out of doors our bodies which pull the ones pills out of suspension and deliver the drug to a localized ailment site. Coating those with dextran or PEG makes them solid water dispersible machine.

# **Polymeric Micelles (PMS)**

Polymeric micelles have a center shell shape shaped through spontaneous self-meeting of character amphiphilic di/tri block co-polymers (verified in discern 7). They've were given each hydrophilic and hydrophobic regions that is proper for drugs with terrible solubility. Middle is authentic via hydrophobic block polymer blocks (poly-(propene glycol), poly-(caprolactone) etc.) and shell is made from hydrophilic polymer (PEG).

# Liposomes

Liposomes are vesicles composed of phospholipids and cholesterol. They will be amphiphilic. The inner aqueous middle is best for shipping of hydrophilic capsules and the phospholipid bilayer encapsulates hydrophobic drugs. The modification of ground via attaching dextran or PEG to the phospholipid bilayer will increase their pass time in blood.

# **Implants**

In most of the implants (a drug delivery gadget), a permeable polymeric membrane surrounds the center of strong drugs. The implants may be changed into remarkable shapes, which includes films, pellets, plugs, rods and discs (Liechty et al., 2010). The implants can be classified as non-biodegradable and biodegradable implants, relying on the polymer used. The polymers in ultra-modern used inside the non-biodegradable implants encompass polyvinyl alcohol (PVA), silicone and ethylene vinyl acetate (EVA). Silicone can be customized to be every a permeable or impermeable layer relying on the grade and thickness of silicone used. Biodegradable systems can be made both with the useful resource of natural polymers (e.g. albumin, gelatin and collagen) or through way of synthetic polymers, collectively with Polylactic acid, olyglycolic acid and poly- lactic-co-glycolic acid (PLGA) copolymer (Liechty et al., 2010). In biodegradable implants, drug launch takes place inside the direction of polymer degradation.

Implants regularly happening by the usage of the FDA for eye: Retisert, Vitrasert, and Ozurdex. Retisert, is an intraocular implant for the remedy of noninfectious uveitis that includes fluocinolone acetonide (FA). it is com- posed of an FA tablet containing PVA, magnesium stearate and microcrystalline cellulose. Vitrasert, is an intra- ocular implant that includes ganciclovir surrounded by way of using PVA/EVA. It release drug in managed fashion and is used to cope with cytomegalovirus (CMV) retinitis. Ozurdex, is a biodegradable sustained launch intravitreal implant that resources dexamethasone to the vitreous humor and retina in case you need to deal with macular edema and noninfectious posterior uveitis.

# 6. Software Scopes of Polymers in Drug transport system

Polymers are gambling crucial position in prescription drugs. They used as binders in pill, will increase solubility of poorly soluble tablets, used as film coatings on drugs to hide their flavor and complements their stability and many others. A few polymers which might be used in pills are mentioned under.

# **Biodegradable Polymers**

Biodegradable polymers have either hydrolytically or proteolytic labile bond in their backbone to make it chemically degradable (Peter,G.,Emmanuelle,R.andDaniel,S., 2012). At present forms of biodegradable polymers exists: herbal polymers and synthetic polymers. Collagen and gelatin are two natural biodegradable polymers which may be particularly used in drugs (Liechty et al., 2010).

Collagens are biocompatible, non-poisonous, can be without issues isolated and purified in massive portions. Gelatin is a thermoreversible polymer(Liechty et al., 2010). Gelatin is effects to be had, have low antigen profile and have low binding affinity to drug molecules. A majority of those residences make it suitable for drug shipping. Gelatin is cross-related with glutaraldehyde to prepare it for drug delivery gadget. synthetic biodegradable polymers also are present that encompass PLA, PLGA, PGA, poly(phosphorene's), poly(caprolactone), poly(anhydride), poly(phosphoesters), poly(cyanoacrylates), poly(acrylic acid), poly(amides), poly(ortho esters), polyethylene glycol, and polyvinyl alcohol and poly (isobutylcynoacrylate), poly(ethylene oxide), and poly(paradioxane). Among these, PLGA, the copolymer of PLA and PGA are normally used polymers in drug delivery ((Peter,G.,Emmanuelle,R.andDaniel,S., 2012)(Javad Zadeh & Hamadryad, 2012)

Massive numbers of biodegradable artificial polymers depend upon the hydrolytic cleavage of ester bonds (Peter,G.,Emmanuelle,R.andDaniel,S., 2012).

- Polyethylene glycol: Polyethylene glycol is a hydrophilic polymer. Some functions like low toxicity, loss of immunogenicity, antigenicity and wonderful biocompatibility make it favored polymer [18]. Its hydrophilic nature gives the safety to protein from any immune reaction.
- Polyesters: they have got esters bond inside the important chain [(Liechty et al., 2010)]. Due to their biocompatible and biodegradable feature, PLA, PGA and their copolymer PLGA and poly (caprolactone) have been drastically used.
- Polyanhydrides: Polyanhydrides are biocompatible and bio absorbable substances. They can be without issues re- moved from the body because they'll be degraded into their diacid counter components in vivo. (Liechty et al., 2010)
- Polyamides: They contain the repeated unit of amide institution and are hydrophilic in nature. Due to the presence of amide groups and hydrogen bonds, they've proper mechanical houses and display excessive polar be- haviour (Liechty et al., 2010). They are used to deliver low molecular weight drugs.
- Polyorthoesters: a number of research had been completed on the use of polyorthoesters as encapsulating material for severa drugs.
- Polyaprolctone: PCL have been considered to be used as implantable biomaterial as it has ester linkage that may be hydrolyzed in physiological conditions. it can additionally be used for practise of long term implantable devices because it degrades very slowly.

# **Non-Biodegradable Polymers**

Non-biodegradable polymers are commonly applied in diffusion-managed machine (Vilar,G.,Tulla-Puche,J.andAlbericio,F., 2012) Because of non-biodegradable polymers, there may be no preliminary burst launch in diffusion-controlled systems. The permeability and thickness of the polymer, the solubility and the release region of the drug determines the discharge kinetics of the drug form the diffusion managed device. Silicone, move-linked Polyvinyl Alcohol, and Ethyl Vinyl Acetate are broadly talking used in drug formulations. Silicones are used as permeable or impermeable material. The permeability or the permeability of the silicone fabric is determined through the usage of the thickness and the grade used. EVA is impermeable to many capsules, consequently, commonly used as a membrane to surround the drug core. There is discount within the launch vicinity because of EVA membrane, consequently reduces the drug release fee. PVA is used as managed elution membrane within the release location due to the fact they're permeable to numerous lipophilic pills. Alteration within the thickness layer facilitates in achieving the desired launch kinetics.

# **Clever Polymers**

They're high common performance polymers which alternate in step with the surroundings they may be living in. Even a small exchange within the surroundings can deliver big adjustments inside the polymer's houses. They are able to exchange the con-formation, adhesiveness and water retention homes in reaction to pH exchange. They're used for production of hydrogels and different substances. The ones houses of clever polymers purpose them to appropriate for usage in drug formulations. Some clever polymer are fashioned by using the skip linking of the pH touchy smart polymeric chains. The polymer composition, the individual of the ionizable groups, the hydrophilicity of the polymer spine and the move linking density determine the behaviour of the clever polymers. The skip linking density influences the permeability of the solute inversely, the higher the move linking density, the decrease the permeability (Madaan et al., 2014). Alginate gel beads are co-introduced about with a biologically energetic agent to form a sustained launch gels. This offers the advert- vantage of high loading of drugs at the same time as attaining better protein stability. LCST is a polymer that have been tested in controlling drug delivery matrices. Copolymerization of the NIPA Am with alkyl methacrylates principal trains the temperature sensitivity because it will boom its mechanical strength. There's bargain in the transportation of the bioactive molecules out of the polymers with the resource of surrounding the LCST with a thick layer of poly NI- PAAm polymer (Madaan et al., 2014).

# Gels

These are hydrophilic polymers and function linear structures applied in topical drug transport. Linear structure is common via covalent bonding amongst monomer devices which incorporates amides, ester, orthoesters, and glycosidic bonds (Liechty et al., 2010). Topical polymers are broadly speaking prepared thru organic polymers inclusive of carbomers (Yang & Pierstorff, 2012). They're prepared thru herbal or artificial polymers. Polymers which may be applied in its instruction encompass the herbal gums tragacanth, pectin, agar, alginic acid and carrageenan; semi artificial materials which incorporates hydroxyethyl cellulose, methylcellulose, carboxymethyl cellulose and hydroxypropylmethyl cellulose; and the synthetic polymer, carbopol (Yang & Pierstorff, 2012).

# Polymers in Mucoadhesive transport

For growing the liquid ocular shipping device, the hydrophilic polymers need to be used because of the fact they may be used as viscosity modifying or improving agent. Polysaccharides are frequently used in the ocular mucoadhesive transport device. Its derivatives

are hyaluronic acid, methyl cellulose, hydroxypropyl methylcellulose, gellan gum, chitosan, xanthan gum, carrageenan and guargum. Chitosan is a polysaccharide polymer. Its biodegradable, low toxic and biocompatible residences make it suitable to be used in drug formulations ((Liechty et al., 2010). some other used non-ionic polymers for mucoadhesive residences are poloxamer, polyvinylpyrrolidone and polyvinyl alcohol (Bhowmik et al., 2012).

# Polymer Drug Conjugate Used for maximum cancers treatment

There's a physiological labile bond some of the drug and the polymer. Paclitaxil [poly (L-glutamic acid)] is used as a chemotherapeutic agent to treat ovarian, breast and lung maximum cancers. It's been studied in section III trials. It has an ester linkage between its 2'hydroxyl corporation and the carboxylic acid of poly (L-glutamic acid) (Peter G & Emmanulle., 2012). PEG and PAMAM are covalently conjugated with a chemotherapeutic drug Paclitaxil to increase its performance as most cancers drug transport tool. Each increase its solubility. After an in-vitro take a look at on human ovarian most cancers cell it became found that PEG based totally totally conjugate reduced the interest of the paclitaxil via 25-fold and the PAMAM-G4 den- drimer will growth its overall performance via more than 10 times . 5-flourouracil drug motives mobile loss of life. Nagarwal et al. Synthesized an encapsulating agent nanospheres of PLA polymer for five-fluorouracil .(Peter G & Emmanulle., 2012)

#### 7. Conclusion

Polymers are quite excessive exceptional in drug shipping. This ends in extra suitable drug shipping with better pharmacokinetics dealing with all safety parameters. Mechanism and time taken for drug transport tool for a particular tissue or cell compartment nevertheless wishes to be studied. With a view to layout the most suitable polymer recovery many queries which includes gene transport p need to be spoke back as nicely. This ends in the synthesis of the smart polymer. In targeted drug shipping structures the internet site of movement ought to be definitely diagnosed. Biocompatible polymers offer higher manipulate over the toxicity of the samples; this results in greater reliable drug delivery and guarantees patient's protection. Novel strategies like dendrimer synthesis and managed polymerization techniques are simply properly hooked up. Improvement of therapeutics at Nano level with novel advanced capabilities the usage of polymeric substances to cope with unresolved scientific wishes and to permit the utility of personalised medicine remains required. Presently, the principle desires on this region are to allow and aid similarly studies efforts toward translatable and competitive product improvement. With this as an aim, the rapid and a fulfilment translation of growing polymeric drug transport systems within the future may be derived via interdisciplinary and open-minded technique.

#### **DECLARATIONS:**

Ethics approval and consent to participate: Not applicable

**Consent for publication :** Not applicable

**Availability of data and material:** Data will not be shared because of its review article, so there is no practical data available apart from manuscript and their references.

**Competing interests:** The authors declare that they have no competing interest.

**Funding:** Not available any type of funding for this review.

**Acknowledgement:** The authors are thankful to the management of Amrutvahini College of Pharmacy, Sangamner, Maharashtra-422608 affiliated to Savitribai Phule Pune University, India, for providing the necessary facilities to carry out this work.

**Conflicts of interest:** The authors declare no conflict of interest, financial or otherwise.

#### References

- 1. Schmaljohann, D. (2006). Thermo and pH Responsive Polymers in Drug Delivery. Advanced Drug Delivery Reviews, 58, 1655-1670. http://dx.doi.org/10.1016/j.addr.2006.09.020
- 2. Liechty, W.B., et al. (2010). Polymers for Drug Delivery Systems. Annual Review of Chemical and Biomolecular Engineering, 1, 149-173. http://dx.doi.org/10.1146/annurev-chembioeng-073009-100847
- 3. Pallerla, S., & Prabhakar, B. (2013). Review on Polymers in Drug Delivery. American Journal of Pharmtech Research, 3, 901-917.
- 4. Biomaterials Tutorial. Retrieved from http://www.sigmaaldrich.com/material science/biomaterials/tutorial.html
- 5. Jawahar, N., & Meyyanathan, S.N. (2012). Polymeric Nanoparticles for Drug Delivery and Targeting: A Comprehensive Review. International Journal of Health and Allied Sciences, 1, 217-223. http://dx.doi.org/10.4103/2278-344X.107832
- 6. Shaik, M.R., Korsapati, M., & Panati, D. (2012). Polymers in Controlled Drug Delivery Systems. International Journal of Pharma Sciences, 2, 112-116.
- 7. Yang, W., & Pierstorff, E. (2012). Reservoir Based Polymer Drug Delivery Systems. Journal of Laboratory Automation, 17, 50-58. http://dx.doi.org/10.1177/2211068211428189
- 8. Srikanth, P., Raju N., Raja S.W., & Raj, S.B. (2013). A Review on Oral Controlled Drug Delivery. International Journal of Advanced Pharmaceutics, 3, 51-58.
- 9. Kim, K.K., & Pack, D.W. (2006). Microspheres for Drug Delivery, 19-50.
- 10. Hoare, T.R., & Kohane, D.S. (2008). Hydrogels in Drug Delivery: Progress and Challenges. Polymer, 49, 1993-2007. http://dx.doi.org/10.1016/j.polymer.2008.01.027
- 11. George, P.M., LaVan, D.A., Burdick, J.A., Chen, C.-Y., Liang, E., & Langer, R. (2006). Electrically Controlled Drug Delivery from Biotin-Doped Conductive Polypyrrole. Advanced

- Materials, 18, 577-581. http://dx.doi.org/10.1002/adma.200501242
- 12. Patel, V.F., Liu, F., & Brown, M.B. (2011). Advances in Oral Transmucosal Drug Delivery. Journal of Controlled Release, 153, 106-116. http://dx.doi.org/10.1016/j.jconrel.2011.01.027
- 13. Sutradhar, K.B., & Amin, M.L. (2014). Nanotechnology in Cancer Drug Delivery and Selective Targeting. ISRN Nanotechnology, 2014, Article ID: 939378.
- 14. Park, J.-H., Allen, M.G., & Prausnitz, M.R. (2005). Biodegradable Polymers Microneedles: Fabrication, Mechanics and Transdermal Drug Delivery. Journal of Controlled Release, 104, 51-66. http://dx.doi.org/10.1016/j.jconrel.2005.02.002
- 15. Lee, J.H., & Nan, A. (2012). Combination Drug Delivery Approaches in Metastatic Breast Cancer. Journal of Drug Delivery, 2012, Article ID: 915375.
- 16. Shanmugam, S., Reddy, J.S., &Vetrichelvan, T. (2013) Formulation and in Vitro Evaluation of 5-Fluorouracil Microcapsules by Using Different Methods of Microencapsulation. Retrieved from http://www.pharmatutor.org/articles/formulation-invitro-evaluation-5-fluorouracil-microcapsules-different-methods-microencapsulation
- 17. Peter, G., Emmanuelle, R., & Daniel, S. (2012). Hydrophilic Polymer Networks with Environmental Sensitivity (New Nani Formulations). Retrieved from http://www.flintbox.com/public/project/19743
- 18. Liechty, W.B., Kryscio, D.R., Slaughter, B.V., & Peppas, N.A. (2010). Polymers for Drug Delivery Systems. Annual Review of Chemical and Biomolecular Engineering, 1, 149-173. http://dx.doi.org/10.1146/annurev-chembioeng-073009-100847
- 19. Vilar, G., Tulla-Puche, J., & Albericio, F. (2012). Polymers and Drug Delivery Systems. Current Drug Delivery, 9, 367-394.
- 20. Yang, W.-W., & Pierstorff, E. (2012). Reservoir-Based Polymer Drug Delivery Systems. Journal of Laboratory Automation, 17, 50-58.
- 21. Bhowmik, D., Gopinath, H., Kumar, B.P., Duraivel, S., & Sampath Kumar, K.P. (2012). Recent Advances in Novel Topical Drug Delivery System. The Pharma Innovation, 1, 12-31.
- 22. Yousef, J., & Sanaz, H. (2012). Novel Drug Delivery Systems for Modulation of Gastrointestinal Transit Time. In A.D. Sezer (Ed.), Recent Advances in Novel Drug Carrier Systems (pp. xx-xx). Rijeka: InTech Publisher.
- 23. Martinho, N., Damgé, C., & Reis, C.P. (2011). Recent Advances in Drug Delivery Systems. Journal of Biomaterials and Nanobiotechnology, 2, 510-526. http://dx.doi.org/10.4236/jbnb.2011.225062
- 24. Ahmed, E.M. (2013). Hydrogel: Preparation, Characterization, and Applications: A Review. Journal of Advanced Research, 6, 105-121. http://dx.doi.org/10.1016/j.jare.2013.07.006
- 25. Xu, W., Ling, P.X., & Zhang, T.M. (2013). Polymeric Micelles, a Promising Drug Delivery System to Enhance Bioavailability of Poorly Water-Soluble Drugs. Journal of Drug Delivery, 2013,

Article ID: 340315.

- 26. Madaan, K., Kumar, S., Poonia, N., Lather, V., & Pandita, D. (2014). Dendrimers in Drug Delivery and Targeting: Drug-Dendrimer Interactions and Toxicity Issues. Journal of Pharmacy and Bioallied Sciences, 6, 139-150. http://dx.doi.org/10.4103/0975-7406.130965
- 27. Martinho, A., & Aggarwal, G. (2011). Smart Polymers: Innovations in Novel Drug Delivery. International Journal of Drug Development & Research, 3, 16-30.