EB Natu

Natural Dyes Extracted from Flower Crops: A Review of Recent Advances

Peeyoosh Kombey^{a*}, Krisari Rai^b, Vimal Chaudhary^c

^cAssistant Professor, Department of Horticulture, School of Agriculture, Lovely Professional University, Jalandhar-Delhi G.T. Road (NH-1), Phagwara, Punjab, India-144411.

Corresponding author mail id: piyush.kombey@gmail.com, phone no. +919975599389

Abstract:

Over the past few decades, researchers worldwide have been motivated to explore alternative renewable bio-based materials for colouring purposes, aiming to minimize the negative environmental impact associated with the use of synthetic dyes. Natural dyes extracted from flower crops have gained increasing attention in recent years due to their potential as a sustainable alternative to synthetic dyes, which have negative environmental impacts. A variety of exquisite shades, ranging from delicate pastels to vibrant and striking tones, can be derived by extracting pigments found in numerous flowers. Unlike synthetic dyes, natural dyes are renewable, biodegradable, and non-toxic. Moreover, natural colourants offer diverse practical finishing characteristics, such as insect repellent, deodorizing, anti-feedant, antimicrobial, fluorescence, and UV protection properties. This review provides an overview of the recent advances in the extraction and application of natural dyes from flower crops along with the classification of natural dyes. The review is mainly focused on the different ornamental plant sources of natural dyes, various flowers used for extraction of dyes and the application of natural dyes in the industries like textile, cosmetic and food industries. The review also discusses different challenges and opportunities in the development of natural dyes from flower crops.

Keywords: Synthetic dyes, Extraction methods, Plant-based dyes, Eco-friendly dyes, Colourfastness, Hue.

1. Introduction:

In our daily lives, colour is significant since it serves as a vital visual sign when it changes. Throughout the beginning of time, the vibrant and calming colours of nature have mesmerised humans [1]. Both pigments and dyes are included in these colorants. The coloured substances known as dyes have a strong affinity for textile fibres and fabrics through various physical and chemical interactions. Textile fibres and pigments do not interact or have any physical or chemical affinity [2]. In the past, people have coloured food, clothing, and cosmetics with a variety of plant parts, including their roots, stems, barks, berries, leaves, and flower extracts [3-4]. W. H. Perkin synthesized dye in a lab in 1856, and as a result, there is now a difference between natural and synthetic dyes. Rapid advancements in synthetic dye research, development, and application cause a dramatic decline in the usage of natural colours [5]. Over the past few decades, scientists from all over the world have been

^{a,b}M.Sc student, Department of Horticulture, School of Agriculture, Lovely Professional University, Jalandhar-Delhi G.T. Road (NH-1), Phagwara, Punjab, India-144411

driven to investigate new renewable bio-resource natural materials for colouring that would reduce the harmful environmental effects of using (azo and benzidine) synthetic dyes [6]. As a result, many European nations, the USA, Germany, and India have enacted environmental and ecological legislation to limit their use [7]. Natural dyes have again emerged as promising green chemistry alternatives for synthetic dyes with a wide range of applications other than textile colouring as a result of growing environmental and waste management concerns [8-10].

The textile business has been transformed by increased awareness among researchers of environmental preservation, eco-safety, and health issues, as well as sustainable materials made from non-food crops that are pollution free, nontoxic, and sustainable [4]. Due to differences in pricing, end product durability, design, handling convenience, and product safety, the textile sector has gained more attention across the globe [4, 11]. New dyeing technologies have been created as a result of excessive water and auxiliary chemical use in dyeing and functional finishing in many textile sectors [5, 12, 13]. Wide-ranging contaminants are present in the wastewater from wet textile processing, necessitating the development of highly sophisticated cleaner production strategies in order to reduce them [1, 4, 14-16].

Many flowers contain pigments that can be extracted to create a range of beautiful colours, from soft pastels to bright, bold hues. Some commonly used flowers for natural dyeing include marigold, chamomile, hibiscus, and madder. Marigold produces a bright yellow or orange dye. The petals can be dried and then used to make the dye, or the fresh petals can be simmered in water to extract the colour [17]. Chamomile, a small white or yellow flower, can produce a range of soft yellows and greens. The flowers can be used fresh or dried to create the dye [18]. Hibiscus flowers produce a range of pinks, reds, and purples, depending on the variety. The flowers can be dried and then used to create the dye [19]. Madder, a plant with small yellow flowers, produces a range of reds, oranges, and pinks [20]. The roots of the plant are used to create the dye, which can be extracted by boiling them in water [21]. Overall, flowers can provide a variety of colours for natural dyeing, and their use can help to promote sustainability and reduce the environmental impact of the textile industry.

Natural dyes are extracted from plants, and they are biodegradable and non-toxic. Unlike synthetic dyes, which are made from petroleum-based chemicals and are harmful to the environment, natural dyes do not cause pollution [22]. Some synthetic dyes associated with hyperactivity in children and causes allergic reactions in sensitive individuals while some synthetic dyes have been found to be carcinogenic and to disrupt hormonal balance in animal studies. Tartrazine (Yellow 5) has been found to be increases hyperactivity in children with attention deficit hyperactivity disorder (ADHD) [24]. Red 2G synthetic dye has been shown to cause liver cancer in rats [25] while Red 3 has been shown to disrupt thyroid hormone synthesis in rats [26]. On the other hand natural dyes are safe and healthy to use. They do not contain harmful chemicals or toxins, which can cause allergic reactions or skin irritation so these dyes are often encourage to use in the textile industry to produce clothing, bedding, and other textiles that are hypoallergenic and safe for sensitive skin [27]. Many

cultures have a rich history of using natural dyes to create traditional textiles and clothing. For example, in India, natural dyes have been used for centuries to produce beautiful and vibrant textiles. By preserving these traditions, we can ensure that our cultural heritage is passed down to future generations [28]. The production of natural dyes can provide income for small-scale farmers and communities. By cultivating flower crops that are used for natural dye extraction, farmers can diversify their income and create sustainable livelihoods [29]. Using natural dyes promotes sustainability in the fashion industry by reducing the environmental impact of clothing production. By using natural dyes, we can reduce water consumption, energy use, and waste in the textile industry [30]. Ultimately, the environment, health, culture, economy, and sustainability all benefits from the extraction of natural dyes from flower crops.

With a focus on textile coloration and functional finishing features, this review paper brings together recent research on classification, sources, extraction methods, and application of natural dyes obtained from flower crops.

2. Natural dyes

Natural dyes are the dyes which are obtained from natural sources like plants, animals, and minerals. They have been used for thousands of years to dye textiles, clothing, and other materials. Unlike synthetic dyes, natural dyes are renewable, biodegradable, and non-toxic [31-32]. Natural flora and fauna offer a broad variety of exciting colours that give various synthetic and natural textile materials with harmonious, elegant, and austere shades. Additionally, natural colorants impart a variety of functional finishing properties like insect repellent, deodorising, anti-feedants, antimicrobial, fluorescence and UV protective properties. These properties have expanded the range of applications for natural colorants and contributed to their rising popularity in the creation of systematic, scientific, and diversified smart textile materials [7, 10, 33-35].

3. Classification of natural dyes

Natural dyes are classified based on their place of origin, application method, chemical composition and colour [36].

3.1. Based on Origin

Natural colorants are divided into four categories based on their origin: plant origins, insect/animal origins, mineral origins and microbial origins. Figure 1 shows the origin-based classification with various illustrative examples (Fig. 1). It is possible to extract natural colorants from plant's flowers, leaves, fruits, seeds, bark, stem, and roots. Flowers have been employed extensively among the many plant parts, and they are currently the main source of large-scale pigment extraction [37]. Researchers have already reported encouraging outcomes when using colour-rich extracts from numerous flowers that produce dyes, including marigold, calendula, celosia, and gerbera to create eco-friendly and bioactive hues and tones [38-41]. However, it is important to remember that most plant dyes need mordants for better results, which will be covered in the upcoming section of this review.

The red dyes produced by the exudation of dried Cochineal, Kermes, lac, and mollusk bodies are within the animal or insect group of natural dyes. These red dyes have been used for many years to colour many kinds of fabrics [42-43]. Mineral origin refers to pigments made of inorganic metal salts and metal oxides. Cinnabar, red and yellow ochers, raw sienna, malachite, ultramarine blue, azurite, gypsum, talc, charcoal black, and other colours fall within this category. Ancient paintings and murals also used colorants with a mineral origin [44].

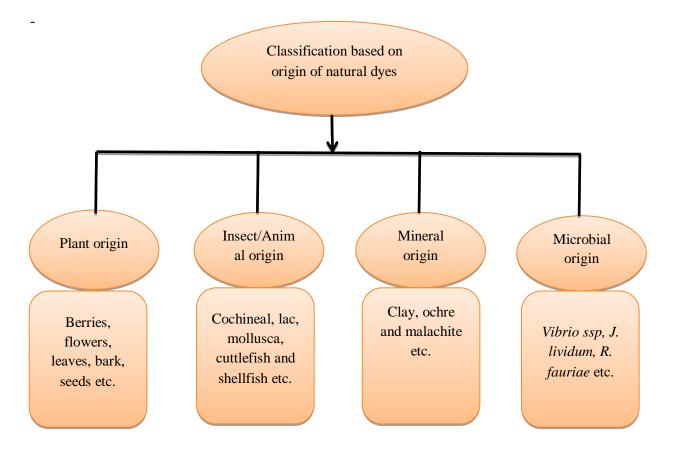


Figure 1. Classification on natural dyes based on their origin.

Natural pigments like carotenoids, flavonoids, quinones, riboflavin, and prodigiosin have been extracted from microorganisms like bacteria, algae, and fungi and then used to colour different types of textile fibres and fabrics as well as produce bioactive materials [45]. These kinds of pigments have been widely used in the pharmaceutical, food, and cosmetics industries because of their significant biological properties, such as anticancer activity [46]. These pigments have good fastness properties while being applied to textiles, in addition they also have antibacterial and antioxidant properties [45]. The extracted pigments are a variety of colours, including vivid red, bluish purple, violet and pink. The extracted pigments are resistant to changes in pH, light, and temperature. Its application scope in the printing of reusable and recyclable papers was expanded due to poor light fastness capabilities [47].

3.2. Based on Application

Based on their methods of application, Bancroft divided natural dyes into two classes in his book "Philosophy of Permanent Colours." Substantive dyes are coloured substances that directly dye textiles, such as indigo, turmeric, etc. Adjective dyes are a different kind of dyes that need a metal salt or mordant to enhance the contact between the dye and the fabric. Other categories for adjective dyes include monogenetic (just one colour, regardless of the mordant; annatto) and polygenetic (depends upon mordant; Logwood, Lac and Cochineal) [48].

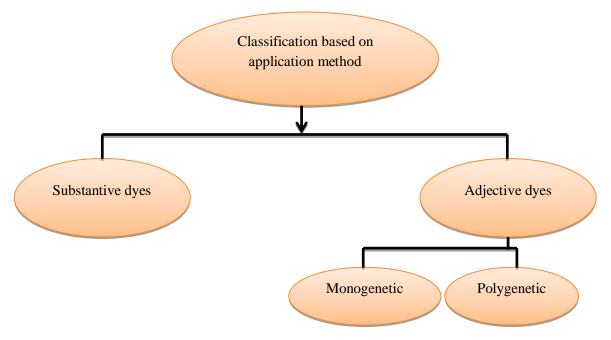


Figure 2: Classification on natural dyes based on their method of application.

3.3. Based on Chemical composition

Chemical composition based classification is accepted widely because it determine dyes on the nature of chemical constituents which are present in them [49].

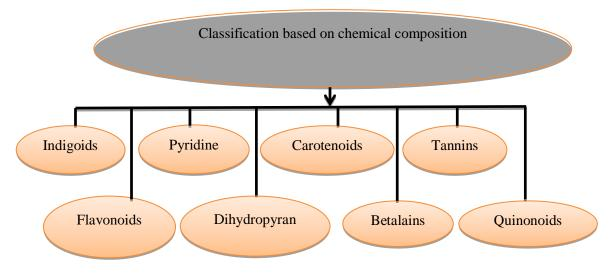


Figure 3: Classification on natural dyes based on chemical composition.

4. Properties of Natural dyes

Natural dyes come from a variety of plant, animal, and mineral sources, and each type of natural dye has its own unique properties. Some common properties of natural dyes include:

4.1. Hue: The hue of a natural dye refers to the colour it imparts to the fabric or material it is used on. According to Padmini, Kumar, and Philip [50], "Natural dyes can produce a wide range of hues, from earthy browns and greens to vibrant blues, purples, and reds".

4.2. Light fastness: Natural dyes can vary in their ability to resist fading when exposed to light [51]. As stated by Nartey et al., natural dyes, such as indigo and madder, are known for their excellent light fastness, while others may fade more quickly [52].

4.3. Wash fastness: Similarly, natural dyes can vary in their ability to resist fading when washed. According to Kılıç and Sağlam [53], some natural dyes may bleed or fade when exposed to water or detergents, while others are more resistant.

4.4. Dye concentration: The amount of natural dye used can affect the depth and intensity of the resulting colour [54]. Some natural dyes require a higher concentration to achieve a strong colour, while others are more potent and require less dye.

4.5. pH sensitivity: The pH of the dye bath can also affect the resulting colour of natural dyes. Some natural dyes, such as cochineal, are sensitive to pH changes and can produce different hues depending on the acidity or alkalinity of the dye bath [55].

4.6. Temperature sensitivity: The temperature of the dye bath can also affect the resulting colour of some natural dyes. For example, according to Kim et al. some natural dyes, such as onion skins, produce a different hue when heated compared to when they are simmered at a lower temperature [56].

Overall, natural dyes offer a unique range of colours and properties that are distinct from synthetic dyes, and they are increasingly being used in sustainable and eco-friendly textile production.

5. Natural dyes obtained from ornamental plants:

The majority of natural dyestuff and stains come from plants. They predominate as natural dye producers, yielding a variety of colours including red, yellow, blue, black, brown, and a mixture of these. The majority of plant parts, including the roots, bark, leaves, fruits, timber, seeds, flowers, etc., create colours. It's interesting to note that, of the nearly 2000 pigments that can be manufactured, only about 150 have been used commercially. In India alone, almost 450 species are known to produce dyes, of which 50 are thought to be the most significant. Some important dye yielding floricultural plants are given in the table 1.

Sr. No	Scientific Name	Family	Plant part used	Colour obtained	Extracted colouring pigment	Referenc e
1	Tagetes erecta	Asteraceae	Flowers	Yellow	Lutein	[38]
2	Bougainvillea glabra	Nyctaginaceae	Bracts	Red	Betalain	[57]
3	Clitoria ternatea	Fabaceae	Flowers	Blue	Delphinidin	[58]
4	Calendula officinalis	Asteraceae	Flowers	Yellow	Carotenoids	[39]
5	Magnolia champaca	Magnoliaceae	Flowers	Pale yellow	Flavonoids	[59]
6	Callistephus chinensis	Asteraceae	Flowers	Pink	Flavonoids	[60]
7	Hibiscus rosa sinensis	Malvaceae	Flowers	Red	Anthocyanins	[61]
8	Celosia cristata	Amaranthacea e	Flowers	Brownis h colour	Betacyanins (Betalain)	[40]
9	Eucalyptus	Myrtaceae	Tree bark	Yellow	Quercetin	[62]
10	Butea monosperma	Fabaceae	Flowers	Bright yellow	Isobutrin	[63]
11	Plumeria rubra	Apocynaceae	Flowers	Yellow	Quercetin	[64]
12	Gernera jamesonii	Asteraceae	Flowers	Red	Anthocyanin	[41]
13	Lantana camara	Verbenaceae	Flowers	Yellow	Anthocyanin	[65]
14	Gomphrena globosa	Amaranthacea e	Flowers	Purple	Betacyanins	[66]
15	Nyctanthes arbortristis	Oleaceae	Flowers	Yellow	Carotenoids	[67]
16	Indigofera tinctoria	Fabaceae	Leaves	Deep blue	Indigotine	[68]
17	Ixora coccinea	Rubiaceae	Flowers	Red and purple	Anthocyanin	[69]
18	Nerium oleander	Apocynaceae	Flowers	Dark blue	Polyphenols	[70]
19	Bixa orellana	Bixaceae	Seeds	Yellow	Carotenoids	[71]
20	Nelumbo nucifera	Nelumbonacea e	Seedpo d	Reddish brown	Proanthocyanidin s	[72]
21	Lawsonia inermis	Lythraceae	Leaves	Yellow	Quinonoid	[73]
22	Tropaeolum majus	Tropaeolaceae	Flowers	Yellow	Carotenoids	[74]

Table 1: Various ornamental plants used for natural dye extraction.

23	Pandanus amaryllifolius	Pandanaceae	Leaves	Green	Chlorophyll	[75]
24	Opuntia ficus indica	Cactaceae	Fruits	Yellow	Indicaxanthin	[76]
	Opuntia ficus indica	Cactaceae	Fruits	Red	Betalain	[77]
25	Rhododendro n arboreum	Ericaceae	Flowers	Violet	Anthocyanin	[78]
26	Rosa sp.	Rosaceae	Flowers	Red	Anthocyanin	[79]
27	Antirrhium majus	Plantaginaceae	Flowers	Orange	Carotenes	[80]
28	Gladiolus	Iridaceae	Flowers	Red	Pelargonidin glycosides	[81]
29	Mussaenda erythrophylla	Rubiaceae	Flowers (Sepals)	Red	Anthocyanin	[82]
30	Eichhornia crassipes	Pontederiaceae	Flowers	Lavender	Anthocyanin	[83]
31	Tecoma stans	Bignoniaceae	Flowers	Yellow	Carotenoids	[84]
32	Delphinium zalil	Ranunculaceae	Flowers	Yellow	Flavanoid	[85]

6. Methods for extraction of natural dyes:

Natural dyes are hypoallergenic, non-toxic, and biodegradable from an ecological standpoint [86]. The societal benefits of utilising natural dyes include protecting dye shop employees from the negative health impacts of poisonous synthetic colours [87]. Their health will be safeguarded as a result of this. Natural dyes can also be applied gradually. Customers can use natural dyes to colour their own clothing.

The main criteria for evaluation of dyes obtained from natural sources is done from the perspectives of standardization [88-89], mass production application potential [90-91], environmental friendliness and colour fastness. They need to work with a wider variety of textile fibres and materials [92]. When dying textile materials, natural fixatives must be used.

One of the most important steps in the preparation of textiles for dying is the extraction of dyes from natural sources [93]. For a specific natural source, standardising the extraction process and maximising the extraction variables is also economically significant and affects the cost of the finished products [94]. Aqueous methanol, ethanol or water are used to extract many bioactive components [95].

Due to the fact that natural colouring agents do not exist in a single chemical form and that the plant matrix also contains a variety of non-dye plant substances, the extraction of natural dyes is a challenging process [96]. The composition and solubility characteristics of the colouring components must be clearly determined before performing an extraction process [97]. They have to employ a unique procedure to extract the dye from its source [98-99]. The methods listed below can be used to extract natural colours from their source materials. For

example enzymatic extraction method, supercritical fluid extraction method, aqueous extraction method, solvent extraction method and ultrasonic extraction method are currently the subject of extensive research due to their greater efficacy over traditional methods [93. 97, 100].

Table 2 provides information on the commonly used techniques for extracting natural textile colours, along with each technique's benefits and drawbacks.

Extraction Method	Advantages	Limitations	Reference
Aqueous extraction	Low-cost, simple, environmental friendly	Low yield, low colourfastness, dye degradation during boiling	[101]
Enzymatic extraction	Highyield,environmentalfriendly,mildconditions	Long extraction time, high cost of enzymes	[102]
Ultrasonic-assisted extraction	High yield, short extraction time, efficient	High cost of equipment, potential damage to dye molecules	[103]
Supercritical fluid extraction	High yield, high purity, selective extraction	Highcostofequipment,highpressureandtemperaturerequirements	[104]
Microwave-assisted extraction	Short extraction time, high yield, efficient	High cost of equipment, potential damage to dye molecules	[105]
Soxhlet extraction	High yield, efficient, easy scale-up	Highsolventconsumption,longextractiontime,potentialsolventresidues	[106]
Acid extraction	High yield, intense colours, good colourfastness	Acidic waste disposal, potential dye degradation	[107]
Alkali extraction	High yield, mild conditions, good colourfastness	dye degradation	[108]
Enzymatic-alkali extraction	High yield, mild conditions, efficient	High cost of enzymes, potential dye degradation	[109]
Enzymatic-acid extraction	High yield, intense colours, good colourfastness	Highcostofenzymes,acidicwaste disposal	[110]

Table 2:	Methods	for the	extraction	of natural	textile dyes.
	1.10 0110 000	101 0110	•	01 11000 001 001	

7. Applications of natural dyes:

In the textile industry, natural dyes are often preferred for their eco-friendliness and biodegradability, as well as their aesthetic and cultural significance [111]. Natural dyes can be used to colour a variety of fabrics, including cotton, silk, wool, and linen.

In addition to textiles, natural dyes are also used in food and cosmetics. For example, beetroot extract is commonly used as a natural food colouring agent, while henna is used in cosmetics to dye hair and skin. Natural dyes are also used in traditional medicine for their therapeutic properties.

Some major industries which make a good use of natural dyes are as follows-

7.1. Textile industry:

Natural dyes extracted from flowers have been used for centuries in the textile industry, primarily for their aesthetic and cultural significance. They offer a range of hues that cannot be replicated by synthetic dyes, and they are often preferred for their eco-friendliness and biodegradability.

The use of flower-based natural dyes has gained renewed interest in recent years due to the growing demand for sustainable and environmentally friendly textiles. These dyes can be applied to a range of fabrics, including cotton, silk, wool, and linen.

For example, natural dyes extracted from marigold flowers have been used to dye cotton fabrics with shades of yellow, orange, and red [112]. Similarly, dyes extracted from hibiscus flowers have been used to colour silk fabrics with shades of pink, red, and purple [19]. Madder is a natural dye extracted from the roots of the madder plant. It is known for producing a range of red and orange shades that can be modified by changing the pH of the dye bath. Madder has been used for centuries in textile industries and is still widely used today [113]. Chamomile flowers can also be used to extract natural dyes for textile industries. Chamomile extract produces a range of yellow hues that can be used to dye natural fibres [114].

One of the challenges with using natural dyes extracted from flowers is achieving consistent colour results. This can be influenced by factors such as the type of flower used, the part of the flower used, and the extraction method [115]. However, advances in technology and techniques for natural dyeing are helping to overcome these challenges and make flower-based natural dyes more accessible for the textile industry.

7.2. Food industry:

Natural dyes extracted from flowers have been used for centuries to colour foods and beverages. These dyes are typically extracted from the petals or other parts of the flower, and can provide a range of colours from pink to purple to yellow [116].

One of the benefits of using natural dyes in food is that they are often safer than synthetic dyes, which have been associated with health risks [117]. In addition, natural dyes can provide health benefits, such as antioxidant and antimicrobial properties [116].

Commonly used natural dyes in the food industry include anthocyanins from flowers such as hibiscus and elderberry, as well as carotenoids from marigold and saffron [117]. Saffron is a spice derived from the dried stigmas of the *Crocus sativus* plant, and is known for its unique flavor, aroma, and deep yellow-orange colour. The natural pigments responsible for saffron's colour are called crocins, which are water-soluble carotenoids [118]. Saffron has been used as a natural food colorant for centuries, particularly in traditional dishes such as paella and biryani. In addition to its colour, saffron has also been reported to have various health benefits, including antioxidant, anti-inflammatory, and antidepressant properties [119]. However, due to its high cost, saffron is typically used sparingly in the food industry, and is often adulterated with cheaper alternatives.

In general, natural dyes extracted from flowers are a popular choice in the food industry due to their safety, health benefits, and vibrant colours.

7.3. Cosmetic industry:

Natural dyes extracted from flowers are commonly used in the cosmetic industry to provide a range of colours for various products, including lipsticks, eye shadows, and blushes. These dyes are typically extracted from the petals or other parts of the flower, and can provide a range of colours from pink to purple to yellow [120].

One of the benefits of using natural dyes in cosmetics is that they are often safer than synthetic dyes, which have been associated with skin irritation and allergic reactions [120]. In addition, natural dyes can provide additional benefits, such as antioxidant and antimicrobial properties.

Rose flowers are commonly used to extract natural dyes for use in cosmetics due to their fragrant aroma and soothing properties. Rose extract is often used in skin care products, including toners, creams, and serums, to hydrate and soothe the skin [121]. Chamomile flowers are often used to extract natural dyes for use in cosmetics due to their soothing and anti-inflammatory properties. Chamomile extract is commonly used in skin care products, including creams, lotions, and serums, to calm and soothe irritated skin [122]. Commonly used natural dyes in the cosmetic industry include carotenoids from marigold and saffron, anthocyanins from flowers such as hibiscus and elderberry, and chlorophyll from plants such as spinach and alfalfa [123].

8. Future prospects and challenges:

8.1. Future prospects:

8.1.1. Growing demand for sustainable fashion: Natural dyes extracted from flowers have the potential to meet the increasing demand for sustainable fashion. According to a report by McKinsey & Company, the market for sustainable fashion is expected to grow by 15% to

20% annually, reaching up to \$450 billion by 2025 [124]. Consumers are becoming more conscious of their fashion choices and are willing to pay a premium for sustainable and eco-friendly products. Natural dyes can be used to produce vibrant and unique colours, which can help meet this demand [125].

8.1.2. Technological advancements: Advances in technology can help increase the yield and quality of natural dyes to the environment [126].

8.1.5. High-Performance Dyes: Researchers are working on improving the colourfastness and lightfastness of natural dyes extracted from flower crops to make them more suitable for high-performance applications, such as outdoor textiles extracted from flowers [127]. For example, researchers at the Indian Institute of Technology (IIT) have developed a low-cost and eco-friendly technique for extracting natural dyes from flowers using enzymes [128]. Other researchers are exploring the use of ultrasound-assisted extraction, microwave-assisted extraction, and other methods to improve the efficiency of natural dye extraction [129].

8.1.3. Use in medical textiles: Natural dyes extracted from flower crops are being explored for their potential use in medical textiles due to their non-toxic and hypoallergenic nature. The use of natural dyes in medical textiles can reduce the risk of skin irritation and allergies in patients [130].

8.1.4. Antimicrobial Properties: Some natural dyes extracted from flower crops, such as marigold, have been found to have antimicrobial properties that can prevent the growth of bacteria on textiles. This makes them a promising alternative to synthetic antimicrobial agents, which can be harmful.

8.1.6. Application in Food Packaging: Natural dyes extracted from flower crops, such as safflower, have been investigated for their potential use in food packaging due to their non-toxic and biodegradable nature [131].

8.1.7. Use in Cosmetics: Natural dyes extracted from flower crops, such as hibiscus, are being explored for their potential use in cosmetics due to their vibrant colours and natural origin [132].

8.2. Challenges:

8.2.1. Lack of standardization: There is currently no standardized process for extracting natural dyes from flowers, which can lead to variations in colour and quality. This makes it difficult for manufacturers to produce consistent and reliable products [133].

8.2.2. Cost: Natural dyes extracted from flowers can be expensive compared to synthetic dyes, making them less accessible to consumers. However, as demand for sustainable fashion grows, economies of scale and technological advancements are likely to drive down the cost of natural dyes [134].

8.2.3. Colour Consistency: Another challenge of natural dyes extracted from flower crops is achieving consistent colour. The colour of natural dyes can vary depending on factors such as

plant variety, harvesting time, and processing conditions, which can make it difficult to achieve consistent shades [127].

8.2.4. Limited Availability: The availability of flower crops used for natural dyes can be limited due to factors such as seasonality and climate. This can result in inconsistent supply and potential shortages, which can make it difficult for industries to rely on natural dyes as a consistent source of colour [135].

8.2.5. Environmental Concerns: While natural dyes extracted from flower crops are generally considered more environmentally friendly than synthetic dyes, they can still have environmental impacts. For example, some natural dyeing processes can require large amounts of water and energy, which can contribute to water and air pollution [136].

8.2.6. Colourfastness: Achieving good colourfastness with natural dyes extracted from flower crops can be a challenge, especially in outdoor applications where exposure to sunlight and weathering can cause colour fading [127].

9. Conclusion:

The review of recent advances in natural dyes extracted from flower crops has shown that natural dyes extracted from flowers offer a sustainable alternative to synthetic dyes. Natural dyes have unique properties such as biodegradability, non-toxicity, and good compatibility with natural fibres, making them an attractive option for the textile industry. The use of flower crops as a source of natural dyes has gained attention due to their abundance, availability, and diversity of colours. However, challenges remain in the development of natural dyes, such as the need to improve the stability and fastness properties of the dyes. Despite these challenges, the increasing interest in natural dyes and the development of new extraction methods and technologies hold promise for the future of sustainable textile dyeing.

Reference:

- 1. Yusuf, M., Shabbir, M., & Mohammad, F. (2017). Natural colorants: Historical, processing and sustainable prospects. *Natural products and bioprospecting*, *7*, 123-145. <u>https://doi.org/10.1007/s13659-017-0119-9</u>
- Gürses, A., Açıkyıldız, M., Güneş, K., Gürses, M. S., Gürses, A., Açıkyıldız, M., ... & Gürses, M. S. (2016). Classification of dye and pigments. *Dyes and pigments*, 31-45. <u>https://doi.org/10.1007/978-3-319-33892-7_3</u>
- Ramamoorthy, S., Mudgal, G., Rajesh, D., Nawaz Khan, F., Vijayakumar, V., & Rajasekaran, C. (2009). Characterisation of novel pH indicator of natural dye Oldenlandia umbellata L. *Natural Product Research*, 23(13), 1210-1217. <u>https://doi.org/10.1080/14786410802696635</u>
- 4. Shahid, M., & Mohammad, F. (2013). Perspectives for natural product based agents derived from industrial plants in textile applications–a review. *Journal of cleaner production*, 57, 2-18. <u>https://doi.org/10.1016/j.jclepro.2013.06.004</u>
- Holme, I. (2006). Sir William Henry Perkin: a review of his life, work and legacy. *Coloration Technology*, 122(5), 235-251. <u>https://doi.org/10.1111/j.1478-4408.2006.00041.x</u>
- 6. Ahlström, L. H., Eskilsson, C. S., & Björklund, E. (2005). Determination of banned azo dyes in consumer goods. *TrAC Trends in Analytical Chemistry*, 24(1), 49-56. https://doi.org/ 10.1016/j.trac.2004.08.010.
- Rather, L. J., Akhter, S., Padder, R. A., Hassan, Q. P., Hussain, M., Khan, M. A., & Mohammad, F. (2017). Colorful and semi durable antioxidant finish of woolen yarn with tannin rich extract of Acacia nilotica natural dye. *Dyes and Pigments*, *139*, 812-819. <u>http://dx.doi.org/10.1016%2Fj.dyepig.2017.01.018</u>
- Kumar, J. K., & Sinha, A. K. (2004). Resurgence of natural colourants: a holistic view. *Natural product research*, 18(1), 59-84. https://doi.org/10.1080/1057563031000122112
- Mirjalili, M., Nazarpoor, K., & Karimi, L. (2011). Eco-friendly dyeing of wool using natural dye from weld as co-partner with synthetic dye. *Journal of Cleaner Production*, 19(9-10), 1045-1051. <u>https://doi.org/10.1016/j.jclepro.2011.02.001</u>
- Rather, L. J., Azam, M., Shabbir, M., Bukhari, M. N., Shahid, M., Khan, M. A., ... & Mohammad, F. (2016). Antimicrobial and fluorescence finishing of woolen yarn with Terminalia arjuna natural dye as an ecofriendly substitute to synthetic antibacterial agents. *Rsc Advances*, 6(45), 39080-39094. <u>https://doi.org/10.1039/C6RA02717B</u>
- 11. Gorjanc, M., Gorenšek, M., Jovančić, P., & Mozetič, M. (2013). *Multifunctional textiles—modification by plasma, dyeing and nanoparticles* (Vol. 1). chapter. <u>http://dx.doi.org/10.5772/53376</u>
- Mohammad, F. (2015). Natural colorants in the presence of anchors so-called mordants as promising coloring and antimicrobial agents for textile materials. ACS Sustainable Chemistry & Engineering, 3(10), 2361-2375. <u>https://doi.org/10.1021/acssuschemeng.5b00537</u>
- 13. Yusuf, M., Shahid, M., Khan, M. I., Khan, S. A., Khan, M. A., & Mohammad, F. (2015). Dyeing studies with henna and madder: A research on effect of tin (II)

chloride mordant. *Journal of Saudi Chemical Society*, 19(1), 64-72. https://doi.org/10.1016/j.jscs.2011.12.020

- 14. Gong, K., Rather, L. J., Zhou, Q., Wang, W., & Li, Q. (2020). Natural dyeing of merino wool fibers with Cinnamomum camphora leaves extract with mordants of biological origin: a greener approach of textile coloration. *The Journal of the Textile Institute*, 111(7), 1038-1046. <u>http://dx.doi.org/10.1080/00405000.2019.1698228</u>
- Nambela, L., Haule, L. V., & Mgani, Q. (2020). A review on source, chemistry, green synthesis and application of textile colorants. *Journal of Cleaner Production*, 246, 119036. <u>https://doi.org/10.1016/j.jclepro.2019.119036</u>
- 16. Samanta, A. K., & Agarwal, P. (2009). Application of natural dyes on textiles.
- 17. Baig, U., Khatri, A., Ali, S., Sanbhal, N., Ishaque, F., & Junejo, N. (2021). Ultrasound-assisted dyeing of cotton fabric with natural dye extracted from marigold flower. *The Journal of the Textile Institute*, *112*(5), 801-808. https://doi.org/10.1080/00405000.2020.1779907
- Menegazzo, M. A. B., Giacomini, F., & Barros, M. A. S. D. D. (2020). Study of wool dyeing with natural dye extracted from chamomile flowers. *Journal of natural fibers*, 17(2), 271-283. <u>http://dx.doi.org/10.1080/15440478.2018.1489333</u>
- 19. Vankar, P. S., & Shukla, D. (2011). Natural dyeing with anthocyanins from Hibiscus rosa sinensis flowers. *Journal of Applied Polymer Science*, *122*(5), 3361-3368. http://dx.doi.org/10.1002/app.34415
- 20. Blackburn, R. S. (2017). Natural dyes in madder (Rubia spp.) and their extraction and analysis in historical textiles. *Coloration Technology*, *133*(6), 449-462. <u>https://doi.org/10.1111/cote.12308</u>
- 21. Yusuf, M., Shahid, M., Khan, S. A., Khan, M. I., Islam, S. U., Mohammad, F., & Khan, M. A. (2013). Eco-dyeing of wool using aqueous extract of the roots of Indian madder (Rubia cordifolia) as natural dye. *Journal of Natural Fibers*, 10(1), 14-28. <u>https://doi.org/10.1080/15440478.2012.738026</u>
- 22. Adeel, S., Rehman, F. U., Rafi, S., Zia, K. M., & Zuber, M. (2019). Environmentally friendly plant-based natural dyes: extraction methodology and applications. *Plant and Human Health, Volume 2: Phytochemistry and Molecular Aspects*, 383-415. <u>http://dx.doi.org/10.1007/978-3-030-03344-6_17</u>
- Sicherer, S. H., & Sampson, H. A. (2014). Food allergy: epidemiology, pathogenesis, diagnosis, and treatment. Journal of Allergy and Clinical Immunology, 133(2), 291-307. <u>https://doi.org/10.1016/j.jaci.2013.11.020</u>
- McCann, D., Barrett, A., Cooper, A., Crumpler, D., Dalen, L., Grimshaw, K., ... & Stevenson, J. (2007). Food additives and hyperactive behaviour in 3-year-old and 8/9year-old children in the community: a randomised, double-blinded, placebo-controlled trial. The lancet, 370(9598), 1560-1567. <u>https://doi.org/10.1016/s0140-6736(07)61306-3</u>
- 25. International Agency for Research on Cancer. (1983). IARC monographs on the evaluation of the carcinogenic risk of chemicals to humans (Vol. 31). International Agency for Research on Cancer.
- 26. Gaitan, E. (1989). Inhibition of iodide transport by various anions in the thyroid of the rat: Kinetics and effects on iodide organification. Endocrinology, 124(6), 2960-2967.

- 27. Chengaiah, B., Rao, K. M., Kumar, K. M., Alagusundaram, M., & Chetty, C. M. (2010). Medicinal importance of natural dyes-a review. *International Journal of PharmTech Research*, 2(1), 144-154.
- 28. Melo, M. J. (2009). History of natural dyes in the ancient mediterranean world. *Handbook of natural colorants*, 1. http://dx.doi.org/10.1002/9780470744970.ch1
- 29. Geissler, S. (2009). Economic aspects of natural dyes. *Handbook of natural colorants*, 8, 367. <u>http://dx.doi.org/10.1002/9780470744970.ch21</u>
- 30. Křížová, H. (2015). Natural dyes: their past, present, future and sustainability. *Recent Developments in Fibrous Material Science. Prague: Kosmas Publishing*, 59-71. https://dspace.tul.cz/handle/15240/29724
- 31. Kadolph, S. (2008). Natural dyes: a traditional craft experiencing new attention. *Delta Kappa Gamma Bulletin*, 75(1), 14.
- 32. Taylor, G. W. (1986). Natural dyes in textile applications. *Review of Progress in Coloration and related topics*, 16(1), 53-61. <u>https://doi.org/10.1111/j.1478-4408.1986.tb03744.x</u>
- 33. Guesmi, A., Ladhari, N., Saidi, F., Maaref, H., & Sakli, F. (2013). Spectral characterization of wool fabric dyed with indicaxanthin natural dye: Study of the fluorescence property. *Industrial Crops and Products*, 46, 264-267. https://doi.org/10.1016/j.indcrop.2013.01.029
- 34. Hwang, E. K., & Lee, Y. H. (2008). Dyeing, fastness, and deodorizing properties of cotton, silk, and wool fabrics dyed with gardenia, coffee sludge, Cassia tora. L., and pomegranate extracts. *Fibers and Polymers*, 9(3), 334. https://doi.org/10.1007/s12221-008-0054-9
- 35. Specos, M. M., García, J. J., Tornesello, J., Marino, P., Vecchia, M. D., Tesoriero, M. D., & Hermida, L. G. (2010). Microencapsulated citronella oil for mosquito repellent finishing of cotton textiles. *Transactions of the Royal Society of Tropical Medicine and Hygiene*, 104(10), 653-658. <u>https://doi.org/10.1016/j.trstmh.2010.06.004</u>
- 36. Samanta, A. K., Konar, A., Chakraborti, S., & Datta, S. (2011). Dyeing of jute fabric with tesu extract: Part 1—Effects of different mordants and dyeing process variables.
- Lee, D. (2005). Plant pigments and their manipulation. Annual Plant Reviews Vol 12. Davies KM, ed. 2004. Oxford/Boca Raton: Blackwell Publishing/CRC Press, Boca Raton.£ 110 (hardback). 352 pp. <u>https://doi.org/10.1093%2Faob%2Fmci287</u>
- 38. Farooq, A., Ali, S., Abbas, N., Zahoor, N., & Ashraf, M. A. (2013). Optimization of extraction and dyeing parameters for natural dyeing of cotton fabric using marigold (Tagetes erecta). Asian Journal of Chemistry, 25(11), 5955. <u>http://dx.doi.org/10.14233/ajchem.2013.14202</u>
- Ganie, S. A., Ara, S., & Mehmood, M. A. (2017). Extraction, Application, Chemical Characterization of Natural Dye from Calendula Officinalis L. Int. J. Adv. Res. Sci. Eng, 6, 1357-1364.
- 40. Shanker, R., & Vankar, P. S. (2005). Dyeing with Celosia cristata flower on modified pretreated wool. *Colourage*, *52*(7), 53.
- 41. Shivaji, P. T., Rajaram, P. S., Singh, S., & Shyale, S. S. Acid-Base indicator property of Dye obtained from Gerbera jamesonii and Tagertes erecta.

- 42. Bekker-Nielsen, T. (2016). ANCIENT FISHING-A. Marzano Harvesting the Sea. The Exploitation of Marine Resources in the Roman Mediterranean. Pp. xvi+ 365, figs, ills, maps. Oxford: Oxford University Press, 2013. Cased,£ 80, US \$150. ISBN: 978-0-19-967562-3. *The Classical Review*, 66(1), 223-225. https://doi.org/10.1017/S0009840X15003054
- 43. Dapson, R. W. (2007). The history, chemistry and modes of action of carmine and related dyes. *Biotechnic & Histochemistry*, 82(4-5), 173-187. https://doi.org/10.1080/10520290701704188
- 44. Yuan, L., Han, A., Ye, M., Chen, X., Yao, L., & Ding, C. (2018). Synthesis and characterization of environmentally benign inorganic pigments with high NIR reflectance: lanthanum-doped BiFeO3. *Dyes and Pigments*, 148, 137-146. <u>https://doi.org/10.1016/j.dyepig.2017.09.008</u>
- 45. Tuli, H. S., Chaudhary, P., Beniwal, V., & Sharma, A. K. (2015). Microbial pigments as natural color sources: current trends and future perspectives. *Journal of food science and technology*, *52*, 4669-4678. <u>https://doi.org/10.1007/s13197-014-1601-6</u>
- 46. Ahmad, W. A., Wan Ahmad, W. Y., Zakaria, Z. A., Yusof, N. Z., Ahmad, W. A., Ahmad, W. Y. W., ... & Yusof, N. Z. (2012). *Application of bacterial pigments as colorant* (pp. 57-74). <u>http://dx.doi.org/10.1007/978-3-642-24520-6_4</u>
- 47. Agboyibor, C., Kong, W. B., Chen, D., Zhang, A. M., & Niu, S. Q. (2018). Monascus pigments production, composition, bioactivity and its application: A review. *Biocatalysis and Agricultural Biotechnology*, 16, 433-447. <u>https://doi.org/10.1016/j.bcab.2018.09.012</u>
- 48. Bancroft, E. (1814). *Experimental researches concerning the philosophy of permanent colours: and the best means of producing them, by dyeing, calico printing, &c* (Vol. 1). T. Dobson.
- 49. Perkin, A. G. (1918). *The natural organic colouring matters*. Longmans, Green and Company.
- 50. Ahmed, S., Ahmad, M., Swami, B. L., & Ikram, S. (2016). A review on plants extract mediated synthesis of silver nanoparticles for antimicrobial applications: a green expertise. Journal of advanced research, 7(1), 17-28. <u>http://dx.doi.org/10.1016/j.jare.2015.02.007</u>
- 51. Kanchana, R., Fernandes, A., Bhat, B., Budkule, S., Dessai, S., & Mohan, R. (2013). Dyeing of textiles with natural dyes-an eco-friendly approach. International Journal of ChemTech Research, 5(5), 2102-2109.
- 52. Nartey, F. D., Boadi, A., & Diamenu, S. K. (2020). Dyeing of cotton fabrics with natural dyes extracted from avocado, mango and neem leaves. Journal of Natural Fibers, 17(1), 10-20.
- 53. Kılıç, M., & Sağlam, İ. (2019). Investigation of the dyeing properties of cotton with natural dyes extracted from Ziziphus jujuba and Punica granatum. Textile Research Journal, 89(2), 76-84.
- 54. Samanta, A. K., & Konar, A. (2011). Dyeing of textiles with natural dyes. Natural dyes, 3(30-56). <u>http://dx.doi.org/10.5772/21341</u>

- 55. Singh, P., & Bhatti, M. S. (2016). Optimization of dyeing conditions for natural dyes extracted from apple and pomegranate peels. Journal of Textile Institute, 107(4), 426-432.
- 56. Kim, J. H., Jung, K. M., & Kim, J. Y. (2019). Color properties of fabrics dyed with onion skins according to extraction methods and mordants. Journal of the Korean Society of Clothing and Textiles, 43(1), 99-110.
- 57. Shivani, M., Prathibha, S., Sri, B. K., Ch, A. D., Kumar, N. S., Kumar, S. J., ... & Vijayaramu, D. (2020). Extraction of Natural Dye from and its Bougainvillea glabraApplications in Food Industries. *Indian Journal of Ecology*, 47(11), 207-11.
- 58. Campbell, S. M., Pearson, B., & Marble, S. C. (2019). Butterfly Pea (Clitoria ternatea) Flower Extract (BPFE) and Its Use as a pH-Dependent Natural Colorant:(ENH-1309/EP573, 4/2019). *EDIS*, 2019(2). <u>https://doi.org/10.32473/edis-ep573-2019</u>
- 59. Rane, N., & Patil, K. (2016). Isolation and Characterization by Infrared Spectroscopy of Extracted Dye from the Petals of Magnolia champaka. *Universal Journal of Environmental Research & Technology*, 6(3).
- 60. Nair, A., Kelkar, A., Kshirsagar, S., Harekar, A., Satardekar, K., Barve, S., & Kakodkar, S. (2018). Extraction of natural dye from waste flowers of Aster (Aster chinensis) and studying its potential application as pH indicator. *J Innovations Pharm Biol Sci*, *5*(4), 1-4.
- 61. Ramprasath, R., Kavi, G. G., & Rathi, T. S. (2017). Isolation of natural dyes from hibiscus Rosa sinensis and marigold flower and dyeing properties of the dyes on cotton cloth. *Journal of Applied Chemistry*, *10*(5), 74-79. DOI: 10.9790/5736-1005017479
- 62. Ali, S., Nisar, N., & Hussain, T. (2007). Dyeing properties of natural dyes extracted from eucalyptus. *Journal of the Textile Institute*, 98(6), 559-562. http://dx.doi.org/10.1080/00405000701556079
- 63. Daberao, A. M., Kolte, P. P., & Turukmane, R. N. (2016). Cotton dying with natural dye. *International Journal of Research and Scientific Innovation (IJRSI)*, *3*(3), 157-161.
- 64. Swamy, V. N., Gowda, K. N., & Sudhakar, R. (2016). Extraction and dyeing conditions of natural dye from flowers of Plumeria rubra L. on textiles and fastness properties.
- 65. Datta, D. B., Das, D., Sarkar, B., & Majumdar, A. (2023). Lantana camara flowers as a natural dye source for cotton fabrics. *Journal of Natural Fibers*, 20(1), 2159604. https://doi.org/10.1080/15440478.2022.2159604
- 66. Roriz, C. L., Heleno, S. A., Carocho, M., Rodrigues, P., Pinela, J., Dias, M. I., ... & Ferreira, I. C. (2020). Betacyanins from Gomphrena globosa L. flowers: Incorporation in cookies as natural colouring agents. *Food chemistry*, 329, 127178. <u>https://doi.org/10.1016/j.foodchem.2020.127178</u>
- 67. Adeel, S., Ahmad, S., Habib, N., Mia, R., & Ahmed, B. (2022). Coloring efficacy of Nyctanthes Arbortristis based yellow natural dye for surface-modified wool. *Industrial Crops and Products*, 188, 115571. <u>https://doi.org/10.1016/j.indcrop.2022.115571</u>

- 68. Adeyanju, O., Emmanuel, S. E., & Akomolafe, S. F. (2011). Extraction of indigo dye (powdered, form) from the leaf of Indigofera tinctoria. *Int. J. Phys. Sci*, *6*, 137-143.
- Ghurde, M. U., Padwad, M. M., Deshmukh, V. R., & Malode, S. N. (2016). Extraction of natural dye from Ixora coccinea (Linn.) flowers for cotton fabric colouration. *Int J Sci Res*, 5(1), 1272-1276. <u>https://doi.org/10.21275/v5i1.nov153003</u>
- 70. Anantha Rajeswari, K., & Giri, D. R. S. (2020). Extraction of natural dye from Nerium oleander Linn. flowers and evaluation of craft as ice sticks dyeing using different chemical mordants. *World Journal of Science and Research*, 5(1), 01-09.
- 71. Selvi, A. T., Aravindhan, R., Madhan, B., & Rao, J. R. (2013). Studies on the application of natural dye extract from Bixa orellana seeds for dyeing and finishing of leather. *Industrial crops and products*, 43, 84-86. http://dx.doi.org/10.1016/j.indcrop.2012.07.015
- 72. He, H., Wang, Y., Liu, J., Zhou, N., Zhao, Y., & Yu, Z. (2021). A natural dye extract from lotus seedpod for dyeability and functional property of tussah silk fabric. *Pigment & Resin Technology*, 50(6), 545-553. <u>http://dx.doi.org/10.1108/PRT-10-2020-0107</u>
- 73. Kanniappan, R. (2015). Assessment of dyeing properties and quality parameters of natural dye extracted from Lawsonia inermis. *European Journal of Experimental Biology*, 5(7), 62-70.
- 74. Singh, S., Maurya, I. C., Sharma, S., Kushwaha, S. P. S., Srivastava, P., & Bahadur, L. (2021). Application of new natural dyes extracted from Nasturtium flowers (Tropaeolum majus) as photosensitizer in dye-sensitized solar cells. *Optik*, 243, 167331. <u>https://doi.org/10.1016/j.ijleo.2021.167331</u>
- 75. Rosli, N., Sabani, N., Shahimin, M. M., Juhari, N., Shaari, S., Ahmad, M. F., & Zakaria, N. (2021, February). Dyes extracted from Hibiscus Sabdariffa flower and Pandannus amaryllifolius leaf as natural dye sensitizer by using an alcohol-based solvent. In *Journal of Physics: Conference Series* (Vol. 1755, No. 1, p. 012025). IOP Publishing.

https://ui.adsabs.harvard.edu/link_gateway/2021JPhCS1755a2025R/doi:10.1088/1742 -6596/1755/1/012025

- 76. Butera, D., Tesoriere, L., Di Gaudio, F., Bongiorno, A., Allegra, M., Pintaudi, A. M., ... & Livrea, M. A. (2002). Antioxidant activities of Sicilian prickly pear (Opuntia ficus indica) fruit extracts and reducing properties of its betalains: betanin and indicaxanthin. *Journal of agricultural and food chemistry*, 50(23), 6895-6901. <u>https://doi.org/10.1021/jf025696p</u>
- 77. Ganesan, P., & Karthik, T. (2017). Analysis of colour strength, colour fastness and antimicrobial properties of silk fabric dyed with natural dye from red prickly pear fruit. *The journal of the textile institute*, *108*(7), 1173-1179. https://doi.org/10.1080/00405000.2016.1222862
- 78. Kim, H., Bin, Y., Karthick, S. N., Hemalatha, K. V., Raj, C. J., Venkatesan, S., ... & Vijayakumar, G. (2013). Natural dye extracted from Rhododendron species flowers as a photosensitizer in dye sensitized solar cell. *Int. J. Electrochem. Sci*, *8*, 6734-6743.
- 79. Patil, D. B., Patil, K. N., Gaikwad, P. V., Patil, P. J., Shewale, U. L., & Bhamburdekar, S. B. (2016). Extraction of natural dye from rose flower for dyeing

cotton fabrics. International Journal for Innovative Research in Multidisciplinary Field, 2(8), 135-37.

- 80. Patel, R. (2019). Extraction of Natural Dye from Antirrhium majus' Sonnet orange Scarlet'(Snapdragon) and its Application of dyeing on Cotton fiber using Different Mortdants (Doctoral dissertation, Parul University). <u>http://ir.paruluniversity.ac.in:8080/xmlui/handle/123456789/9807</u>
- 81. Ijaz, M. (2020). Extraction and Application of Natural Dye from Gladiolus on Cotton and Cotton/Polyester Blend: Extraction of dye from Gladiolus. *Proceedings of the Pakistan Academy of Sciences: B. Life and Environmental Sciences*, 57(4), 51-57.
- Manicketh, T. J., Francis, M. S., & Joseph, G. (2022). Extraction of polygenetic natural dyes from Cordyline fruticosa & Mussaenda erythrophylla for textile substrates. *Natural Product Research*, *36*(15), 4040-4044. https://doi.org/10.1080/14786419.2021.1903893
- 83. Gopika, G., KUMAR, V. A., & Nagendra Prabhu, G. (2018). Extraction of natural dye from the flowers of Eichhornia crassipes. *Indian J. Sci. Res*, 20(1), 63-67.
- 84. Chandra, M. S., Thiripura, S., Senthil, K. R., & Thiyagarajan, A. (2012). Dyeing of Cotton with Natural Dye Obtained from Flower of Tecoma stans. *Universal Journal of Environmental Research & Technology*, 2(1).
- 85. Kiumarsi, A., Parvinzadeh Gashti, M., Salehi, P., & Dayeni, M. (2017). Extraction of dyes from Delphinium Zalil flowers and dyeing silk yarns. *The Journal of the Textile Institute*, 108(1), 66-70. <u>https://doi.org/10.1080/00405000.2016.1153865</u>
- 86. Verma, R., & Singh, V. K. (2021). Natural dyes: Properties, extraction, and their applications in textile coloration. In V. K. Singh, R. Verma, & S. K. Rath (Eds.), Biobased pigments and dyes (pp. 47-69).
- Tripathi, R., & Singh, S. P. (2018). Plant-derived natural dyes as safer and ecofriendly alternatives to synthetic dyes: A review. Journal of Cleaner Production, 172, 566-578. doi: 10.1016/j.jclepro.2017.10.293
- Arora J, Agarwal P, Gupta G. Rainbow of natural dyes on textiles using plants extracts: Sustainable and eco-friendly processes. Green and Sustainable Chemistry. 2017 Jan 26;7(1):35-47. <u>https://doi.org/10.4236/gsc.2017.71003</u>
- Elsahida K, Fauzi AM, Sailah I, Siregar IZ. Sustainable production of natural textile dyes industry. InIOP Conference Series: Earth and Environmental Science 2020 Apr 1 (Vol. 472, No. 1, p. 012036). IOP Publishing. <u>http://dx.doi.org/10.1088/1755-1315/472/1/012036</u>
- 90. Ismal Ö. Patterns from nature: contact printing. Journal of the TEXTILE Association. 2016 Jul;77(2):81-91.
- 91. Moussa A. Textile color formulation using linear programming based on Kubelka- Munk and Duncan theories. Color Research & Application. 2021 Oct;46(5):1046-56. <u>https://doi.org/10.1002/col.22626</u>
- 92. Rahman NA, Tajuddin R, Tumin SM. Optimization of natural dyeing using ultrasonic method and biomordant. International journal of chemical Engineering and applications. 2013 Jun 1;4(3):161. <u>http://dx.doi.org/10.18178/IJCEA</u>

- 93. Elnagar, K., Abou Elmaaty, T., & Raouf, S. (2014). Dyeing of polyester and polyamide synthetic fabrics with natural dyes using ecofriendly technique. *Journal of textiles*, 2014. <u>https://doi.org/10.1155/2014/363079</u>
- 94. Kasiri, M. B., & Safapour, S. (2014). Natural dyes and antimicrobials for green treatment of textiles. *Environmental chemistry letters*, 12(1), 1-13. <u>https://doi.org/10.1007/s10311-013-0426-2</u>
- 95. Heydari, S., & Haghayegh, G. H. (2014). Extraction and microextraction techniques for the determination of compounds from saffron. *Can Chem Trans*, 2, 221-247.
- 96. Saxena, S., & Raja, A. S. M. (2014). Natural dyes: sources, chemistry, application and sustainability issues. Roadmap to sustainable textiles and clothing: eco-friendly raw materials, technologies, and processing methods, 37-80. http://dx.doi.org/10.1007/978-981-287-065-0_2
- 97. Muthu, S. S. (2017). *Textiles and clothing sustainability* (pp. 1-137). Springer Singapore: Berlin, Germany.
- 98. Zayed, M., Bakr, M., & Ghazal, H. (2023). Recent developments in the utilization of polymer nanocomposites in textile applications. Journal of Textiles, Coloration and Polymer Science. <u>http://dx.doi.org/10.21608/jtcps.2023.193744.1172</u>
- 99. Samanta, P. (2020). A review on application of natural dyes on textile fabrics and its revival strategy. *Chemistry and technology of natural and synthetic dyes and pigments*, 1-25. <u>http://dx.doi.org/10.5772/intechopen.90038</u>
- 100. Helmy, H. M. (2020). Extraction approaches of natural dyes for textile coloration. *Journal of Textiles, Coloration and Polymer Science*, *17*(2), 65-76. https://doi.org/10.21608/jtcps.2020.30990.1037
- 101. Hong, I. K., Jeon, H., & Lee, S. B. (2015). Extraction of natural dye from Gardenia and chromaticity analysis according to chi parameter. Journal of Industrial and Engineering Chemistry, 24, 326-332. <u>http://dx.doi.org/10.1016/j.jiec.2014.10.004</u>
- 102. Ozkan, G., Bayramoglu, E., Arslan, N. P., & Bakan, F. (2019). Extraction of natural dyes using enzyme: A review. Biotechnology Reports, 22, e00324.
- 103. Karami, A., Ghorbani-Choghamarani, A., & Jafari, S. M. (2019). Ultrasonicassisted extraction of natural colorants from plants and algae: A review. Ultrasonics sonochemistry, 57, 235-249.
- 104. Miranda, J. M., López-Gómez, J. P., & Viuda-Martos, M. (2019). Supercritical fluid extraction of natural pigments from plant matrices: A review. Journal of CO2 utilization, 30, 69-78.
- 105. Singh, A., Verma, N., Gupta, M., & Upadhyay, M. K. (2017). Microwaveassisted extraction of natural dyes from flowers and their application in silk fabric dyeing. Journal of Cleaner Production, 166, 514-521.
- 106. García-Serna, E., Rubio-Rosas, E., Vargas-Rodriguez, Y., & Vargas-Hernández, Y. (2019). Natural dyes from plants and their extraction methods. In Green Chemistry for Dyes Removal from Waste Water (pp. 91-119). Springer, Cham.
- 107. Ali, H., Ali, M. F., & Muhammad, N. (2020). Sustainable natural dyeing of cotton fabric with Madder (Rubia tinctorum) using acid extraction method. Journal of Cleaner Production, 263, 121466. <u>https://doi.org/10.1016/j.jclepro.2020.121466</u>.

- 108. Santos, A. C., Nóbrega, J. A., & Nóbrega, M. M. (2021). Extraction of natural dyes from açaí (Euterpe oleracea) fruit and use in dyeing silk fibers. Industrial Crops and Products, 166, 113474.
- 109. Senthilkumar, S., Nagarajan, S., Kim, S. H., & Lee, K. J. (2021). Eco-friendly enzymatic-alkali pretreatment of corncob for natural dye extraction. Industrial Crops and Products, 162, 113252.
- 110. Sabikhi, L., Kumar, S., & Gupta, M. (2018). Enzymatic extraction of natural dyes from flowers and their application in silk fabric dyeing. Journal of Cleaner Production, 171, 511-519.
- 111. Khan, S. U., & Ahmad, N. (2016). Natural dyes: Sources, chemistry, application and sustainability issues. Springer International Publishing.
- 112. Jothi, D. (2008). Extraction of natural dyes from African marigold flower (Tagetes erecta L) for textile coloration. Autex Research Journal, 8(2), 49-53.
- 113. Khatri, A., Baranwal, V. K., & Sharma, R. (2017). Natural dyes and their application in textile industry: A review. Journal of Cleaner Production, 142, 463-476. <u>https://doi.org/10.1016/j.jclepro.2016.09.103</u>
- 114. Akhila, R., Nandini, M. G., & Shivakumar, M. (2019). Dyeing of natural fibers using chamomile flower extract: A green approach. International Journal of Recent Technology and Engineering, 8(2S3), 702-707. https://doi.org/10.35940/ijrte.B1192.0982S319
- 115. Pandey, A., Chakraborty, S., & Paul, P. (2020). Natural dyes for textile dyeing: A review. Journal of Cleaner Production, 257, 120399.
- 116. Maurya, S., & Srivastava, A. K. (2019). Natural food colorants: An overview. In Handbook of Natural Dyes and Pigments (pp. 335-348). Woodhead Publishing.
- 117. Padmini, G., & Manimegalai, G. (2013). Natural food colors and their health benefits. International Journal of Food and Nutritional Sciences, 2(1), 1-7.
- Gómez-Gómez, L., Rubio-Moraga, Á., Ahrazem, O., & Pérez-Camino, M. C. (2020). Crocins, the most important saffron pigments, as indicators of quality: Analytical methods and current state of knowledge. Critical Reviews in Food Science and Nutrition, 60(13), 2176-2193. <u>https://doi.org/10.1080/10408398.2019.1695923</u>
- Hosseinzadeh, H., & Nassiri-Asl, M. (2013). Avicenna's (Ibn Sina) the Canon of Medicine and saffron (Crocus sativus): A review. Phytotherapy Research, 27(4), 475-483. <u>https://doi.org/10.1002/ptr.4784</u>
- 120. Brudzyńska, P., Sionkowska, A., & Grisel, M. (2021). Plant-derived colorants for food, cosmetic and textile industries: A review. Materials, 14(13), 3484. https://doi.org/10.3390/ma14133484
- Jung, E., Lee, J., Baik, J., Jung, K., Lim, H., Kim, Y., ... & Kim, H. (2019).
 Beneficial effects of rose petal extract on skin aging. Journal of the Society of Cosmetic Scientists of Korea, 45(1), 39-46.
 https://doi.org/10.15230/SCSK.2019.45.1.39
- 122. Srivastava, J. K., Shankar, E., & Gupta, S. (2010). Chamomile: A herbal medicine of the past with a bright future. Molecular Medicine Reports, 3(6), 895-901. https://doi.org/10.3892%2Fmmr.2010.377

- 123. Adeel, S., Abrar, S., Kiran, S., Farooq, T., Gulzar, T., & Jamal, M. (2018). Sustainable application of natural dyes in cosmetic industry. Handbook of Renewable Materials for Coloration and Finishing; John Wiley & Sons, Inc.: Hoboken, NJ, USA, 189-211. <u>http://dx.doi.org/10.1002/9781119407850.ch10</u>
- 124. Amed, I., Balchandani, A., Berg, A., Hedrich, S., Poojara, S., & Rölkens, F. (2019). The state of fashion 2020: navigating uncertainty. McKinsey & Company. 자료검색일, 12(4).
- 125. Prabhu, K. H., & Bhute, A. S. (2012). Plant based natural dyes and mordants: A Review. Journal of Natural Product and Plant Resources, 2(6), 649-664.
- Rajendran, V., Selvakumar, R., Ravikumar, R., & Ramakrishnan, V. (2021). Dyeing and antimicrobial properties of natural dye extracted from marigold flower on cotton fabric. Journal of Natural Fibers, 18(2), 216-228. <u>https://doi.org/10.1080/15440478.2020.1789204</u>
- 127. Ghosh, P., Ray, P., Mandal, P. K., & Basak, S. (2021). Eco-friendly dyeing of jute fabric with natural dye extracted from hibiscus sabdariffa L. flowers: A study of dyeing performance and UV-protective properties. Journal of Natural Fibers, 18(2), 196-215. <u>https://doi.org/10.1080/15440478.2020.1789203</u>
- 128. Kumar, D., Yadav, S., Yadav, M., & Singh, S. (2020). Enzyme assisted natural dye extraction from flower petals: A green approach. Journal of Cleaner Production, 246, 119025.
- 129. Wizi, J., Wang, L., Hou, X., Tao, Y., Ma, B., & Yang, Y. (2018). Ultrasoundmicrowave assisted extraction of natural colorants from sorghum husk with different solvents. Industrial crops and products, 120, 203-213. DOI : 10.1016/j.indcrop.2018.04.068
- 130.Joshi, N. (2019). Natural dyes for textiles: present and future prospects.JournalofCleanerProduction,219,438-453.https://doi.org/10.1016/j.jclepro.2019.02.092
- 131. Duan, X., Wang, Y., Wang, Z., Sun, Y., Chen, C., & Liu, Y. (2019). Natural dyes from safflower for application in food packaging. Journal of Food Safety, 39(2), e12609. <u>https://doi.org/10.1111/jfs.12609</u>
- Singh, P., & Sharma, A. (2021). Natural dyeing of cotton with hibiscus rosasinensis linn flowers for cosmetic applications. Journal of Natural Fibers, 18(3), 404-414. <u>https://doi.org/10.1080/15440478.2020.1792769</u>
- 133. Singh, R., & Srivastava, S. (2015). Exploration of flower based natural dyes-a review. Research Journal of Recent Sciences, 4(IVC-2015).
- 134. Ghosh, S., Saha, S., & Bandyopadhyay, S. (2021). Natural dyes: An ecofriendly approach for textile dyeing. In S. Saha & S. Bandyopadhyay (Eds.), Handbook of Textile Coloration and Finishing (pp. 325-347). Woodhead Publishing. doi: 10.1016/B978-0-08-102726-7.00013-4
- Jain, R., & Vankar, P. S. (2017). Natural dyes and their applications in textile industry. In K. V. Raghavan & B. Mandal (Eds.), Biotechnology for sustainable textiles and fashion (pp. 63-81). Springer. <u>https://doi.org/10.1007/978-981-10-2663-3_4</u>

136. Kulshreshtha, N., & Kumari, A. (2020). Natural dyes: An overview. In V. K. Gupta, A. Kumar, & M. B. G. Jun (Eds.), Green chemistry and sustainable technology: Perspectives and applications (pp. 311-331). Springer. https://doi.org/10.1007/978-3-030-46534-7_12