

### Sonali Santosh Kadam

drsonalisantosh0807@gmail.com

R.P.Gogate And R.V.Jogalekar College, Ratnagiri, Maharashtra, India

Article History: Received: 03.04.2023	<b>Revised:</b> 25.04.2023	Accepted: 15.05.2023

#### Abstract

Under alkaline conditions sugars with potentially free aldehyde or ketone groups, reduces metal ions, so are known as reducing sugars. The physiological stress affects the reducing sugars in many plants. The physiological parameters shows that the crop plants respond to the saline, pre sowing and drought stress. The present study deals with the effect of physical stresses on reducing sugar in *Eleusine coracana*. The amount of reducing sugar fluctuates with the stress but crop maintains balance in reducing sugar content compared to their control, Crop shows better results under drought conditions than for other stress. There is 25-40% increase in reducing sugar is observed under 2- and 4-days drought while under presowing salt stress, in Dapoli 3, under 8mM and 30mM ,10-12 % decrease in reducing sugar is observed. The observations are conformed by analysis of variance (ANOVA), a biostatistical analysis.

**Key words:** - Physiological, Biostatistical, saline stress, pre sowing salt stress and drought stress, Analysis of variance (ANOVA).

### Introduction

The World Bank Organizations indicates about 60% of land under cultivation. Most of the area remains uncultivated due to many reasons such as due to scarcity of water, salinity or barren conditions. Under alkaline conditions, metal ions get reduced by sugars with potentially free aldehyde or ketone groups hence the sugars are called reducing sugars.

Due to lack of proper irrigation practices, vast land remains uncultivated. Salinity is a major constraint to agriculture crop production in many parts of the world. Ackerson R.C (1981), when worked on osmoregulation in Cotton in response to water stress leaf carbohydrate status in relation to osmatic adjustment, observed increase in leaf carbohydrates to help in osmotic adjustment during water stress in cotton. According to Karadge B. A and Chavan P.D (1983), soluble sugar seems to play some role in the osmotic adjustment of Sesbania grandiflora, a salt tolerant legume. Nascimento WM (2003), noted down development and improvement in germination seed and seedling in Muskmelon when seed priming with PEG or KNO3 at low temperature. While Demir I, Mavi K (2004), studied the effect of priming on seedling emergence of differentially matured watermelon (Citrullus lanatus) seeds to observe improved germination and seedling growth of the seeds under salinity compared to non-primed seeds.

These aspects are taken into considerations and the varieties viz. Dapoli-3 and HR-374 were grown in pot culture and artificial water and salt stress conditions were created. Also the seeds are treated with presowing salt treatment to study reducing sugar content under stress.

## MATERIAL AND METHOD

### **Estimation of reducing sugars**

The reducing sugars were estimated by the method of Folin and Wu (1927). Reducing sugars were quantified by calibrating with standard graph using standard glucose.

## Pot culture

Crops of Dapoli-3 and HR-374 were raised in pots giving salt stress of 8mM, 30mM, 80mM, 150mM and water stress of 2days, 4days, 6days, 8days.By giving salt presowing seed treatment, both the cultivars were grown in corresponding increasing salt concentrations and carbohydrates were analysed.

### **Biostatistical analysis**

Three way ANOVA showing variation reducing sugar between, crops, treatment stress, concentration/ days of stress been applied. The data were statistically analysed using SPSS version 25 and the means were compared by Duncun's post hoc test (p < 0.05).

## **RESULTS AND DISCUSSIONS**

# Reducing Sugars at increasing drought conditions

Carbohydrates are the main assimilatory products in crop plants. Water stress reduces the photosynthetic efficiency in the plants. Reducing sugars were crop estimated from the leaves of plants growing under normal and water stress conditions. The amount of reducing sugars increased in leaves of plants, which were subjected to water stress for a short duration of two days. This increase was significant in Dapoli-3 variety; the increase was almost three folds while in HR-374 it was nearly one and a half fold. After 8 days of water stress, Dapoli-3 showed a decrease in reducing sugar level by 50 % and in HR-374, the level fell by 40 % (figure 1).

Ackerson (1981) found that increase in leaf carbohydrates that helps in osmotic adjustment during water stress in cotton. While Ford Clive W and Wilson John R (1981), observed accumulation of reducing sugars in water stressed leaves of *Panicum maximum* and considered that contribution of carbohydrate to the osmotic adjustment is relatively small to the accumulation of solutes.

# Effect of Increasing Salt Stress on Reducing Sugars

The amount of reducing sugars present in the leaves of Dapoli-3 and HR-374 is depicted in figure2. When the plants were irrigated with low concentration of salts viz. 8 and 30mM there was a significant increase in the content of reducing sugars in the leaves of these plants indicating that they have capability to tolerate low concentration of salts. However, as the concentration of slats increased the levels of sugar decreased by 24 % in HR-374 but in Dapoli-3 the amount of reducing sugar were comparable to those of control plants of the same cultivar(Fig 2).

Thakur M. and Sharma AD (2005), worked on sorghum seeds and observed that the stress causes a decrease in starch content and an increase in sugar content. Besma Ben Dkhil and Mounir Denden (2010) reported their studies about Abelmoschus esculentus L under salt stress conditions as "The amount of total soluble sugar/embryonic axes free weight increase rapidly answering to the increasing concentrations of NaCl". Fariba Amini and Ali Akbar Ehsanpour (2005) revealed that reduced sugars of stem & leaf in Lycopersicon esculentum cultivars decreased when plants exposed to salt stress. While Nigwekar A. S (1988), reported higher accumulation of reducing sugars in root while decrease in the level of starch content at the higher salinity in Dolichos biflorus.

# Effect of Presowing Salt Stress on Reducing Sugars

Results obtained are depicted in **figure 3**. There was increase in the reducing sugar content of Dapoli-3 cultivar but HR- 374 showed 38 % decrease in the reducing sugar content at 8 mM concentration of NaCl. At 150mM i.e. high salt concentration, the reducing sugars decreased in both the cultivars but the decrease in HR 374 cultivar was by 74 %(Fig 3).

Rozbeh Farhoudi, *et.al.*,(2011), reported that Seed priming increased antioxidant enzyme activity, soluble carbohydrate and proline content. Zhang, Y.Y.*et.al.*, (2006), Exogenous application of NO as presowing treatment to maize seeds resulted in enhanced salt tolerance ability of maize seedlings. "Wheat straw, pretreated with ozone and stated that the concentration of reducing sugars was increased by 3, 59-5, 22 mg g–1 dry compared with that of reducing sugars in not pretreated straw" Kristína Gerulova, Lenka Blinova, (2011).

investigation, In the present decrease in the level of carbohydrate contents under higher salt stress condition is a common feature for both the cultivars, grown under higher salt stress condition. However, total carbohydrate content in Dapoli-3 variety was lower than HR-374 indicating slightly higher salt tolerance ability. The studies in plant physiology are been confirmed by biostatical also of Analysis of Variance application (ANOVA).

Crops	Concentration	Salt stress	Pre sowing salt treated salt stress	Water stress	
Dapoli-3	Control	4.2107±0.06	4.1917±0.140	Control	1.7493±0.119
	8 mM	3.8067 ±0.057	3.4677 ±0.118	2 Days	5.4090 ±0.173
	30 mM	3.6797±0.115	3.2533±0.230	4 Days	5.7763±0.117
	80 mM	1.4103±0.230	1.5993±0.230	6 Days	4.3260±0.173
	150 mM	1.8453±0.116	1.8323±0.117	8 Days	2.8187±0.115
	Control	2.8227±0.057	1.8607±0.118	Control	2.7893±0.125
HR 374	8 mM	2.2157 ±0.115	3.4187 ±0.119	2 Days	4.3733 ±0.230
	30 mM	3.8590±0.173	3.1927±0.288	4 Days	2.1427±0.115
	80 mM	2.2217±0.288	1.5593±0.230	6 Days	5.2007±0.288
	150 mM	1.7833±0.113	1.7713±0.112	8 Days	1.8310±0.100

 Table Effect of different stress on Reducing Sugar levels of two types of crops

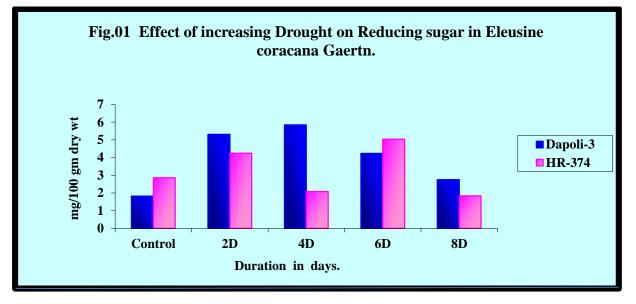
Each value is the mean and SD of three replicate measurements.

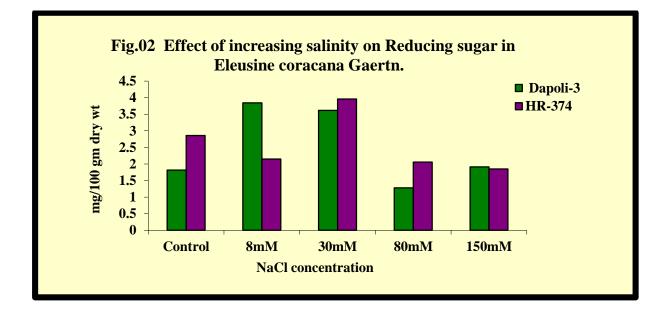
# Three way ANOVA showing variation reducing sugar between, crops, treatment stress, concentration/ days of stress

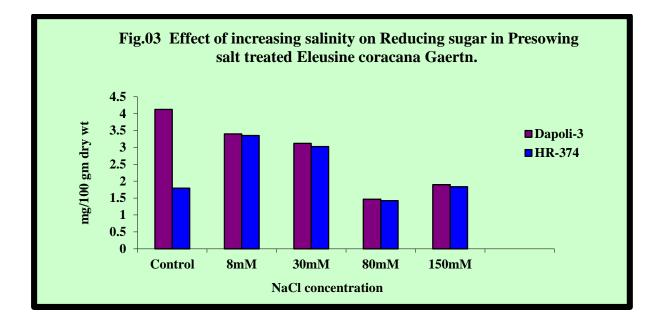
Source	df	F	P value
Crops	1	129.487	.000
Treatment Stress	2	408.422	.000
Concentration	4	381.990	.000
Crops * Treatment Stress	2	47.144	.000

Crops * Concentration	4	74.464	.000
Treatment stress * Concentration	8	144.247	.000
Crops * Treatment stress * Concentration	8	116.507	.000

**Inference**: Reducing sugar level is significantly affected by different stress levels, on two types of crops. There was a significant interaction effect noticed among the crops and different levels of Treatment stress (F = 116.507, P<0.05)







### REFERENCES

- Ackerson R.C (1981), Osmoregulation in Cotton in Response to water stress leaf carbohydrate status in relation to osmatic adjustment. Plant Physio., 67(3):489 493.
- Awang Y. B, Atherton J. G, Taylor A. J (1993), Salinity effects on Strawbery plants grown in rockwool.I. Growth and leaf water relatios. J HorticSci 68 (5): 767 774.
- Besma Ben Dkhil and Mounir Denden (2010), Salt stress induced changes in germination, sugars, starch and enzyme of carbohydrate metabolism in *Abelmoschus esculentus* L. (Moench.) seeds, African Journal of Agricultural Research Vol. 5(12), pp. 1412-1418, 18, ISSN 1991-637X ©2010 Academic Journals.
- Demir I, Mavi K (2004), The effect of priming on seedling emergence of differentially matured watermelon (*Citrullus lanatus*) seeds. Sci. Hort., 102: 467-473.
- Fariba Amini and Ali Akbar Ehsanpour (2005), Soluble Proteins, Proline, Carbohydrates and Na+/K+ Changes in Two Tomato (*Lycopersicon esculentum* Mill.) Cultivars under in vitro Salt Stress, American Journal of

Biochemistry and Biotechnology 1 (4): 212-216, 2005 ISSN 1553-3468 © 2005 Science Publications

- Ford Clive W and Wilson John R (1981), Changes in level of solutes during osmotic adjustment of water stress in leaves of four Tropical Pasture Species, Aust. J. Plant Physiol., 8(1): 72 92.
- Greger M and Bertell G (1992), Effects of Ca and Cd on the carbohydrate metabolism in Sugar Beet (Beta vulgaris). J. Expt. Bot., 43 (247): 167 173.
- Karadge B. A and Chavan P.D (1983), Physiological studies in salinity tolerance of *Sesbania aculeate* Poir.Biol Plant 25: 412-418.
- Kristína Gerulova, Lenka Blinova, (2011), Ozone pretreatment of wheat straw and its effect on reducing sugars in Hydrolyzate. Faculty of materials science and technology in Trnava Slovak University of Technology in Bratislava.
- Lugo I. B and Leopold A. C (1992), Changes in soluble carbohydrates during seed storage. Plant Physiol 98: 1207 1210.

Nascimento WM (2003), Muskmelon seed

germination and seedling development. Response to seed priming. Sci. Agric., 60: 71-75.

- Nigwekar A. S (1988), Physiological studies in Horse gram (Dilichos biflorus L.) Ph.D. thesis, Shivaji University, Kolhapur, India.
- Rozbeh Farhoudi, Saeed Saeedipour and Delfie Mohammadreza(2011), The effect of NaCl seed priming on salt tolerance, antioxidant enzyme activity, proline and carbohydrate accumulation of Muskmelon (*Cucumis melo* L.) under saline condition. African Journal of Agricultural Research Vol. 6(6), pp. 1363-1370, ISSN 1991- 637X ©2011 Academic Journals

Thakur M, Sharma AD (2005), Salt stress

and phytohormone (ABA)-induced changes in germination, sugars and enzymes of carbohydrate metabolism in Sorghum bicolor (L.)

- Voronin P.Yu., Maevskaya S.N., and Nikolaeva M.K.(2019) Physiological and molecular responses of maize (*Zea mays* L.) plants to drought and rehydration, PHOTOSYNTHETICA 57 (3): 850-856, 2019 Moench seeds. J.Agric. Soc. Sci., 1: 89-93. DOI:10.32615/ps.2019.101
- Zhang, Y.Y., L.L. Wang, Y.L. Liu, Q. Zhang, Q.P. Wei and W.H. Zhang. (2006), Nitric oxide enhances salt tolerance in maize seedlings through increasing activities of proton-pump and Na+/H+ antiport in the tonoplast. Planta, 224: 545-555.