

Effect of layered inoculums on anaerobic reactor in generation of gas from organic Solid waste

Mr. R.Balamurugan^{1,} ¹Research Scholar, Department of civil Engineering, Annamalai University, Chidambaram, TamilNadu, India. <u>balacivil1616@gmail.com</u>

+ 91 9940875862

Dr.S.Sankaran², ²Associate Professor, Department of civil Engineering, University college of Engineering, Panrutti, TamilNadu, India.

<u>ersansme@yahoo.co.in</u>

Abstract-Solid waste Management is one of the serious issues looked by developed nations everywhere on the world. To control the solid waste to be inappropriate removal, the initial step is to do squander portrayal contemplates. In this paper, it is accounted for the after effects of a waste portrayal study were carried out in Sirkali, Mayiladuthurai district, TamilNadu. It was tracked down that the sirkali zone produces 1.2 Metric ton of strong squanders each day, more than 48 % of these squanders are recyclable. The innovation of anaerobic assimilation of natural strong squanders is utilized in numerous conditions without oxygen. In this paper, an endeavour has been made to give an extensive audit of the treatment advances to digest the MSW using anaerobic reactor with two different inoculums. The OSW is mixed with different inoculums such as cow dung, Sheep Manure, Pig Manure and sewage sludge. I tried with different ratios with different inoculums in layer filling for find out the better gas generation rate and volume reduction. The methane substance of the biogas made from the reactors was in the extent of 45–60% in control reactor and that for RC(100% OSW), R1 (90% OSW + 10% inoculums), R2 (80% OSW + 20% inoculums), R3 (70% OSW + 30% inoculums) were 58-63%, 63-77%, 65-78% & 61-68% respectively. Around the completion of the 21days handling of about 243 ml/g VS biogas was made. Unusual solid degradation was 39.50%, 43.75%, 48.51% and 54.55% were achieved during the digestion in Bench scale reactors RC, R1, R2, R3 respectively. The best Ratio of inoculums was found to be CD and SM to be added in layers with OSW to be digested in AD process in Main reactor and found the cumulative gas collection of 3819 ml/g VS and variation in P^H for 75 of retention time.

Keywords—inoculums; methane; biogas; anaerobic digestion; Cow dung: Sheep dung: Pig manure; sewage sludge etc.

Section A-Research paper

I. INTRODUCTION

The effective management of waste is an essential function for every society to have. However, before we get into the procedure itself, let's talk about the controlled solid waste itself. By "solid waste," we mean the wide range of substances produced by both human and animal activity that are ultimately deemed to be unusable and hence wasted. Waste products from businesses, homes, and other institutions in a specific area can be disposed of in a number of ways. Therefore, landfills are often categorised as sanitary, municipal, construction and demolition, or industrial waste sites. You can sort trash into different bins depending on the type of material it is made of: plastic, paper, glass, metal, and organic materials. Wastes can be sorted depending on their potential toxicity or other hazards, such as whether they are radioactive, flammable, infectious, toxic, or non-toxic. It's possible to classify trash based on where it came from, classifying it as either building debris, demolition debris, household trash, or commercial trash.Solid waste should be treated systematically to maintain environmental best practises, irrespective of its origin, characterization, or potential for hazard. It is essential to incorporate solid waste management into environmental planning as it is a key component of environmental hygiene.

With energy one of the most essential aspects that could contribute to the development of countries around the world, the motto of the previous half century has been "waste to energy," especially considering the fall in fossil fuel energy output over the last few decades. A full depletion of this source of energy in the coming decades may be the result of excessive consumption.

The population of the Earth has been rising steadily over the past fifty years, as is now generally accepted. The quantity of garbage people throw away and the amount of energy they use each day are both on the rise. As a result of the energy-from-waste mantra, scientists have proposed answers to two issues. The first is related to the environment, and the second deals with energy. They considered processing various sorts of human-produced waste as a raw material to produce energy that could be used by humans, thereby resolving the energy crisis.

It's important to note that the worldwide population's domestic waste accounts for 60% of organic matter [1]. Anaerobic digestion (AD) seems to be a sustainable and cost-effective method for treating food waste. Microorganisms degrade organic materials (substrate) anaerobically, typically producing biogas, methane and carbon dioxide (CO2) (60% 40%, respectively) and anaerobic digestate. Most of the people agree that maximum and consistent CH4 generation is the best possible outcome of the AD process. It is carried out by four microbial broad categories (hydrolysers, acidogens, acetogens, and methanogens) through several metabolic pathways, involving both sequential and parallel reactions. In addition to biological complexity, factors such as bioreactor configuration, process conditions, and feedstock type all contribute to the success or failure of AD processes as characterised by methanogenesis, inhibition, and system acidification. For instance, two-stage digester topologies have been shown in several studies to increase methane yield and conversion efficiency compared to single stage systems. Gas production from biogas in the subsequent phase. The first step is to optimise the AD process's performance in batch studies, regardless of whether it is a single-stage (traditional) or two-stage design. Predicting process performance and identifying likely sources of inhibition are greatly aided by the data uncovered by these kinds of investigations Furthermore, such research would aid in a) determining the rate of degradation of macromolecules (carbohydrates, proteins, lipids, and fibres), which can provide guidance for optimising feedstock properties to maximise volumetric yields and developing process configurations for the degradation of resistant materials, and b) understanding the maximum volumetric bio - gas yields to determine the capacity of downstream units such as gas holders, scrubbers, and generators[2].Gases such as methane and carbon dioxide are the primary elements of biogas, with the methane percentage representing the energy resource. In spite of these, biogas could also contain trace amounts of compounds containing Sulphur (H2S, mercaptans, sulphides, etc.), compounds containing silicon (siloxanes, silanes), ammonia, halogenated compounds, and other organic compounds (VOCs). Furthermore, biogas is substantially wetter than natural gas, being saturated with moisture at the temperature of the anaerobic digester (35°C for

mesophilic digesters, > 50°C for thermophilic digesters) or the temperature of the downstream processes (e.g., a gas transfer line exposed to the ambient air after the digester). This article aims to provide an overview of the biogas compositions that can be anticipated from agricultural biogas and the organic part of municipal solid waste. This is, as far as we are aware, the first release of collected data on the trace chemicals from these biogas sources. On the concentration of mercaptans, organic Sulphur compounds, and terpenes in particular, only limited data is known. Despite the fact that these pollutants are typically present in small amounts and do not necessitate removal for conventional biogas engine applications (on account of the larger tolerance limits), knowing their presence is crucial for fuel cell applications, which have considerably lower permissible limits and require gas cleaning units to be constructed with all potentially damaging contaminants in mind[3]. Incredibly successful inhibitory control in high solids digestion has been achieved by adjusting two process parameters: the inoculum to substrate ratio (I:S) and the moisture level of the digester. While reducing the bacteria's capacity to treat incoming waste, increasing the inoculum at the start of the batch reactor is some of the most predominant techniques in industry for preventing volatility in usually dry batch AD. Increased anaerobic microbial communities, including methanogens, and better interaction with the organic substrate reduces volatile fatty acid (VFA) build up, accelerates kinetics, and boosts community resistance to inhibitor peak concentrations. When the I:S ratio is lowered from 2:1 to 1:2, the pH of the digested kitchen waste drops from 7 to 5.5, and the methane output drops by a factor of ten. For extremely dry batch AD of MSW, many values have been published in the literature as acceptable I:S ratios; some studies have suggested ratios between 1:1.5 and 1:2.5, while others have found reductions in methane production if the inoculum quantity was dropped to an I:S ratio of 1:4. There remains an insufficient understanding about the proper ratios, which are very dependent on the type of feedstock and the operating conditions of the digester. More research is needed to find the best ratios to avoid inhibitory activity and improve kinetics and production when OFMSW is used as a substrate [4].Gardens, parks, homes, eateries, shops, and the food industry all contribute to what is known as OFMSW, a biodegradable trash collected by local governments. Typically, they contain a variety of materials, including food, garden trash, mixed papers, newspapers, wood, and cardboard. However, the categorization and features of OFMSW vary greatly and depend on a variety of criteria for each country. There were 16 separate fractional components of OFMSW, including things like fruit and vegetable peels, bread, meat and fish, snacks and sweets, dairy, tea bags and coffee granules, cereals, and other leftover items, as reported by earlier studies. Eggshell, bio bags, and bones are non-biodegradable waste that harm AD and are considered physical contaminants [5]. Magnetite, hematite, charcoal, granulated activated carbon (GAC), carbon cloth, and carbon nanotubes are only some of the metal and carbon-based materials utilised as conductive agents to boost methane generation. Conductive materials may replace or augment pili as the electrical connection between microbial species. Pure and blended cultures can support DIET, however the majority of these tests were conducted using readily biodegradable substrates including glucose, fatty acids, and alcohols. In a few instances, the DIET has also been directly observed in the use of mixed cultures and complex organics, such as waste sludge, dog food, wastewater, and pig dung. Despite its widespread use, anaerobic treatment of swine effluents as a treatment connected to biogas production has low methane productivity and low efficiency in removing organic pollutants. Attempts to improve the anaerobic digestion procedure include pretreatment techniques (electrical, thermal, biological, and oxidative), supplement additives (mineral nutrients, metal-oxide nanoparticles, co-substrates, and enzymes), and DIET acceleration. The inclusion of graphene oxides to swine dung digestion did not raise methane generation; in fact, it decreased it, but it boosted propionate decomposition. In contrast, Fe2O3 and magnetite boosted methane generation during swine dung breakdown. In addition, the presence of GAC increased the dry biogas production of swine excrement by boosting the volumetric biogas rate of production. However, the methane generation with carbon materials employing the solid and liquid components of swine effluents had not been tested [6]. Future applications of anaerobic digestion technology for

environmental and agricultural sustainability are substantial since it represents a practical and effective waste-stabilization approach to convert undiluted solid bio-waste into sustainable energy and nutrient-rich organic fertilizer. However, the implementation of this technique is limited, particularly in poor nations, due to the absence of suitable treatment system configurations and primarily due to the lengthier time necessary for the bio stabilization of waste. Any reactor design and operational criterion selection depends on the characteristics of the feedstock, financial factors, etc. This paper discusses the experimental research conducted using a laboratory-scale plant to produce biogas from municipal solid waste. This study aimed to determine the best conditions for biogas production from the methanogenesis of MSW using diverse inoculums from various sources, such as cow dung slurry and sewage sludge. The pH, alkalinity, and chemical oxygen demand of the substrates were measured after anaerobic treatment for biogas production. The investigation of these factors will assist us in establishing a biogas system with readily available substrates and utilizing a variety of food waste types for biogas generation.[7].

The experiments were performed in a 1.3-liter capacity batch-scale laboratory reactor (an acrylic bottle). The acrylic sheet reactor had a bottom sampling outlet for easy inspection. Rubber stoppers with glass tubes for venting gases and adjusting the pH was used to close the bottles. A constant 1 L was used as the reactor's effective volume. We used the water displacement method to check on the reactors' biogas output every day. Its gas output was proportional to the relative to the quantity of water it displaced from the bottle. All of the reactors were run at ambient temperature. Two distinct inoculum sources-untreated sludge from the sugar industry and sludge from the dairy industrywere used in an anaerobic setting. About 10%, 20%, and 30% of the working volume (Weight) of substrate should be inoculum for fermentation of organic wastes. A sample of the inoculum was taken and stored at 4 degrees Celsius to preserve the live microorganisms necessary for the anaerobic digestion process. The bio rector got a diet of fresh organic MSW. Household garbage, as well as garbage from local grocery stores and fruit and vegetable markets, make up the bulk of the organic material that makes up municipal solid waste. Once the trash was sorted and shredded, it was mixed several times in the lab and stored at 4 degrees Celsius until it was ready to be used. Untreated Sugar industry feed stock was loaded into all reactors. Total solid concentration was achieved by adding waste sludge and untreated waste sludge from a milk and dairy products factory [8].

The objectives of this paper was to find the best conditions for biogas from anaerobic fermentation of Organic solid waste (OSW) using inoculums derived from pig manure and sewage sludge. The materials were treated anaerobically for biogas production, and pH, alkalinity, and compound oxygen demand were measured. The research of these boundaries will help us create a biogas framework with available substrate and employ various types of available food waste for biogas production.

II. MATERIALS AND METHODS

Municipal solid waste is a waste sort comprising of regular things like food squander, waste disposal, market removal, yard squander, plastic compartments and different strong waste from private. Generally biodegradable and non-biodegradable is gathered independently and overseen independently civil strong waste doesn't comprise mechanical waste, farming waste, clinical waste, radioactive waste or sewage muck.

In this study of the literature, the inoculum was fresh cow dung, sheep manure, pig manure and sewage sludge, which has all the microbes needed for the anaerobic digestion process. The inoculum used to have a p^{H} of 6.5%, total solids of 25.2%, and volatile solids of 85.9%. About 30percent of total of the working volume of the acetogenesis fermentation of the organic waste is made up of the inoculum. The inoculum was taken from a farm nearby and stored at 4 °C until it was needed.[9]

The trials were continued Bench Scale research facility reactor (acrylic bottle) with absolute limit of 1.3 L. The reactor was made of acrylic sheet with base testing outlet. The jugs were shut by elastic plugs furnished with rubber tubes for gas evacuation and for changing the p^{H} . The compelling volume of the reactor was kept up at 1 L. Biogas creation from the reactors was observed every day

by water displacement method. The volume of water uprooted from the container was identical to the volume of gas created. The reactors were worked at room temperature.

The examination had been done with the Combination of different inoculums source like cow dung, sheep manure, and pig excrement and sewage sludge. The level of inoculum for acidogenic maturation of the natural squanders is roughly 10%, 20%, and 30% of the working volume of substrate. The inoculum was gathered and kept at 4°C until utilized, which contains every one of the necessary microorganisms fundamental for anaerobic absorption measure.

New natural OSW were utilized as feed to the bio minister. The natural OSW comprises of food squander, organic product squander, vegetable waste from close by vegetable market and house hold. The squanders were arranged and destroyed, at that point blended a few times in lab and kept at 4°C until utilized. All reactors were stacked with crude feed stock and vaccinated with cow dung, sheep manure, pig fertilizer slurry and Sewage muck each independently. Water was added to get the ideal all out strong fixation.



Fig 01-Different inoculum with OSW

The study is programmed to evaluate the mesophilic digestion of OSW at three different initial inoculums concentrations and one control (without inoculums). The substrate concentration was expressed as weight of solids/total volume of solids plus water, assuming that the density of the solids is approximately equal to the density of water. Four bench scale reactors were operated at a volume of 1.3 L and 1 L effective volume at continuous condition with different inoculums concentrations of 0%, 10%, 20%, 30% of weight solids respectively. All the reactors were fed with municipal organic garbage, cow dung, sheep manure, pig manure & sewage sludge (inoculum), used as the starter in the reactors. Similarly for sewage sludge is an inoculums. Liquid samples were drawn from each reactor periodically and analyzed for pH, volatile fatty acids, alkalinity chemical oxygen demand (COD) and ammonia nitrogen. The pH was measured every day and it was maintained in the range of 6.8 to7.2 using 6N-Sodium Hydroxide solution as which is the optimum range for methanogens growth. Daily biogas production was measured by water displacement method. The substrate was mixed once each day, at the time of the gas measurement, to maintain intimate contact between the microorganisms and the substrate. All the manipulations were conducted under sterile conditions and experiments were carried out in triplicate. Different Inoculums are shown in fig 01. Bench scale reactor used in this study is shown in Fig.02.





Fig 02-Different inoculums like SM, CD, PM and OSW



Fig 03- Bench scale Reactor Bottle

The reactors having 1) wide slot at the top which is used to feed the materials into reactor for digestion. The slot is closed by its cap and make sure it air tight, after complete the entire digestion process the sludge is removed by the same slot. 2) A tiny slot which can be open and close anytime and it is used to inject water into the reactor. To maintain optimum temperature within the reactor, water is used to reduce the temperature. 3) Tube connected at the top of the reactor which transmits

Fable.1 Characteristics of Substrate – sirkali Town Municipal Solid Waste		
Sl. No	Parameters	Value / weight fraction (%)
1	Moisture (%)	65.3
2	Ph	5.9
3	Total Solids (%)	20
4	Total volatile solids (%)*	86
5	Ash content (%)*	12.4
6	Total Organic carbon (%)*	19.8
7	Total Nitrogen (%)	1.02
8	Chemical oxygen demand(ppm)	2454
	* indicates wt % in total solids	

the biogas from reactor to storage chamber. 4) A slot at the bottom of the reactor which is used to insert thermometer and Ph. Meter to take reading at regular intervals,5) Blower is connected to another tube which is connected at top. Every day, the amounts of gases and what they were made of were measured. At the end of each batch, when the gas stopped coming out, the vials were opened and samples were taken to measure the pH, volatile fatty acids (VFAs), and ammonia. During the next step of the new batch culture, some of what was in the vials was taken out, and the same amount of substrates was put back in.

This process, also called "batch culture," was done four times over the course of 8 batches. The OSW is pour into bottle with different inoculums like CD, SM, PM, SS for a duration of 21 days with different condition and different ratios. We took samples of fermentation (about 0.3 g of wet weight) and put them in a 2-mL plastic tube with 1.2 mL of deionized water. The suspensions were turned at rpm for 15 minutes at 4 °C, and the clear supernatants were used to measure pH, ammonia, and volatile fatty acids (VFAs).[10]

Based on many trails made with bench scale reactors with different inoculums with different ratios like 0%, 10%, 20%, 30%. Based on the results obtained I have chosen the optimum batch of OSW with CD & SM as inoculum and the same has to be placed in main reactor which is made up of fiber reinforced having a working volume of 0.15m³. So the Substrate volume of 35.21kg and Inoculum volume of 15.1 kg is poured into the main reactor in layers and observe the pH and temperature for a period of 75 days and Daily gas production is measured with water distillation method.



Fig 04-Main Reactor

III. RESULTS ANDDISCUSSION

A. SUBSTRATE CHARACTERISTICS AND INOCULUMSCHARACTERISTICS

The ascribes of the substrate and inoculums, untreated Pig manure and sewage sludge were showed up in the Table.2, 3 and 4. The tests were refined for 75 days. Degradation of substrate started reliably in the reactors; it took around 5-6 days for beginning of biogas creation.

Table.2 Characteristic of Inoculum – Untreated COW DUNG			
Sl.No.	Pollution indicators	Unit of Measure	Mean Values
1	COD	mg/l	1450
2	BOD	mg/l	678
3	Total Suspended solids	mg/l	950
4	Ph	Unit	6.5 - 9.2
5	Chlorides	mg/l	18 - 35
6	Nitrate	mg/l	8.4

Table.3 Characteristic of Inoculum – Sewage sludge waste			
Sl.No.	Pollution indicators	Unit of Measure	Mean Values
1	COD	mg/l	10251.3
2	BOD	mg/l	4840
3	Total Suspended solids	mg/l	5802
4	Ph	Unit	8.54
5	Chlorides	mg/l	635
6	Nitrogen	mg/l	667
7	Phosphorus	mg/l	145.5

Table.4 Characteristic of Inoculum – Untreated Pig Manure			
Sl.No.	Pollution indicators	Unit of	Mean
		Measure	Values
1	COD	mg/l	610
2	BOD	mg/l	418
3	Total Suspended solids	mg/l	5500
4	Ph	Unit	7.1
5	Chlorides	mg/l	20
6	Nitrate	mg/l	7.5

Table.5 Characteristic of Inoculum – Untreated Sheep Manure			
SI.No.	Pollution indicators	Unit of	Mean
		Measure	Values
1	COD	mg/l	1550
2	BOD	mg/l	439
3	Total Suspended solids	mg/l	650
4	Ph	Unit	8.1
5	Chlorides	mg/l	25
6	Nitrate	mg/l	7.3

B. Performance Study of inoculums

To examine the impact of inoculums fixation on the presentation of the anaerobic absorption measure OSW as substrate with beginning untreated CD,SM,PM & SS squander inoculum slime convergences of 0%, 10%, 20%, 30% (Rc, R1, R2, R3) of the heaviness of substrate.. The TS content was introduced in term of dry issue and the combined biogas kept up at room and surrounding temperature along. The examination was done in tripling. The information got from the investigation at that point is found the middle value of and the aggregate volume of biogas creation was seen during 21 days. [11] The assimilation was portrayed without variance of biogas creation toward the start. Corruption of substrate began very quickly and continued without issues in all absorptions and biogas creation is fundamentally expanded because of outstanding development of microorganisms and to their higher transformation to the difference in the centralization of inoculum. Figure 5,6,7,8 demonstrates the total biogas creation for optimum reactors (Rc, R1, R2 & R3). The biogas creation was low to start with which was because of the log stage. Following 13 days perception, biogas creation for all examples will in general increment and this is because of dramatic development of microorganisms fixed period of microbial development. The everyday biogas yield, biogas delivered per gram natural solids (unstable solids) for various centralizations of inoculum throughout a multi-day assimilation time at room temperature (32°C) is appeared.. The paces of biogas creation contrasted apparently as per the TS fixation. Moreover, as appeared in Figure 5, 6, 7, 8, the greatest total biogas creation acquired for Rc was 169 ml/gVS in 21st day. Toward the finish of the 21 days all out aggregate biogas for R1, R2, R3 was gotten as 219 ml/gVS, 230 ml/ gVS, 243 ml/gVS individually for OSW and SM &CD as inoculums in equal proportions. The lower biogas yield demonstrated that there was a restraint of methanogenic microscopic organisms. It tends to be seen from Figure 1 & 2, that the greater part of substrate debasement happens up to a time of 16-17 days proposing that the digesters should ideally be run at an assimilation time near 16-17 days for deal energy yield.

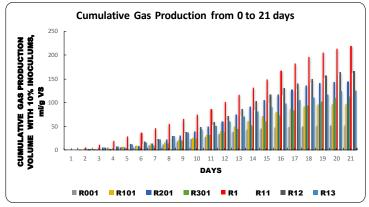
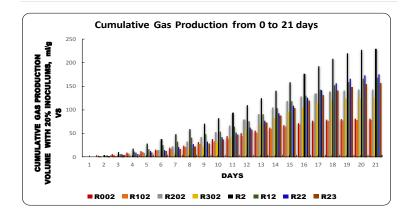
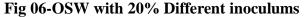


Fig 05-OSW with 10% Different inoculums





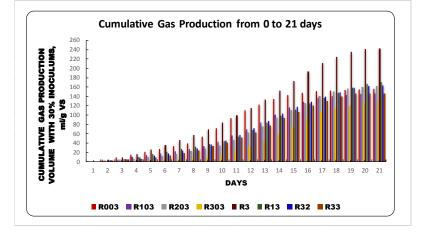
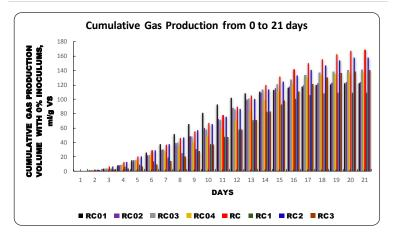
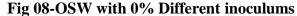


Fig 07-OSW with 30% Different inoculums





The profile of p^{H} over the length of the absorption time frame at inoculums fixation 30% (R3) under room temperatures is appeared in Figure 09,10,11,12. The outcomes demonstrated that the p^{H} esteems appeared to change with activity time in a similar path in all examples; as observed, the p^{H} began from a similar starting pH (6.5 – 7.8), and in the all examples it was dropped from 7.8 to 7.2. Dropped from the outset incompletely because of the heterogeneity particles, resulting hydrolysis measure happened in the reactors and the unpredictable unsaturated fats (VFA) gathering, particularly during the initial three days. In any case, all the p^{H} expanded following 7 days tasks, and stretched around 6.5 to 7.3, and afterward step by step expanded; at long last, it arrived at a level about 7.3. The pH shifted somewhere in the range of 6.5 and 7.4 which almost lie in the good pH

scope of 6.6 to 7.8 for methanogenic microscopic organisms.

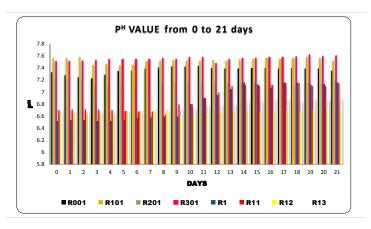


Fig 09-P^H value for 10% inoculum

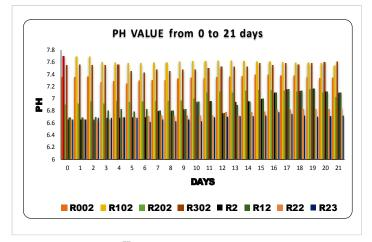


Fig 10-P^H value for 20% inoculum

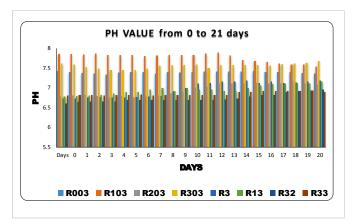


Fig 11-P^H value for 30% inoculum

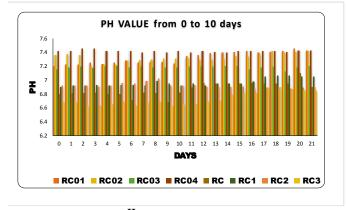
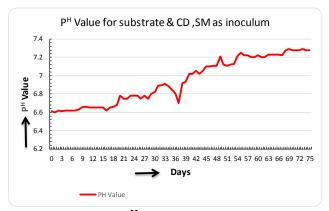
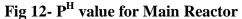


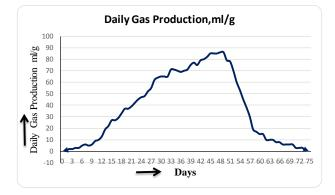
Fig 12-P^H value for 0% inoculum

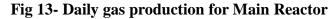
A figure 5,6,7,8 shows the total biogas readings for reactors (Rc, R1, R2, R3). The reactors Rc, R1, R2, R3, R4 were worked with inoculums convergence of 0%, 10%, 20%, 30% of the heaviness of substrate. The impact of various convergences of inoculums blending proportion on methane creation is appeared in Figures 6 and 7. The outcomes show that, the greatest aggregate creation of methane as appeared in Figure 7 was at blending proportion of reactor R3 (30% CD & SM/OSW), the collective biogas creation is 243 ml/gVS, while for other people (Rc, R1 and R2) the creations are 169,219,230 ml/gVS separately. Nonetheless, Figure 08 show the greatest every day methane creation was seen at (12, 13, 14, 16) days for (Rc, R1, R2, R3) reactors, where the creations are (16, 18, 19 and 21 ml/gVS) separately. The explanation behind picking this proportion is to adjust between the nourishments to microscopic organisms. In the event that food less or more the requirements sum, the creation might be diminishing. On the off chance that the slop/microscopic organisms proportion (i.e., microorganisms/food proportion) is not exactly the best proportion establishing, this may case fermentation proportion which repress the action of microbes. Be that as it may, if the case is converse this make substrate inadequate to improve microorganisms action and hence lessen methane creation. The pH was continually checked and variety in pH was seen in all the three cases with R1 indicating more articulated impact. The pH was adjusted to 6.9-7.2 in all the reactors by adding 4M-NaHCO3 arrangement at times. The adjustment in pH at Reactors was appeared in Figure 07.

By comparing all those aspects in using different inoculums the best gas production and volume reduction is CD and SM as 30 % replacement in OSW gives better result in Bench scale reactors. So in large scale main reactor, I adopt the above same inoculum with OSW. In an anaerobic framework, the acetogenic microorganisms convert natural issue to natural acids, potentially diminishing the pH in figure 12, lessening the methane creation rate and the general anaerobic assimilation measure except if the acids were immediately devoured by the methanogens. p^{H} in the scope of 6.8 to 7.4 should be kept up in the anaerobic assimilation measure, which is the ideal reach for methanogens development. A reduction in pH was seen during the initial not many long periods of assimilation because of the high unstable unsaturated fats development; consequently the pH was acclimated to 7 utilizing 4M-NaOH solution. The biogas creation happens at pH (6.9-7.4) with most extreme estimation of (1295 ml/gVS) as appeared in Figures 13 &14. The methane substance of the biogas produced from the reactors was in the scope of 57–63% during the initial 2–4 days of the absorption and stayed in the scope of 62–69% for the excess time frame. The biogas acquired [12] .The biogas creation was slowly diminished after 60 days because of absence of measure of substrate.









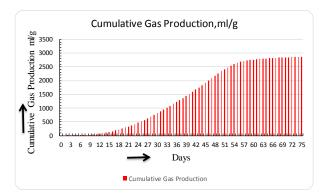


Fig 14- Cumulative gas production for Main Reactor

C. Comparative process efficiency

The rundown of execution of bench scale reactors referring to the characteristics of starting and prepared substrate, it was seen from Figure 15, that the methane substance of the biogas made from the reactors was in the extent of 49–60% in control reactor and that forR1, R2, R3 are 58-63%, 63-77%, 65-78% separately. From the results, it was seen that most limit methane substance of the biogas created was occurred for reactor R3. The extension in CH4 obsession may have been achieved by the development of trimmings containing a great deal of adequately biodegradable substances [13]. The speeds of biogas creation differed basically according to inoculum center and the normal stacking. It will in general be seen; that the fundamental piece of substrate debasement occurs up to a period of estimated 75 days. The methane yield % was more in the Untreated cow and sheep excrement Waste slop inoculum reactors when appeared differently in relation to sewage

overflow inoculum reactor, that a typical biogas creation obtained during anaerobic ingestion; contains methane (55-76%), carbon dioxide (32-47%), some inactive gases (N2, H2, CO, and O2) and Sulfur blends. The CH4 structure (65%) recovered in this experiment.

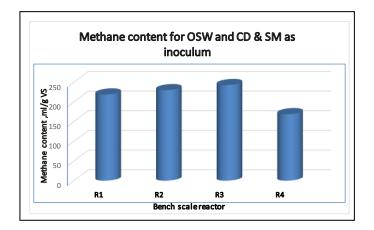


Figure 15-Percentage methane content in percentage (R_C, R1 to R3)

Maximum permissible OLR attained at methanogenesis is around higher in effluent from hydrogen genic operations than the single methanogenesis process, and hydrogen genic operations are more suited to combine methanogenic processes than solubilizing operations. This is because the retention period of hydrogen genic operations is substantially shorter than that of solubilizing operations, while achieving almost the same levels of overall removal efficiency.[14]

IV.CONCLUSIONS

In the current energy lifestyle, Organic Municipal Solid Waste (OMSW) winds up being boundless wellspring of energy as biogas. Anaerobic ingestion of OMSW with Untreated pig fertilizer Waste garbage inoculum reactors extended the absolute biogas yield when diverged from sewage waste ooze inoculum reactor. Resulting to considering the various limits of all the unmistakable inoculum obsession substrates of city solid waste it was seen that the methane age was generally insignificant in Rc. Study uncovered that the gas age clearly depends upon the inoculum center and starting characteristics of the substrates. The results show that the pig compost waste slime is the best inoculums wellspring of methane age due to its biodegradation limit. Biogas creation from city solid wastes could be redesigned by embracing biotechnological applications. Additionally, further assessment could be passed on by various pre-drugs of above substrates to increment most limit methane gas creation. Around the completion of the 75days handling about 2859 ml/g VS biogas was made. Unusual solid degradation on bench scale reactors was 39.50%, 43.75%, 48.51% and 54.55% were gotten during the stacking in reactor R1, R2, R3 & RC independently.

REFERENCES:

- [1] A. Tahri, A. Loumani, A. A. Larbi, M. Djaafri, K. Kaidi, and H. Moungar, "COMPARISON OF THE METHANE YIELD BETWEEN DIFFERENT TYPES OF ORGANIC WASTE IN THE REGION OF ADRAR, THROUGH ANAEROBIC DIGESTION," *Bull., Series B*, vol. 84, no. 2, p. 2022.
- [2] B. P. Gandhi *et al.*, "Kinetic investigations into the effect of inoculum to substrate ratio on batch anaerobic digestion of simulated food waste," *Renew Energy*, vol. 195, pp. 311–321, Aug. 2022, doi: 10.1016/j.renene.2022.05.134.

- [3] A. Calbry-Muzyka, H. Madi, F. Rüsch-Pfund, M. Gandiglio, and S. Biollaz, "Biogas composition from agricultural sources and organic fraction of municipal solid waste," *Renew Energy*, vol. 181, pp. 1000–1007, Jan. 2022, doi: 10.1016/j.renene.2021.09.100.
- [4] I. Rocamora, S. T. Wagland, R. Villa, E. W. Simpson, O. Fernández, and Y. Bajón-Fernández, "Use of Inoculum, Water and Percolate as Strategy to Avoid Inhibition on Dry-Batch Anaerobic Digestion of Organic Fraction of Municipal Solid Waste," *Waste Biomass Valorization*, vol. 13, no. 1, pp. 227–239, Jan. 2022, doi: 10.1007/s12649-021-01503-0.
- [5] M. F. M. A. Zamri *et al.*, "A comprehensive review on anaerobic digestion of organic fraction of municipal solid waste," *Renewable and Sustainable Energy Reviews*, vol. 137. Elsevier Ltd, Mar. 01, 2021. doi: 10.1016/j.rser.2020.110637.
- [6] R. M. Romero, E. I. Valenzuela, F. J. Cervantes, R. B. Garcia-Reyes, D. Serrano, and L. H. Alvarez, "Improved methane production from anaerobic digestion of liquid and raw fractions of swine manure effluent using activated carbon," *Journal of Water Process Engineering*, vol. 38, Dec. 2020, doi: 10.1016/j.jwpe.2020.101576.
- [7] J. Mohamed, A. Ali, S. Mohan, T. Velayutham, and S. Sankaran, "Comparative Study of Biogas Production from Municipal Solid Waste using Different Innoculum Concentration on Batch Anaerobic Digestion." [Online]. Available: www.ajouronline.com
- [8] J. Mohamed, A. Ali, S. Mohan, T. Velayutham, and S. Sankaran, "INFLUENCE OF INOCULUM ACTIVITY ON THE BIO-METHANIZATION OF A MUNICIPAL SOLID WASTE UNDER DIFFERENT INOCULUM RATIOS," *European International Journal of Science and Technology*, vol. 5, no. 7, 2016, [Online]. Available: www.eijst.org.uk
- [9] B. Sajeena Beevi, G. Madhu, and D. K. Sahoo, "Performance and kinetic study of semi-dry thermophilic anaerobic digestion of organic fraction of municipal solid waste," *Waste Management*, vol. 36, pp. 93–97, Feb. 2015, doi: 10.1016/j.wasman.2014.09.024.
- [10] F. Abouelenien, Y. Namba, M. R. Kosseva, N. Nishio, and Y. Nakashimada, "Enhancement of methane production from co-digestion of chicken manure with agricultural wastes," *Bioresour Technol*, vol. 159, pp. 80–87, 2014, doi: 10.1016/j.biortech.2014.02.050.
- [11] R. M. Romero, E. I. Valenzuela, F. J. Cervantes, R. B. Garcia-Reyes, D. Serrano, and L. H. Alvarez, "Improved methane production from anaerobic digestion of liquid and raw fractions of swine manure effluent using activated carbon," *Journal of Water Process Engineering*, vol. 38, Dec. 2020, doi: 10.1016/j.jwpe.2020.101576.
- [12] M. S. Rao and S. P. Singh, "Bioenergy conversion studies of organic fraction of MSW: Kinetic studies and gas yield-organic loading relationships for process optimisation," *Bioresour Technol*, vol. 95, no. 2, pp. 173–185, Nov. 2004, doi: 10.1016/j.biortech.2004.02.013.
- [13] A. Calbry-Muzyka, H. Madi, F. Rüsch-Pfund, M. Gandiglio, and S. Biollaz, "Biogas composition from agricultural sources and organic fraction of municipal solid waste," *Renew Energy*, vol. 181, pp. 1000–1007, Jan. 2022, doi: 10.1016/j.renene.2021.09.100.
- [14] Y. Ueno, M. Tatara, H. Fukui, T. Makiuchi, M. Goto, and K. Sode, "Production of hydrogen and methane from organic solid wastes by phase-separation of anaerobic process," *Bioresour Technol*, vol. 98, no. 9, pp. 1861–1865, Jul. 2007, doi: 10.1016/j.biortech.2006.06.017.