

## BIG MART SALES PREDICTION USING SUPERVISED LEARNING ALGORITHMS Dr J Anitha<sup>1</sup>, Konda Suma<sup>2</sup>

 <sup>1</sup> Professor, Department of CSE, Malla Reddy Engineering College, Hyderabad, Telangana, India , anithanv28@gmail.com
<sup>2</sup>PG Student, Department of CSE, Malla Reddy Engineering College, Hyderabad, Telangana, India ,Sumanethi1995@gmail.com doi: 10.48047/ecb/2023.12.si4.1250

## Abstract:

Machine Learning is a set of algorithms that permits software utility programs to emerge as being more unique in forecasting quit effects with out being explicitly programmed. The fundamental premise of system getting to know is to construct designs in addition to making use of algorithms that could obtain enter facts and make use of analytical analysis to anticipate an final results whilst upgrading outputs as brand-new information will become to be had. These variations can be used in diverse areas in addition to knowledgeable to fit the expectancy of monitoring to ensure that correct moves may be required to achieve the organization's target. In this paper, the situation of Huge Mart, a one-stop-purchasing facility, has been reviewed to expect the sales of different types of objects and also for understand the outcomes of various factors on the products' income. Taking numerous components of a dataset collected for Big Mart, as well as the technique accompanied for constructing a predictive version, consequences with excessive tiers of precision are created, as well as these observations may be used to take picks to enhance income.

### INTRODUCTION

With the short development of world shopping department shops and store chains and additionally the increase in the sort of electronic charge clients, the opposition amongst the rival companies is turning into extra intense day by day. Each organization is attempting to attract in even more consumers using individualized and also short-time offers which makes the prediction of the quantity of income of each object an essential ownership in the making of plans in addition to stock control of every business enterprise, shipping service, and so forth. Because of the affordable availability of computing in addition to storage, it has ended up being feasible to utilize sophisticated equipment coming across formulation for this goal. In this paper, we are offering projection for the income records of large marts in a ramification of huge mart shops throughout special locations that's based at the historical information of sales quantity. According to the traits of the records, we will make use of the approach of multiple directly regression assessment and random wooded area to forecast the sales quantity.

#### **Existing System:**

Artificial intelligence execution is a totally complex element in phrases

#### Section A -Research paper

of data analytics. Working at the statistics which handles prediction and also making the code to predict the future of originates from the client is difficult component. With the speedy development of international department shops and shop chains as well as the increase in the number of digital payment customers, the competitors among the rival businesses is becoming lots extra tremendous every day. Each organization is trying to draw even more purchasers utilising tailor-made and short-time gives which makes the prediction of future quantity of income of every product a vital property within the coaching and additionally delivers management of every corporation, transport answer, and so on. As a result of the cheaper agenda of pc as well as garage, it has end up feasible to use state-of-the-art machine gaining knowledge of formulation for this objective.

#### **Proposed System:**

To research what responsibility unique residential houses of an object play and also simply how they affect their income through recognizing large Mart income." In order to useful resources Big Mart accomplish this purpose, a predictive version can be developed to find out for each save, the important factors which can increase their income and also what modifications may be made to the object save's features. The statistics or researchers at Big Mart have gathered statistics for 1559 2013 sales merchandise throughout 10 stores in specific towns. Also, positive attributes

of every object and also saved were detailed. The purpose is to expand the wait for versions and additionally discover the sales of every product at a certain time. Using this version, Huge Mart will try and recognize the residential houses of objects and shops which play a critical role in improving income.

#### MODULES

#### **Dataset and its Preprocessing**

Large Mart's facts scientists accrued income statistics in their 10 shops placed at numerous regions

with each keep having 1559 diverse objects based on 2013 facts series. Utilizing all the

monitoring it's far presumed what function particular residential residences of a factor play and also precisely how they have an effect on their income.

Preprocessing of this dataset includes doing analysis on the independent variables like checking for null worth in every column after which changing or filling them with supported ideal information sorts, to make sure that assessment as well as layout becoming is not prevented from its approach to precision. Shown above are among the representations received by means of utilising Pandas gear which outlines variable rely for mathematical columns in addition to modal values for specific Maximum and columns. minimum worths in numerical columns, further to their percentile worths for common, performs an crucial remember choosing which price to be picked at precedence for in addition day trip tasks and analysis. Data kinds of distinct columns

#### Section A -Research paper

are made use of even greater in tag managing and one-hot inscribing scheme during model structure

## **Anticipating Modeling:**

In order to find out a decent model to count on income we executed an extensive seek various gadget of mastering models to be had in R, specifically of these effortlessly reachable through the caret wrapper. In the long term, nonetheless, versions from the water package deal produced the nice effects for the venture. Specifically, deep studying semantic networks h2o.Deeplearning and additionally gradient boosting regression bushes h2o.Gbm executed especially well. An ensemble of different such designs, built in h2oEnsemble.R creates the premise of our access. Right here, we made use of handiest the 12 important forecasters to save you overfitting. To consist of some functions we'd have ignored with this as a tiny sub collection substitute of supplemented predictors we the ensemble with a deep learning neural internet utilizing 23 forecasters.

# The following algorithms are made use of:

- 1. Straight Regression Version
- 2. Ridge Regression Model
- 3. Decision Tree Design
- 4. Random Woodland Design

#### **Prediction effects**

The largest area did now not create the highest income. The vicinity that produced the finest

income changed into the OUT027 vicinity, which changed into in flip a Grocery save Type3, having its size

taped as tool in our dataset. It may be claimed that this outlet's performance became a long way better than some other electrical outlet location with any kind of length furnished in the taken into consideration dataset.

- The common of the target variable Item\_Outlet\_Sales become calculated to be 3364.Ninety five for OUT027 location. The place with second highest possible mean rating (OUT035) hada regular price of 2109.25.

- Adjusted R-squared and additionally R-squared values are better for Straight regression layout than standard. For that cause, the utilized version fits a lot better in addition to presentations accuracy.

#### **SYSTEM LAYOUT:**

The System Style Paper describes the gadget necessities, operating ecosystem, device and subsystem layout, documents as well as database design, enter layouts, output formats, humangadget interfaces, specified fashion, refining reasoning, and additionally outside interfaces.

This region defines the device in narrative kind utilizing non-technical terms. It ought to provide a excessivedegree machine structure illustration revealing a subsystem outbreak of the system, if appropriate. The pinnaclesubsystem stage device style or representations must, if relevant. monitor person interfaces to exterior structures. Supply a pinnacle-level context diagram for the device in addition to subsystems, if suitable. Refer to the necessities trace capability matrix (RTM) in the Useful Needs Paper (FRD), to determine the allotment of the practical demands proper into this design record.

This location describes any restraints within the device style (referral any sort of compromise analyses performed such, as resource use versus performance, or conflicts with other systems) and also includes any presumptions made by way of the task crew in developing the system format.

The organization code and identify of the key factors of contact (in addition to alternates if suitable) for the info gadget advancement attempt. These elements of contact ought to encompass the Project Manager, System Supporter, Organization, Customer Quality Assurance (QA) Manager, Safety And Manager, Security and also Arrangement Supervisor, as right. SYSTEM ARCHITECTURE

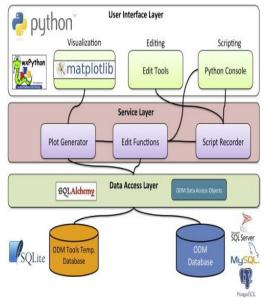
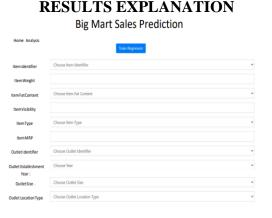


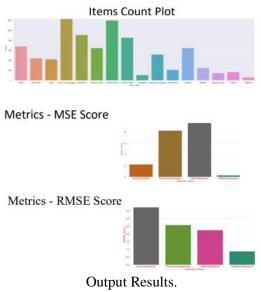
Fig.1. System Architecture



Choose Outlet Typ

Section A -Research paper

Extreme Gradient Boosting" is same but much more effective to the gradient boosting system. It has both a linear model solver and a tree algorithm. Which permits "xgboost" in any event multiple times quicker than current slope boosting executions. It underpins various target capacities, including relapse, order and rating. As "xgboost" is extremely high in prescient force however generally delayed with organization, it is appropriate for some rivalries.



#### CONCLUSION

The ML components that execute the pleasant become XGBoost with RMSE = 1041 which got me inside the first 25%.

The following motion will simply be finding out Hyperparameter Adjusting and additionally Ensembling. Thus, we endorse a software application tool for forecasting future income volume based totally upon the ancient sales statistics. Using this tool, the precision of forecast for numerous direct regressions in addition to random woodlands may be determined.

## FUTURE ENHANCEMENT

Two of the 3 sorts were collected inside the Gaspé Peninsula "all from a similar area, in addition to selected that day and also approximated within the period inbetween through a similar individual with a comparable mechanical meeting.

#### REFERANCES

[1] . Rani Shobha, N. Kavyashree, S. Harshitha and R, "Object Detection in Natural Scene Images Using Thresholding Techniques", Proceedings of the International Conference on Intelligent Computing and Control Systems ICICCS 2020 Iciccs, pp. 509-515, 2020.

[2] V. Suma and Shavige Malleshwara Hills, "Data Mining based Prediction of Demand in Indian Market for Refurbished Electronics", Journal of Soft Computing Paradigm (JSCP), vol. 2, no. 02, pp. 101-110, 2020.

[3] Wang Haoxiang, "Sustainable development and management in consumer electronics using soft computation." in Journal Soft of Computing Paradigm (JSCP), vol. 1, no. 01, pp. 56, 2019.

[4] Giuseppe Nunnari and Valeria Nunnari, "Forecasting Monthly Sales Retail Time Series: A Case Study", Proc. of IEEE Conf. on Business Informatics (CBI), July 2017.

[5] E. Cambria, N. Howard, Y. Xia, and T. S. Chua, "Computational Intelligence for Big Social Data Analysis", IEEE Computational Intelligence Magazine, 11(3), 8-9, 2016.

[6] Yanming Yang "Prediction and Analysis of Aero-Material Consumption Based on Multivariate Linear Regression Model", 2018 the 3rd IEEE International Conference on Cloud Computing and Big Data Analysis

[7] E. Cambria, B. Schuller, Y. Xia, and B. White, "New avenues in knowledge bases for natural language processing", Knowledge-Based Systems, 108(C), 1-4, 2016.

[8] G. Mishne and N. S. Glance, "Predicting movie sales from blogger sentiment," in AAAI 2006 Spring Symposium on Computational Approaches to Analyzing Weblogs, 2006.

[9] L. Barbosa, and J. Feng, "Robust sentiment detection on twitter from biased and noisy data.", in Proceedings of the International Conference on Computational Linguistics (COLING-2010). 2010.

[10] H. M. Al-Hamadi "Long-Term Electric Power Load Forecasting Using Fuzzy Linear Regression Technique" ,IEEE Mar.2011.

[11] M. Bautin, L. Vijayarenu, and S. Skiena. "International sentiment analysis for news and blogs.", in Proceedings of the International AAAI Conference on Weblogs and Social Media (ICWSM-2008). 2008.

#### Section A -Research paper

[12] I. Becker and V. Aharonson. "Last but definitely not least: on the role of the last sentence in automatic polarityclassification.", in Proceedings of the ACL 2010 Conference Short Papers. 2010.