

SMOKING BEHAVIOR, KNOWLEDGE, ATTITUDE, AND PRACTICE AMONG PATIENTS ATTENDING PRIMARY HEALTHCARE CLINICS IN MAKKAH, SAUDI ARABIA

Mahfooz Naser Sroor Alshareef^{1*}, Hanan Montaha Hassan Almoashi², Khadija Hassan Alasmari², Abrar Mansi Almalki³, Hamsah Ali Zaher ALAmri⁴, Hanan Abdullah Bin Siddiq⁵, Abdullah Saeed aalehyani⁶, Alhan Ali Hashim Barubeyq⁷, Mohammed hussain zanati⁸, Mazen Hamdan Al-Talhi⁹, Enshrah. M. A. Altkrowny¹⁰, Faisal Raad Alsharif¹¹, Tareq Nasser Sroor Alshareef ¹², Faisal Abdulalaah Mohammed Hanif¹³, Nada Adnan Nassir Alreheily¹⁴, Wassim Abdulrahman Alfattni¹⁵, Ahmed Ali Alghamdi¹⁶

ABSTRACT:

Introduction: Tobacco smoking is one of the largest and highly preventable public health threats worldwide. In the United Arab Emirates, around 15.7% adult males and 2.4% adult females are current tobacco smokers. Primary healthcare clinics (PHCs) have an important role in battling the smoking epidemic by raising awareness among patients attending them daily. The aim of our study was to assess the knowledge, attitude, and practice regarding smoking among patients attending PHCs.

Methods: A cross-sectional descriptive study was conducted on patients attending primary healthcare clinics in Makkah. Data was collected using a pretested self-administered questionnaire developed by the researchers and was adopted from the Global Adult Tobacco Survey.

Results: Among a total of 500 patients, around 66.4% were never smokers, 23.6% were current smokers, and 10.0% were ex-smokers. The age of first time smoking among current smokers was the highest between 18 and 19 years, with friends being the source of first attempt of smoking (53.4%). Around 53.4% of the current smokers had poor knowledge, while most of never and ex-smokers had a good knowledge level (47.9%, 70.0%), respectively (*P* value for both <0.05). Majority (71.2%) of current smokers had negative attitude toward anti-smoking statements, while never and ex-smokers had a positive attitude (54.5% and 58.0%), respectively (*P* value <0.05).

Conclusion: The majority of never and ex-smokers had good knowledge level and positive attitude toward anti-smoking statements; however, poor knowledge level and negative attitude was found more among current smokers.

Keywords: Attitude, knowledge, practice, primary healthcare, smoking

^{1*}Affiliation- resident doctor-central blood bank-Directorate of Health Affairs in Makkah, Saudi Arabia.

^{2,3}Pharmacy technician, Bahra Health Center, Saudi Arabia.

⁴Nursing specialist, Gran Health Centre, Saudi Arabia.

⁵Nursing specialist, Management of infectious diseases in the health cluster, Saudi Arabia.

- ⁶Public health specialist, epidemiologist, Infection control department in the health cluster, Saudi Arabia.
- ⁷Nursing Technician Health Affairs in Makkah Al-Mukarramah, Saudi Arabia.

⁸Nursing technician, Infectious disease management, Saudi Arabia.

⁹Nursing technician, Health Affairs, Saudi Arabia.

¹⁰Health and hospital administration specialist, Health Affairs in Makkah, Saudi Arabia.

¹¹Technical, Reports Center 937, Saudi Arabia.

¹²Management Of Health Services, King Abdulaziz Hospital - Makkah, Saudi Arabia.

¹³Affiliation- Health center manager technician-Abo erwah PHC- Makkah Health Cluster, Saudi Arabia.

¹⁴Social specialist, health affairs in Makkah, Saudi Arabia.

¹⁵Specialist nurse, Hera general hospital, Public health/preventive medicine, Saudi Arabia.

¹⁶Affiliation- resident doctor- Abo Aroua PHC- Makkah Health Cluster, Saudi Arabia.

¹⁷Epidemiologist, Infection control department, Saudi Arabia.

*Corresponding Author: Mahfooz Naser Sroor Alshareef

*Affiliation- resident doctor-central blood bank-Directorate of Health Affairs in Makkah, Saudi Arabia.

DOI: 10.53555/ecb/2022.11.02.049

Introduction:

Tobacco smoking is one of the largest and highly preventable public health threats worldwide. It is considered as a modifiable risk factor for several respiratory, cardiovascular, and neoplastic diseases ((Jha et al., 2013). As per the WHO, smoking kills more than 8 million people each year. More than 7 million of those deaths are the result of direct tobacco use, while around 1.2 million deaths are the result of exposure to second-hand smoking (Who., 2019).

In the Kingdom of Saudi Arabia (KSA), 12.2% of the adult population were current smokers and the majority of those smokers (74.1%) smoked 15 cigarettes daily, as of 2013. Earlier surveys had estimated smoking prevalence to be about 12%, suggesting that the prevalence of current smoking had not significantly changed for some time. In 2018, the Saudi Food and Drug Authority conducted a survey to update tobacco use information. They found that 21.4% of the adult population smoked, in comparison to 12.2% in 2013, indicating an increase in prevalence between 2013 and 2018. This indeed remains a major concern because, globally, about 1.2 million deaths occur due to non-smokers' exposure to secondhand smoke. As such, if the prevalence of current smoking in the KSA has increased from 12.2% in 2013 to 21.4% in 2018, the implication is that the number of non-smokers likely to be exposed to second-hand smoke has also increased significantly (Qattan et al., 2021).

Being aware of patients' knowledge, attitude, and practice toward smoking is crucial to establish good prevention and control measures in order to decrease the prevalence of smoking among the population. Primary healthcare department has an enormous potential to play a key role in battling the smoking epidemic, as large numbers of patients attend the outpatient clinics daily. The role of a family physician who is aware of his/her patients' level of knowledge, attitude, and using them in good rapport establishment cannot be dismissed. This is the first step to detect smokers among the population and then to tailor the awareness at individual level.

To our knowledge, a study assessing the knowledge, attitude, and practice among general population attending primary healthcare clinics (PHCs) has not been published before in the Makkah; we therefore decided to conduct this study, aiming to assess the knowledge, attitude, and practice regarding smoking behavior among patients attending PHCs at Makkah, Saudi Arabia.

Subjects and Methods

Target population and sample size

The total number of adult patients (18 years and above) attending PHCs in Makkah, Saudi Arabia during the year 2020 was 690,375 patients. A representative sample with a 95% confidence level and 5% margin of error was calculated via an online sample size calculator (Creative Research Systems survey software). The final sample size was 500 patients.

Inclusion and exclusion criteria

All adult patients (18 and above) attending PHCs were included regardless of their gender, nationality, occupational, or educational level. Patients lacking basic Arabic/English

understanding to fill in the questionnaire by themselves were excluded from the study.

Methods

A cross-sectional descriptive study conducted on patients attending PHCs in Makkah, Saudi Arabia. Data was collected using a self-administered questionnaire developed by the researchers using the Global Adult Tobacco Survey (GATS) (WHO., 2010).

The questionnaire was evaluated through a pilot study conducted on the same study population prior to the actual data collection to ensure easy understanding and better quality of the questionnaire. PHCs were divided into categories based on their location to cover all of them. Six clinics were selected randomly from each category. Recruitment of patients was based on their availability in the clinic and their agreement to participate in the study. Patients were informed about the aim of the study, and then asked for their consent and signature to fill in the questionnaire anonymously. Both, the questionnaire and the consent form were available in English and Arabic. The total 500 completed surveys were achieved in the duration from January to May. The data was then analyzed using IBM SPSS software, version 24. Chi-square test was used for further evaluation with significance level of P < 0.05.

Data Collection Instrument

The questionnaire included the following five sections: sociodemographic data, smoking status, knowledge level, attitude level, and practice. In knowledge level section, the participants were asked questions about the effects of smoking and second-hand smoking and were asked to respond with yes, no, or I don't know. A scoring system similar to one used in a previous study was applied in our study to assess the responses to knowledge questions, with scores of <50%, 50–

74%, and \geq 75% indicating poor, fair, and good knowledge level, respectively (Chavan et al., 2015).

In attitude level section, the participants were given some statements that involve smoking or anti-smoking acts and were asked to respond with agree, disagree, or I don't know. The same previously mentioned scoring system was used again to assess the responses to attitude questions, with scores of <50%, 50-74%, and $\ge 75\%$ indicating negative, neutral, and positive attitude level, respectively.

In the practice section, the questions were tailored according to the smoking status of the participant. Some of the questions were designed in a multiple response scheme to help better address the general practice of the participant toward smoking.

Never smokers' and ex-smokers' questions included reasons of not smoking/reasons to quit smoking, allowing smoking in their houses and advising people around them to quit smoking.

Smokers were asked questions related to the smoking tool, frequency, age, and source of first attempt, planning of quitting, the benefit of smoking, and they were asked about whether they declare their smoking status to their health provider or not. Furthermore, they were asked if they have got an advice to quit smoking from healthcare providers. The last question was related to the smoker's perspective regarding the best method to help them quit smoking.

Ethics statement

Ethical approval was obtained. Signed informed consent was obtained from all participants prior to filling the questionnaire.

Results

A total of 500 patients with almost equal male to female ratio (237:263) participated in our study. Approximately 66.4% of the participants were never smokers (n = 332), 23.6% were current smokers (n = 118), and 10.0% were ex-smokers (n = 50). The majority of smokers (43.9%, n = 104) and ex-smokers (17.3%, n = 41) were males (P value = 0.000), with male to female ratio of 104:14 in smokers and 41:9 in ex-smokers.

Smoking was found to be more prevalent among non-UAE nationals with a percentage of 31.9% compared to 18.7% among UAE nationals. An association was shown between increased level of education and a decline in number of current smokers, decreasing from 22.2% with primary school degree up to 8.0% with Master/ Doctorate degree (P value = 0.004). An association was also shown between increased level of education and quitting smoking. Out of the ex-smokers, 5.6%, 8.5%, 10.9%, and 16.0% were with primary school, Bachelor school, high and Master/Doctorate degree, respectively (P value = 0.004).

Knowledge level

Participants were divided into three groups according to their smoking status, and then the previously mentioned scoring system was applied to each group. Figure 1 shows the distribution of participants' level of knowledge among the three groups (P value = 0.000).

The responses regarding the relationship between smoking and cardiovascular/bronchopulmonary effects were generally good (90.8% and 93.6% answered yes, respectively). On the other hand, poor response was noted when asking about the relationship between smoking and sexual effects (impotence, infertility) with around 40.4% answered that they don't know and 8.8% denied the relationship. This could be an area of improvement while raising awareness rather than stressing on certain complications of smoking and not looking at the big picture.

Attitude level

Participants were divided into three groups according to their smoking status, and then the previously mentioned scoring system was applied to each group. Figure 2 shows the distribution of participants' attitude level among the three groups (P value = 0.000).

Practice

As practice questions were tailored according to the smoking status of the patients, their responses will be discussed accordingly.

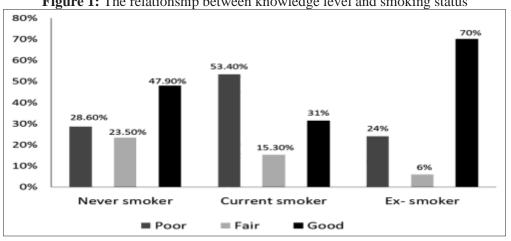
sociodemographic characteristics	Category	N and %
Age	18-25	125 (25.0%)
	26-33	158 (31.6%)
	34-41	101 (20.2%)
	42-49	56 (11.2%)

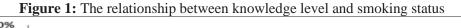
 Table 1: sociodemographic characteristics:

Smoking Behavior, Knowledge, Attitude, And Practice Among Patients Attending Primary Healthcare Clinics In Makkah, Saudi Arabia

Section A-Research paper

Marital Status	Single	173 (34.6%)
	Married	299 (59.8%)
	Divorced	18 (3.6%)
	Widowed	10 (2.0%)
Education	Primary School	18 (3.6%)
	High School	141 (28.2%)
	Diploma	67 (13.4%)
	Bachelor	221 (44.2%)
	Master/Doctorate	50 (10.0%)
Occupation	Student	73 (14.6%)
	Governmental Sector	184 (36.8%)
	Private Sector	116 (23.2%)
	Self-employed	25 (5.0%)
	Retired	25 (5.0%)
	Unemployed	55 (11.0%)
	Others	22 (4.4%)





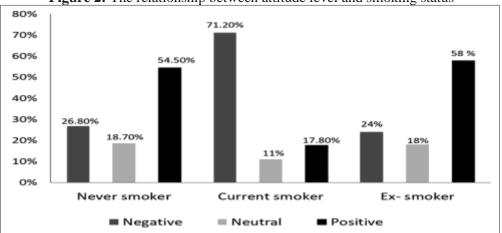


Figure 2: The relationship between attitude level and smoking status

Never smokers and Ex-smokers

The first question for never smokers was about reasons not to smoke and they were given the right to choose more than one reason from the options given. Health-related reason ranked the top 87.9%, followed by disliking the smell at around 50.6%, and the third reason was self-discipline at around 29.2%. Saving money, being unfashionable and others were chosen less frequently compared to the first three reasons mentioned.

On the other hand, the first question for ex-smokers was about reasons to guit and it was also a multiple response question. Health-related

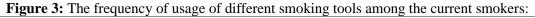
Section A-Research paper

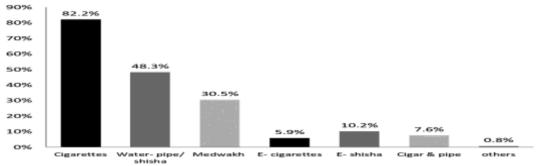
reason/problems ranked the top 72.0%, followed by personal reasons at around 42.0%, and the third reason was family or partner advice at around 34.0%.

In summary, it was clear that health-related issue was the main concern behind avoiding smoking or quitting it. Moreover, in the second question, for both never smokers and ex-smokers they were asked about whether they allow the visitors to smoke inside their houses or not. Around 82.7% (n = 316) answered that they don't allow the visitors to smoke inside their houses. In addition to that,

the third question for both categories was about if they advise smokers around them to stop smoking, the majority responded by yes (82.0%, n = 313). Current smokers

They were asked about the smoking tool (s) they use through a multiple response question. Cigarettes were at the top of the list with approximately 82.2%, followed by water pipe/shisha and Medwakh in the second and third place (48.3%, 30.5%), respectively. The electronic cigarette was at the bottom of the list at around 5.9% as shown in Figure 3 below.





When asked about the age of first time smoking, only 17.0% started after 20 years of age as shown in Figure 4.

Upon questioning the current smokers about the source of their first attempt of smoking, friends were the source in almost 53.4% of the cases. Followed by self and parents/family (31.4%, 13.6%), respectively.

They were also asked if they are planning to quit smoking in the upcoming 6 months. Almost half of the current smokers (n = 59) replied with yes. Furthermore, they were asked if they have ever tried to quit smoking in the past 12 months, and around 52.5% (n = 62) of them answered with no. Of those who tried quitting before, 46.4% (n = 55) quit smoking only for days. Further details are shown in the Table 2 below:

In a question regarding what they believe are the benefits of smoking (they were allowed to choose more than one choice), relieving stress was the major benefit 64.4%. Next reason was "smoking

helps to increase concentration" 28.8%, followed by "protecting against some diseases" in the third place at around 3.4%. Nevertheless, almost 25.4% (n = 30) of the current smokers believed that smoking has no benefit.

Only 49.2% (n = 58) of the current smokers have always declared that they are smokers to health care providers. And around 61.0% (n = 72) of total current smokers have received an advice to quit smoking from their healthcare provider.

The responses to the question about the best method according to the current smokers to help them in quitting smoking were as follows: 43.2% think it is counseling by a doctor at smoking cessation clinic. While 37.3% think it is the availability of nicotine replacement therapy and finally only 16.1% believe that awareness campaigns and lectures could help them in quitting smoking.

Table 2: The participating current smokers who tried to quit and for how long they were able to.				
Duration	Total number	Percentage %		
<24 h	7	12.5%		
Days	26	46.4%		
Weeks	11	19.6%		
Months	7	12.5%		
Years	3	5.5%		
Don't know	2	3.6%		
Total	56	100%		

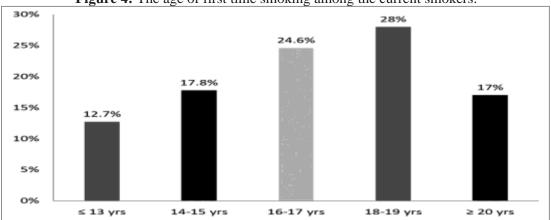


Figure 4: The age of first time smoking among the current smokers:

Discussion

Due to the escalating level of tobacco smoking among the population worldwide, the topic itself has gained popularity among many researchers; therefore, many studies have been conducted in this field.

In our study, the percentage of female smokers was 5.3% which is comparatively low to the percentage of male smokers (43.9%) and this was the case with the study conducted at Najran University, Saudi Arabi as it showed a lower percentage of female smokers in their study (0.5%) (AlQahtani et al., 2017). This kind of result was anticipated prior to the study as smoking habit among females in Gulf area is prohibited by religious and cultural beliefs, so two possibilities were considered; either the female is not smoking or not reporting her smoking status because of those beliefs. However, the increase in female smoking rate (from 2.4% in WHO report on the global tobacco epidemic to 5.3% in our study) is alarming and represents an area where awareness could be harnessed.

In Najran University's study, the prevalence of shisha smoking among smokers was 28.3%, in comparison to 48.3% in our study, which is double their percentage. However, in another study conducted in Uganda the percentage of smokers that smoke shisha was 36.4% (Aanyu et al., 2019). In summary, the three studies revealed that a quite big number of smokers' smoke shisha, which can be attributed to cultural preferences or the public presumption that it is less harmful and less addictive (Arshad et al., 2019).

Our study showed that around 47.5% of current smokers did actually try to quit smoking; in contrast to Najran study which stated that almost 72.1% of the smokers tried quitting smoking. This clarifies that a good number of smokers are willing to quit smoking; however, more motivation and effort will be needed from their side in addition to support of both healthcare facilities and the surrounding people. In comparing the knowledge level between smokers and never-smokers; Dammam study did not yield any statistically significant difference between the two categories. While on the other hand, our study showed a statistically significant difference between them (Mandil et al., 1999).

In our study, the age of first time smoking was the highest between 18 and 19 years old, which was almost similar to a study conducted in Bahrain (Hamadeh et al., 2019); in which the age of starting cigarette and waterpipe tobacco shisha was 16.2 ± 4.0 and 19.3 ± 6.7 years, respectively. On the other hand, a study conducted on newly diagnosed tuberculosis patients, Malaysia, showed a much younger age group regarding starting smoking (14–15 years) (Awaisu et al., 2010).

Almost 53% of the participants in our study indicated that their friends were the source of their first attempt of smoking, which is also the case in the study conducted in Myanmar among high school students (Myint et al., 2019). Based on the previous data, more attention and efforts are required in dealing with the high prevalence tobacco use among the youth population since this age group are more influenced by their peers, therefore, awareness campaigns must be more targeted to this age category, for example, schools and universities.

People should be aware of the dangerous side effects of second-hand smoking as well and know about the effects on the never-smokers health. Health promotion is not only for the smokers, it should target the never smokers as well. The study "Tobacco smoking in Mongolia: findings of a national knowledge, attitudes and practices study" in 2014 showed that approximately 15.5% of participants did not object people smoking in their house, which was almost the same in our study (17.2%) (Demaio et al., 2014). In conclusion, our study demonstrates that knowledge affects attitude and practice as the majority of never and ex-smokers had good knowledge level and positive attitude toward anti-smoking statements, while poor knowledge level and negative attitude were found more among current smokers.

Recommendations

As the knowledge level was poor among smokers, more awareness against smoking is needed while targeting this group using their preferred methods to help them quit smoking.

- 1. As most smokers choose counseling by a physician in a smoking cessation clinic as their preferred method to help them quit, the clinics should be more available and accessible to all people in the community.
- 2. Since most smokers started at a relatively young age and been influenced by their peers, awareness against smoking should be started as early as school years.

Reference:

- 1. Aanyu C, Kadobera D, Apolot RR, Kisakye AN, Nsubuga P, Bazeyo W, *et al.* Prevalence, knowledge and practices of shisha smoking among youth in Kampala City, Uganda. Pan Afr Med J 2019;32:61.
- 2. AlQahtani MJ. Knowledge, attitude and practice of tobacco smoking among health colleges' students at Najran University, Saudi Arabia: A cross-sectional descriptive study. J Health Spec 2017;5:35-41.
- Arshad A, Matharoo J, Arshad E, Sadhra SS, Wangford RN, Jawad M. Knowledge, attitudes, and perceptions towards waterpipe tobacco smoking amongst college or university students: A systematic review. BMC Public Health 2019;19:439.
- 4. Awaisu A, Mohamed MHN, Aziz NA, Sulaiman SAS, Noordin NM, Muttalif AR, *et al.* Tobacco use prevalence, knowledge, and attitudes among newly diagnosed tuberculosis patients in Penang State and Wilayah Persekutuan Kuala Lumpur, Malaysia. Tob Induc Dis 2010;8:3.
- 5. Chavan GM, Waghachavare VB, Gore AD, Chavan VM, Dhobale RV, Dhumale GB. Knowledge about diabetes and relationship between compliance to the management among the diabetic patients from Rural Area of Sangli District, Maharashtra, India. J Family Med Prim Care 2015;4:439-43.
- 6. Demaio RA, Nehme J, Otgontuya D, Meyrowitsch WD, Enkhtuya P. Tobacco

smoking in Mongolia: Findings of a national knowledge, attitudes and practices study. BMC Public Health 2014;14:213.

- 7. Hamadeh RR, Ahmed J, Al Kawari M, Bucheeri S. Smoking behavior of males attending the quit tobacco clinics in Bahrain and their knowledge on tobacco smoking health hazards. BMC Public Health. 2018;18:199.
- Jha P, Ramasundarahettige C, Landsman V, Rostron B, Thun M, Anderson RN, *et al.* 21st-century hazards of smoking and benefits of cessation in the United States. N Engl J Med 2013;368:341-50.
- Mandil AM, Bahnassy AA, Aboul-Azm SM, Bashawri LA. Knowledge, attitude and smoking patterns among nursing and laboratory technology students, Dammam, Saudi Arabia. J Family Community Med. 1999;6:51-8.
- 10. Myint MNHA, Yamamoto E, Ko MH, Khaing M, Reyer JA, Hamajima N. Knowledge, attitude, and usage pattern of tobacco among high school students in Nay Pyi Taw, Myanmar. Nagoya J Med Sci 2019;8:65-79.
- Qattan, A. M., Boachie, M. K., Immurana, M., & Al-Hanawi, M. K. (2021). Socioeconomic determinants of smoking in the Kingdom of Saudi Arabia. *International Journal of Environmental Research and Public Health*, 18(11), 5665.
- WHO.int [Internet]. Global Adult Tobacco Survey (GATS), Core Questionnaire with optional questions; version 2.0; Available from: https://www.who.int/tobacco/ surveillance/ en_tfi_gats_ corequestionnaire withoptionalquestions_v2_ FINAL_ 03Nov2010.pdf. [Uploaded 2012 November].
- WHO.int [Internet]. Tobacco- Fact sheets, World Health Organization; Available from: https://www.who.int/ news-room/fact-sheets/detail/tobacco. [Updated 2019 July 26].