ISSN 2063-5346



EVALUATING THE INCIDENCE OF PRE-DIABETES IN PCOS WOMEN WITH DEPRESSIVE SYMPTOMS: A CROSS SECTIONAL STUDY

Gopikanath.S¹, Farheena Thasneem¹, Haripriya.B¹, Janavi.M¹, Dr. K. Karthickeyan^{*}

Article History: Received: 01.02.2023	Revised: 07.03.2023	Accepted: 10.04.2023

Abstract

INTRODUCTION: Polycystic ovary syndrome is one of the most common endocrine disorders in women of reproductive age (15-49) which affects the QOL and can worsen with the presence of anxiety and depression particularly due to obesity or sudden weight loss, excessive body hairs(hirsutism), fertility issues, and changes in the physical appearances. Longer exposure of depression leads to the onset of type 2 diabetes mellitus while a considerable period of exposure of depression in women with PCOS leads to the onset of prediabetes due to the bidirectional association between depression and diabetes.

OBJECTIVES: The research aims to determine the potential incidence of Pre diabetes associated with depression in PCOS women of age 18-30. To provide appropriate lifestyle modification through counselling to manage the condition for patient who have high stress and depressive score. To improve quality of life of PCOS women.

METHOD: The study includes 37 patients aged 18-30 years, who are already diagnosed with PCOD and have depressive symptoms, which is assessed using a standard scale called Beck's depression scale which evaluates mild mood disturbance, borderline clinical depression and moderate, severe, extreme depression. Their stress levels are also assessed using perceived stress scale. All 37 patients are then monitored for their fasting blood sugar, Hba1c, OGTT (Oral Glucose Tolerance Test) to evaluate the occurrence of prediabetes and then compare it with the level of depression of the patient.

RESULT: A total of 37 patients were included in the study. The majority of the patient were between the age group 18- 30; about 40.5% have reported severe depression and more than 50% of the patients had hormonal imbalances, which contributed as major risk factors of PCO. More than 54.5% patient had risk factors of pre-diabetes. Beck's Depression Scale revealed that all the patients had risk factors of Depression.

CONCLUSION: Based on the findings of our research, we concluded that there is a strong connection between the rise in HbA1C level and depression, suggesting a possible link between rising depressive symptoms and prediabetes in PCOS patients. Diabetes mellitus and depression incidence would be significantly reduced by reducing the risk factors of PCOS patients, such as weight gain, acne, hirsutism, and scalp hair loss with the presence of depressed symptoms. The quality of life for patients with PCOS would be significantly improved by an early identification of diabetes mellitus and depression. Studies are also needed to determine the incidence of PCOS risk factors in a wider population.

KEYWORDS: Bi-directional, Poly Cystic Ovarian Syndrome-PCOS, Depression, Diabetes Mellitus, Beck's depression scale, Perceived stress scale, Pre-diabetes

Department of Pharmacy Practice, School of Pharmaceutical Sciences, Vels Institute of Science, Technology and Advanced Studies (VISTAS), Chennai, Tamil Nadu, India.

¹Pharm D, Department of Pharmacy Practice, Vels Institute of Science and Technology, Pallavaram, Chennai, Tamil Nadu, India

*Professor, Head of the Department of Pharmacy Practice, Vels Institute of Science and Technology, Pallavaram, Chennai, Tamil Nadu, India.

Corresponding Author: Dr. K. Karthickeyan (Professor and HOD)

E-Mail: hodppractice@velsuniv.ac.in

DOI:10.31838/ecb/2023.12.s1-B.463

INTRODUCTION

Polycystic ovary syndrome is one of the most common endocrine disorders in women of reproductive age $(15-49)^{42}$ which affects the QOL and can worsen with the presence of anxiety and depression. This can be either due to the features of PCOS or due to the diagnosis of a chronic disease $\frac{48,51}{2}$. Psychosocial consequences arise in patients with PCOS, as shown by various investigators^{49,50} particularly due to obesity or sudden weight loss, excessive body hairs(hirsutism), fertility issues, and changes the in physical appearances $\frac{44,49}{2}$. There is a bidirectional association between depression and diabetes which independent of is sociodemographic, diet, and lifestyle factor 1,2,13. Depression leads to double the risk of diabetes $\frac{3.8,17,52}{2}$. At least half of the people diagnosed with PCOS will develop diabetes or prediabetes (glucose intolerance) by the age of 40^{45} and it also has also been defined as a nonmodifiable risk factor for type 2 diabetes by the American Diabetes Association⁴⁶.Longer exposure of depression leads to the onset of type 2 diabetes mellitus while a considerable period of exposure of depression in women with PCOS leads to the onset of prediabetes^{3,8,9,10,11}. Stress is also a major PCOS factor linking women with depressive symptoms to prediabetes which will eventually lead to diabetes mellitus⁴⁹.Prediabetes is a state of elevated plasma glucose in which the threshold for diabetes has not yet been reached and can predispose to the development of type 2 diabetes mellitus and cardiovascular diseases .The bidirectional association between depression and diabetes $\frac{1,2,13}{1}$ is evaluated in PCOS women who are prone to experiencing depressive symptoms are taken to assess the incidence of prediabetes to improve the QOL of such women.

METHODOLOGY

STUDY DESIGN

The purpose of this study is to evaluate the incidence of pre-diabetes in PCOS women with depressive symptoms. The methodology used in this study is a quantitative methodology. The quantitative data obtained provide the information whether the PCOS women's have depression.

Based on these data this study also aims to evaluate the incidence rate of pre diabetes associated with depression in PCOS women of age 18-30.

In this study, a survey research design was utilised. A quantitative research method was used in conducting this study in which questionnaires related to the title was used to achieve the quantitative method. There are two different questionnaires used to obtain data which are Beck Depression Inventory and Perceived Stress Scale. The survey is designed to know the score of depression in PCOS women.

SAMPLE SIZE

The population of this study are patient from ESI Hospital, Ayanavaram, Chennai. The total population of patients is 40 and the sample size of this study will be 37 patients with the confidence interval of 95% and the margin error of 5%. Patients who are diagnosed PCOS with depressive symptoms are taken as sample in this study.

STUDY DURATION

The study was completed in 6 months from the year 2022-2023.

STUDY SITE

The study was conducted in ESI Hospital, Ayanavaram, Chennai. In the department of Obstetrics and Gynaecology.

STUDY INSTRUMENTS

The instrument of this study used is Beck's Depression Inventory Scale and Perceived Stress Scale to find out the scoring for depression and stress. The Beck's Depression Inventory is a self-reporting questionnaire which is used to evaluate the severity of depression in population. It was developed by Beck et al. in (1961). This BDI-Beck's Depression Inventory is a selfscoring questionnaire which has 21 questions with 4 types of different answers provided in it which evaluates different degree of their stage. The Perceived Stress Scale is a widely used instrument which is developed by Cohen et al. in (1983) for the assessment of stress. There are totally 10 questions in this scale to ask about the feeling and thought patient is going through over the last month. Both the questionnaire will take about 15-30 minutes to complete. Also, patient profile form where all the details of the patient was collected (Name, age, sex, height, weight, BMI, chief complaints, physical appearance changes, social history, past medical and medication history, lab values such as fasting blood sugar, Hba1c, OGTT will be noted)was used. Counselling aids are also provided to the patient who are evaluated with moderate to severe depression.

COMPLETE STUDY PROCEDURE

In this research, a set of questionnaires will be distributed to the sample. First consent form was given to each sample patient to get permission whether they are willing to participate in this study and are interviewed for inclusion criteria. The patient is instructed and explained about the clear purpose of the study, the importance of completing the questionnaire's and also the confidentiality of their responses whereby the data would only be utilised for the purpose of the study. If the concerned patient is okay with proceeding in the study, then the further process is be done. After the patient completed the questionnaire, the research collects the questionnaire and analyse the data collected. Then the patient's disease history and other data required is noted in the study instrument i.e, patient performa which includes BMI, completed medical history, social history,

history of present illness, lab investigations and diagnosis. The patients are given a selfscale scoring depression (Beck's depression inventory) and a stress scale to diagnose the level of depressive symptoms and stress levels. If the scoring is moderate to severe or above then counselling assistance is given to the patient. Also, in this study we are evaluating the incidence of pre diabetes for which the blood sugar levels are evaluated by investigating fasting blood sugar, HBA1C, OGTT values are taken for the patient.

INCLUSION CRITERIA

The sample patient under the inclusion criteria are those patients who are diagnosed with PCOS between the age group of 18-30 years who are experiencing depressive symptoms. Patients with comorbidities of (Obese, Hypercholesterolemia, Anaemia) are also included.

EXCLUSION CRITERIA

And the exclusion criteria include patients who has a history of Psychiatric disorder or Diabetes Mellitus, either as a familial history or a personal history to rule out the possibility of developing depression or prediabetes from other causes than the underlying disease condition i.e. PCOS, patients who are asthmatic or have any allergies as its drugs of therapy may affect the insulin levels and patients who has epilepsy and thyroid disorders.

DATA ANALYSIS

The obtained data is represented as bar graphs and pictorial graphical presentations.

STATISTICAL ANALYSIS

The data is collected and entered in Microsoft Excel (2021). And the data is analysed using Statistical Package for The Social Sciences (SPSS) in the version 29.0. The categorical data is represented in frequencies and percentage.

RESULTS

Socio-demographic details:

Table 1:

S. No	Variable		Frequency	Percentage	
		18-21	14	37.9%	
		22.26	12	22.4	
		22-26	12	32.4	
1	Mean	27-30	11	29.7	
2	A	0	14	37.8	
2	Acne	1	23	62.2	
2	Fastility	0	17	45.9	
3	3 Fertility	1	19	51.4	
4	A	0	14	37.8	
4	4 Anaemia	1	23	62.2	
		BCD	5	13.5	
		ED	1	2.7	
5	Depression	MD	11	29.7	
	Level	MMD	5	13.5	
		SD	15	40.5	

6	Hair Loss			
		0	15	40.5
		1	22	59.5
_		0	16	43.2
7	Facial Hairs	1	21	56.8
		0	15	40.5
8	8 Weight	1	22	59.5
		18.5-24.9	15	40.5
0		25.0-29.9	16	43.2
9	BMI	Above 30.0	6	16.2
10	BMI	BMI		4.0975
11	HBA1C	HBA1C		0.49280
12	BECK'S	BECK'S		8.779
13	STRESS	STRESS		4.995
14	OGTT		168.73	14.358
F 1 1 - 0	•			

Table 2

	HbA1C			
WEIGHT	Normal	Pre- Diabetic	Diabetic	P
Normal Weight	9(60.0%)	6(40.0%)	0(0.0%)	0.12
Weight Gain	4(18.2%)	12(54.5%)	6(27.3%)	0.12

Where, 0 = Normal weight, 1 = Weight gain

Table 2 depicts about the relation between Weight and HbA1C

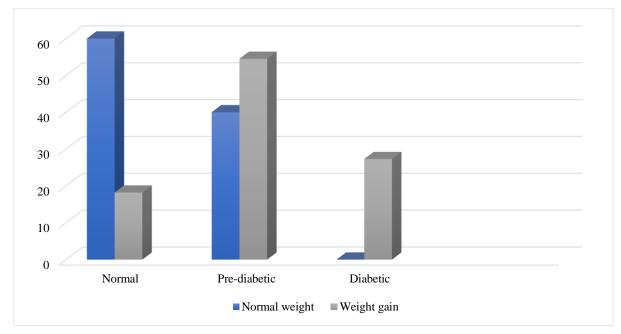


Figure 1: Relation between Weight and HbA1C

The above-mentioned graph explains about Relation between Weight and HbA1C

Table 3: Relation between Beck's I	Depression Scale and HbA1C
------------------------------------	----------------------------

Beck's Depression Scale	HbA1C				
	Normal	Pre- Diabetic	Diabetic	Р	
11-16	3(60%)	2(40%)	0(0%)		
17-20	5(100%)	0(0%)	0(0%)		
21-30	4(36.4%)	6(54.5%)	1(9.1%)	<0.005*	
31-40	1(6.7%)	10(66.7%)	4(26.7%)	-	
Over 40	0(0%)	0(0%)	1(100%)		

Table 3 explain the relation between Beck's Depression Scale and HbA1C

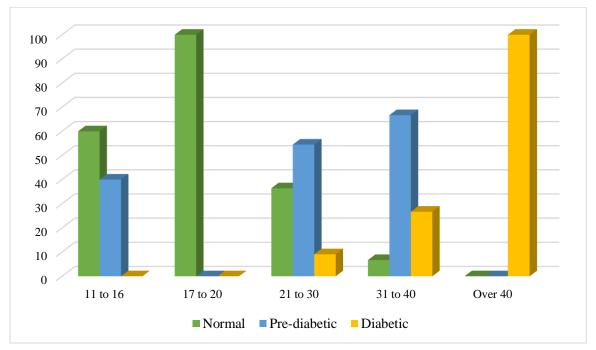


Figure:2 Relation between Beck's Depression Scale and HbA1C

The above-mentioned figure describes the relation between Beck's Depression Scale and HbA1C

Table 4: Correlation between Body Mass Index and Beck's Depression Scale.

Beck's Depression Scale						
Body Mass Index	11-16	17-20	21-30	31-40	Over 40	Р
18.5-24.9	4 (26.7%)	4 (26.7%)	5 (33.3%)	2 (13.3%)	0 (0.0%)	
25.0-29.9	1(6.3%)	1(6.3%)	4(25%)	10(62.5%)	0(0%)	<0.01*
>30.0	0(0%)	0(0%)	2(33.3%)	3(50%)	1(16.7%)	010-

Table 4 depicts correlation between Body Mass Index and Beck's Depression Scale.

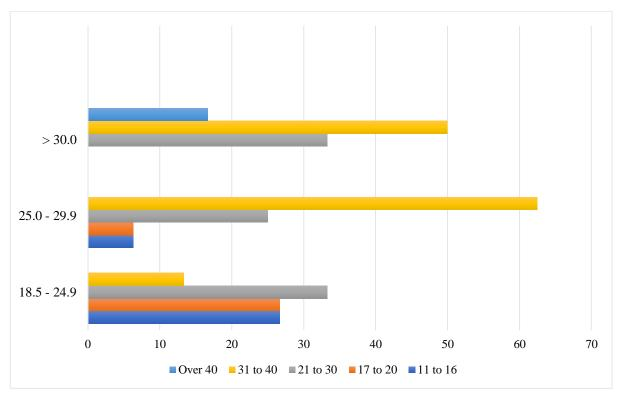


Figure 3:Correlation between body mass index and beck's depression scale.

The above metioned graph describes about correlation between Body Mass Index and Beck's Depression Scale.

DISCUSSION:

The present study aimed to evaluate the occurrence of pre-diabetes among women with polycystic ovary syndrome (PCOS) who exhibit symptoms of depression. The current study employed a quantitative methodological approach. Using the quantitative data collected, it was determined if depressive symptoms are prevalent in PCOS women.

This study aims to evaluate the incidence of pre-diabetes in correlation with depression among women diagnosed with PCOS, aged 18 to 30, utilising the available data.

The employed methodology in this current study was a survey. The present investigation utilised a quantitative research approach, with the objective of employing quantitative methods via the administration of questionnaires that were relevant to the study's topic. The Perceived Stress Scale and the Beck Depression Inventory were employed as distinct questionnaires for data collection purposes. The objective of the survey is to ascertain the frequency of depression among women with Polycystic Ovary Syndrome (PCOS).

The study's population comprised patients from ESI Hospital located in Ayanavaram, Chennai. The study involved a sample size of 37 patients selected from a total population of 40. The confidence interval for this study is set at 95%, with a margin error of 5%. This study has selected a sample of patients who have been diagnosed with PCOS and exhibit symptoms of depression.

The Beck Depression Inventory Scale and Perceived Stress Scale were used in the study as evaluation measures for assessing participants' levels of stress and depression.

The Beck's Depression Inventory, a selfreport questionnaire, was employed to assess the degree of depression severity within the general populace. The year of 1961 saw the inception of the creation of the aforementioned by Beck et al. The Beck's Depression Inventory (BDI) is a selfadministered assessment tool comprising of 21 items and 4 response options. The Perceived Stress Scale, developed by Cohen et al. in 1983, is a widely used instrument for assessing stress levels. The scale comprises 10 items that elicit information regarding the cognitive and affective experiences of the patient over the preceding month. The completion time for both questionnaires is estimated to range from 15 to 30 minutes. Furthermore, a patient profile form was employed to document comprehensive patient information, encompassing the patient's identity, age, gender, stature, mass, chief physiological complaints, alterations, societal background, past medical history, and diagnostic findings.

Counselling was provided to the patient to facilitate lifestyle adjustments in response to their presenting issue.

The study participants has received a set of questionnaires as part of the data collection process. Prior to being solicited for participation and undergoing questioning to determine eligibility, each prospective patient sample will be provided with a consent form. The study participant was provided with educational and informative materials regarding the research's specific objectives, the importance of completing the questionnaires, and the confidential nature of their responses. It is emphasised that the data collected was utilised solely for the purposes of the study. Once the patient has expressed comfort with the study, the subsequent course of action will be initiated. Upon completion of the questionnaire by the patient, the research team proceeded to gather and analyse the data.

After that, information such as the patient's body mass index (BMI), complete medical history, social history, present condition's history, test findings, and a diagnosis was entered in the research instrument patient performa. The Beck Depression Inventory,

self-scoring depression scale, is а administered to patients to assess the severity of their depressive symptoms and stress levels. In cases where the scoring exceeds moderate to severe levels, the patient is provided with counselling support. Furthermore, within the scope of this investigation, the incidence of prediabetes is being evaluated, and the patient's blood glucose levels was analysed through the assessment of fasting blood sugar, HBA1C, and OGTT values.

Sherita Hill Golden et al conducted a study on the bidirectional relationship between diabetes and depression. The study revealed that individuals with diabetes have a higher prevalence of clinical depression and elevated depressive symptoms compared to the general population. These associations may be linked to an increased risk of depressive symptoms in individuals with diabetes, an increased risk of type 2 diabetes in individuals with depressive symptoms, or both. Our study has revealed a noteworthy correlation between diabetes and depression.

Chi square test and correlation was used in this to analyse the data. A p value of less than 0.05 was considered to be statistically significant.

The association between HbA1C and becks depression score observed to be statistically significant indicating that there is a positive correlation between the depressive symptoms with diabetes in increasing trend.

CONCLUSION:

Based on the findings of our research, we concluded that there is a strong connection between the rise in HbA1C level and depression, suggesting a possible link between rising depressive symptoms and prediabetes in PCOS patients. Diabetes mellitus and depression incidence would be significantly reduced by reducing the risk factors of PCOS patients, such as weight gain, acne, hirsutism, and scalp hair loss with the presence of depressed symptoms. The quality of life for patients with PCOS would be significantly improved by an early identification of diabetes mellitus and depression. Studies are also needed to determine the incidence of PCOS risk factors in a wider population.

REFERENCE:

- 1. Sherita Hill Golden, M. (2008) Examining bidirectional a association between depressive symptoms diabetes, JAMA. and Available at: https://jamanetwork.com/journals/jam a/fullarticle/182095 (Accessed: 24 May 2023).
- Alzoubi A;Abunaser R;Khassawneh A;Alfaqih M;Khasawneh A;Abdo N; (no date) The bidirectional relationship between diabetes and depression: A literature review, Korean journal of family medicine. Available at: https://pubmed.ncbi.nlm.nih.gov/2978 8701/ (Accessed: 24 May 2023).
- 3. Arroyo, C. et al. (2004) Depressive symptoms and risk of type 2 diabetes in women, American Diabetes Association. Available at: https://diabetesjournals.org/care/articl e/27/1/129/26614/Depressive-Symptoms-and-Risk-of-Type-2-Diabetes-in (Accessed: 24 May 2023).
- 4. Golden, S.H. et al. (2004) Depressive symptoms and the risk of type 2 diabetes: The atherosclerosis risk in communities study, American Diabetes Association. Available at: https://diabetesjournals.org/care/articl e/27/2/429/28289/Depressive-Symptoms-and-the-Risk-of-Type-2 (Accessed: 24 May 2023).
- 5. Kolhe JV;Chhipa AS;Butani S;Chavda V;Patel SS; (no date) PCOS and depression: Common links and potential targets, Reproductive sciences (Thousand Oaks, Calif.). Available at:

https://pubmed.ncbi.nlm.nih.gov/3464 2910/ (Accessed: 24 May 2023).

- 6. Galicia-Garcia U;Benito-Vicente A;Jebari S;Larrea-Sebal A;Siddiqi H;Uribe KB;Ostolaza H;Martín C; (no date) Pathophysiology of type 2 diabetes mellitus, International journal of molecular sciences. Available at: https://pubmed.ncbi.nlm.nih.gov/3287 2570/ (Accessed: 24 May 2023).
- 7. Author links open overlay panelHadighe Jaliseh Ph.D. Kazemi a et al. (2017) Polycystic ovary syndrome is a risk factor for diabetes and prediabetes in middle-aged but not elderly women: А long-term population-based follow-up study, Fertility and Sterility. Available at: https://www.sciencedirect.com/scienc e/article/pii/S0015028217319088 (Accessed: 24 May 2023).
- Hussain, A. et al. (no date) Screening of pre-diabetes in patients presenting with polycystic ovarian syndrome: A tertiary care experience, KHYBER MEDICAL UNIVERSITY JOURNAL. Available at: https://www.kmuj.kmu.edu.pk/article/ view/21988 (Accessed: 24 May 2023).
- Talbot, F. and Nouwen, A. (2000) Review of the relationship between depression and diabetes in adults: Is there a link?, American Diabetes Association. Available at: https://diabetesjournals.org/care/articl e/23/10/1556/19365/A-review-of-the-relationship-between-depression (Accessed: 24 May 2023).
- 10. Anderson, R.J. et al. (2001) Prevalence of comorbid depression in adults with diabetes: A meta-analysis, American Diabetes Association. Available at: https://diabetesjournals.org/care/articl e/24/6/1069/22483/The-Prevalenceof-Comorbid-Depression-in-Adults (Accessed: 24 May 2023).

- 11.Everson-Rose, S.A. et al. (2004) Depressive symptoms, insulin resistance, and risk of diabetes in women at midlife, American Diabetes Association. Available at: https://diabetesjournals.org/care/articl e/27/12/2856/26509/Depressive-Symptoms-Insulin-Resistance-and-Risk-of (Accessed: 24 May 2023).
- 12. Golden, S.H. (1970) A review of the evidence for a neuroendocrine link between stress, depression and diabetes mellitus, Latest TOC RSS. Available at:

https://www.ingentaconnect.com/cont ent/ben/cdr/2007/0000003/0000004 /art00009 (Accessed: 24 May 2023).

- 13. (No date) Academic.oup.com. Available at: https://academic.oup.com/humupd/arti cle/16/4/347/802669?login=false (Accessed: 24 May 2023).
- 14. An Pan, P. (2010) Bidirectional association between depression and 2 diabetes mellitus type in women, Archives of Internal Medicine. Available at۰ https://jamanetwork.com/journals/jam ainternalmedicine/fullarticle/226243 (Accessed: 24 May 2023).
- 15. Author links open overlay panelAnne Engum et al. (2006) The role of depression and anxiety in onset of diabetes in a large population-based study, Journal of Psychosomatic Research. Available at: https://www.sciencedirect.com/scienc e/article/abs/pii/S002239990600331X (Accessed: 24 May 2023).
- 16. (No date) Academic.oup.com. Available at: https://academic.oup.com/ajcn/article/ 82/3/675/4863018 (Accessed: 24 May 2023).
- 17. Bădescu SV;Tătaru C;Kobylinska L;Georgescu EL;Zahiu DM;Zăgrean AM;Zăgrean L; (no date) The association between diabetes mellitus

and depression, Journal of medicine and life. Available at: https://pubmed.ncbi.nlm.nih.gov/2745 3739/ (Accessed: 24 May 2023).

- 18.SK;, M.N. (no date) Depressive symptoms and disorders in type 2 diabetes mellitus, Current opinion in psychiatry. Available at: https://pubmed.ncbi.nlm.nih.gov/3113 5489/ (Accessed: 24 May 2023).
- 19.CE;, R.T. (no date) Epidemiology of depression and diabetes: A systematic review, Journal of affective disorders. Available at: https://pubmed.ncbi.nlm.nih.gov/2306 2861/ (Accessed: 24 May 2023).
- 20. N;, S. (no date) Depression and diabetes, Dialogues in clinical neuroscience. Available at: https://pubmed.ncbi.nlm.nih.gov/2994 6211/ (Accessed: 24 May 2023).\
- 21. Depression [Internet]. U.S. Department of Health and Human Services; [cited 2023 May 24]. Available from: https://www.nimh.nih.gov/health/publ ications/depression
- 22. Diabetes [Internet]. World Health Organization; [cited 2023 May 24]. Available from: https://www.who.int/news-room/factsheets/detail/diabetes
- 23. Saydah SH;Brancati FL;Golden SH;Fradkin J;Harris MI; Depressive symptoms and the risk of type 2 diabetes mellitus in a US sample [Internet]. U.S. National Library of Medicine; [cited 2023 May 24]. Available from: https://pubmed.ncbi.nlm.nih.gov/1278 9653/
- 24. Arroyo C;Hu FB;Ryan LM;Kawachi I;Colditz GA;Speizer FE;Manson J; Depressive symptoms and risk of type 2 diabetes in women [Internet]. U.S. National Library of Medicine; [cited 2023 May 24]. Available from: https://pubmed.ncbi.nlm.nih.gov/1469 3978/

- 25. Tanoey J, Becher H. Diabetes prevalence and risk factors of earlyonset adult diabetes: Results from the Indonesian Family Life Survey [Internet]. U.S. National Library of Medicine; 2021 [cited 2023 May 24]. Available from: https://www.ncbi.nlm.nih.gov/pmc/art icles/PMC8676618/
- 26. Mercedes R. Carnethon P. Longitudinal association between depressive symptoms and incident type 2 diabetes mellitus in older adults [Internet]. JAMA Network; 2007 [cited 2023 May 24]. Available from: https://jamanetwork.com/journals/jam ainternalmedicine/articleabstract/412313
- 27. [Internet]. [cited 2023 May 24]. Available from: https://academic.oup.com/aje/article/1 58/5/416/67773
- 28. Alec Roy M. Norepinephrine and its metabolites in cerebrospinal fluid, plasma, and urine [Internet]. JAMA Network; 1988 [cited 2023 May 24]. Available from: https://jamanetwork.com/journals/jam apsychiatry/article-abstract/494379
- 29. Maes M, Vandewoude M, Schotte C, Martin M. Blockx P. Positive between relationship the catecholaminergic turnover and the DST results in Depression: Psychological medicine [Internet]. Cambridge University Press; 2009 [cited 2023 May 24]. Available from: https://www.cambridge.org/core/journ als/psychologicalmedicine/article/abs/positiverelationship-between-thecatecholaminergic-turnover-and-thedst-results-indepression/310E038BB74208602E6A F1600F197AE4
- 30. R; K-GJ. Depression and immune function: Central Pathways to morbidity and mortality [Internet].

U.S. National Library of Medicine; [cited 2023 May 24]. Available from: https://pubmed.ncbi.nlm.nih.gov/1237 7296/

- 31. Ford DE, Erlinger TP. Depression and C-reactive protein in US adults: data from the Third National Health and Nutrition Examination Survey: Data from the third national health and nutrition examination survey. Arch Intern Med [Internet]. 2004;164(9):1010–4. Available from: http://dx.doi.org/10.1001/archinte.164. 9.1010
- 32. de Jonge P, Roy JF, Saz P, Marcos G, Lobo A, ZARADEMP Investigators. Prevalent and incident depression in community-dwelling elderly persons with diabetes mellitus: results from the ZARADEMP project. Diabetologia [Internet]. 2006;49(11):2627–33. Available from: http://dx.doi.org/10.1007/s00125-006-0442-x
- 33. Maraldi C, Volpato S, Penninx BW, Yaffe K, Simonsick EM, Strotmeyer ES, et al. Diabetes mellitus, glycemic control, and incident depressive symptoms among 70- to 79-year-old persons: the health, aging, and body composition study: The health, aging, and body composition study. Arch Intern Med [Internet]. 2007 [cited 2023 May 24];167(11):1137–44. Available from: https://jamanetwork.com/journals/jam ainternalmedicine/fullarticle/412593
- 34. Lawlor DA, Hart CL, Hole DJ, Gunnell D, Davey Smith G. Body mass index in middle life and future risk of hospital admission for psychoses or depression: findings from the Renfrew/Paisley study. Psychol Med [Internet]. 2007;37(8):1151–61. Available from: http://dx.doi.org/10.1017/S003329170 7000384
- 35. Lawlor DA, Smith GD, Ebrahim S, British Women's Heart and Health

Study. Association of insulin resistance depression: with cross sectional findings from the British Women's Heart and Health Study. BMJ 2003;327(7428):1383-4. [Internet]. Available from: http://dx.doi.org/10.1136/bmj.327.742 8.1383

- 36. Golomb BA, Tenkanen L, Alikoski T, Niskanen T, Manninen V, Huttunen M, et al. Insulin sensitivity markers: predictors of accidents and suicides in Helsinki Heart Study screenees. J Clin Epidemiol. 2002;55(8):767–73.
- 37. Khan ZD, Lutale J, Moledina SM. Prevalence of depression and associated factors among diabetic patients in an outpatient diabetes clinic. Psychiatry J [Internet]. 2019 [cited 2023 May 24];2019:2083196. Available from: https://www.hindawi.com/journals/ps ychiatry/2019/2083196/
- 38. Zhu M, Li Y, Luo B, Cui J, Liu Y, Liu Y. Comorbidity of type 2 diabetes mellitus and depression: Clinical evidence and rationale for the exacerbation of cardiovascular disease. Front Cardiovasc Med [Internet]. 2022;9:861110. Available from: http://dx.doi.org/10.3389/fcvm.2022.8 61110
- 39. Deischinger C, Dervic E, Leutner M, Kosi-Trebotic L, Klimek P, Kautzky A, et al. Diabetes mellitus is associated with a higher risk for major depressive disorder in women than in men. BMJ Open Diabetes Res Care [Internet]. 2020 [cited 2023 May 24];8(1):e001430. Available from: https://drc.bmj.com/content/8/1/e0014 30
- 40. Hunter JC, DeVellis BM, Jordan JM, Sue Kirkman M, Linnan LA, Rini C, et al. The association of depression and diabetes across methods, measures, and study contexts. Clin Diabetes Endocrinol [Internet]. 2018;4:1.

Available from: http://dx.doi.org/10.1186/s40842-017-0052-1

- 41. Coryell W. Hypomania. J Affect Disord [Internet]. 1982 [cited 2023 May 24];4(3):167–71. Available from: https://my.clevelandclinic.org/health/d iseases/21774-hypomania
- 42. Women of reproductive age (15-49 years) population (thousands) [Internet]. Who.int. [cited 2023 May 24]. Available from: https://www.who.int/data/gho/indicato r-metadata-registry/imrdetails/women-of-reproductive-age-(15-49-years)-population-(thousands)
- 43. Endocrineweb.com. [cited 2023 May 24]. Available from: https://www.endocrineweb.com/condit ions/polycystic-ovary-syndromepcos/insulin-resistance-pcos
- 44. Joham AE, Norman RJ, Stener-Victorin E, Legro RS, Franks S, Moran LJ, et al. Polycystic ovary syndrome. Lancet Diabetes Endocrinol [Internet]. 2022;10(9):668–80. Available from: http://dx.doi.org/10.1016/S2213-8587(22)00163-2
- 45. CDC. PCOS (polycystic ovary syndrome) and diabetes [Internet]. Centers for Disease Control and Prevention. 2023 [cited 2023 May 24]. Available from: https://www.cdc.gov/diabetes/basics/p cos.html
- 46. Gambineri A, Patton L, Altieri P, Pagotto U, Pizzi C, Manzoli L, et al. Polycystic ovary syndrome is a risk factor for type 2 diabetes: results from a long-term prospective study. Diabetes [Internet]. 2012 [cited 2023 May 24];61(9):2369–74. Available from: https://diabetesjournals.org/diabetes/ar ticle/61/9/2369/14783/Polycystic-Ovary-Syndrome-Is-a-Risk-Factor-for
- 47.Himelein MJ, Thatcher SS. Depression and body image among women with

polycystic ovary syndrome. J Health Psychol [Internet]. 2006;11(4):613–25. Available from: http://dx.doi.org/10.1177/1359105306 065021

- 48. Zangeneh FZ, Jafarabadi M, Naghizadeh MM. Abedinia N. Haghollahi F. Psychological distress in with polycystic women ovary syndrome from imam khomeini hospital, tehran. J Reprod Infertil. 2012;13(2):111-5.
- 49. McCook JG, Reame NE, Thatcher SS. Health-related quality of life issues in women with polycystic ovary syndrome. J Obstet Gynecol Neonatal Nurs [Internet]. 2005;34(1):12–20. Available from: http://dx.doi.org/10.1177/0884217504 272945
- Trent M, Austin SB, Rich M, Gordon CM. Overweight status of adolescent girls with polycystic ovary syndrome: body mass index as mediator of quality of life. Ambul Pediatr [Internet]. 2005;5(2):107–11. Available from: http://dx.doi.org/10.1367/A04-130R.1
- 51. Teede H, Deeks A, Moran L. Polycystic ovary syndrome: a complex condition with psychological, reproductive and metabolic manifestations that impacts on health across the lifespan. BMC Med [Internet]. 2010;8(1):41. Available from: http://dx.doi.org/10.1186/1741-7015-8-41
- 52. Eaton WW, Armenian H, Gallo J, Pratt L, Ford DE. Depression and risk for onset of type II diabetes. A prospective population-based study. Diabetes Care [Internet]. 1996 [cited 2023 May 24];19(10):1097–102. Available from: https://diabetesjournals.org/care/articl e/19/10/1097/18170/Depression-and-Risk-for-Onset-of-Type-II-Diabetes
- 53. Renn BN, Feliciano L, Segal DL. The bidirectional relationship of depression and diabetes: a systematic review. Clin

Psychol Rev [Internet]. 2011;31(8):1239–46. Available from: https://www.sciencedirect.com/scienc e/article/pii/S027273581100136X

- 54. Zhuang Q-S, Shen L, Ji H-F. Quantitative assessment of the bidirectional relationships between diabetes and depression. Oncotarget 2017;8(14):23389-400. [Internet]. Available from: http://dx.doi.org/10.18632/oncotarget. 15051
- 55. Chen P-C, Chan Y-T, Chen H-F, Ko M-C, Li C-Y. Population-based cohort analyses of the bidirectional relationship between type 2 diabetes depression. Diabetes and Care [Internet]. 2013 [cited 2023 May 24];36(2):376–82. Available from: https://diabetesjournals.org/care/articl e/36/2/376/38198/Population-Based-Cohort-Analyses-of-the
- 56. Golden SH, Lazo M, Carnethon M, Bertoni AG, Schreiner PJ, Diez Roux AV, et al. Examining a bidirectional association between depressive symptoms and diabetes. JAMA [Internet]. 2008 [cited 2023 May 24];299(23):2751–9. Available from: https://jamanetwork.com/journals/jam a/article-abstract/182095
- 57. Joseph JJ, Golden SH. Cortisol dysregulation: the bidirectional link between stress, depression, and type 2 diabetes mellitus. Ann N Y Acad Sci [Internet]. 2017;1391(1):20–34. Available from: http://dx.doi.org/10.1111/nyas.13217
- 58. Pan A, Keum N, Okereke OI, Sun Q, Kivimaki M, Rubin RR, et al. Bidirectional association between depression and metabolic syndrome: a systematic review and meta-analysis of epidemiological studies. Diabetes Care [Internet]. 2012 [cited 2023 May 24];35(5):1171–80. Available from: https://diabetesjournals.org/care/articl

e/35/5/1171/38401/Bidirectional-Association-Between-Depression-and

- 59. Beurel E, Toups M, Nemeroff CB. The bidirectional relationship of depression and inflammation: Double Trouble. Neuron [Internet]. 2020;107(2):234–56. Available from: https://www.sciencedirect.com/scienc e/article/pii/S0896627320304311
- 60. Pan A, Sun Q, Czernichow S, Kivimaki M, Okereke OI, Lucas M, et al. Bidirectional association between depression and obesity in middle-aged

and older women. Int J Obes (Lond) [Internet]. 2012 [cited 2023 May 24];36(4):595–602. Available from: https://www.nature.com/articles/ijo20 11111

 Nouwen A, Adriaanse MC, van Dam K, Iversen MM, Viechtbauer W, Peyrot M, et al. Longitudinal associations between depression and diabetes complications: a systematic review and meta-analysis. Diabet Med [Internet]. 2019;36(12):1562–72. Available from: http://dx.doi.org/10.1111/dme.14054